
# AAU NATIONAL CHAMPIONSHIPS

1973 NATIONAL A.A.U. MEN'S AND WOMEN'S MASTERS LONG COURSE SWIMMING CHAMPIONSHIP



Sanctioned by the \_\_\_\_\_\_\_ AMATEUR ATHLETIC UNION OF THE UNITED STATES, INC.

August 10-11-12, 1973 UNIVERSITY OF ILLINOIS AT CHICAGO CIRCLE Chicago, Illinois

#### MEET SPONSOR

Health and Education Services, Inc. A Division of Flick-Reedy Corporation

## MEET DIRECTOR

Irene Clarke David 1808 Epping Place Schaumburg, Illinois 60172

#### HOSTS FOR THE MEET

Walter G. Versen Director of Athletics University of Illinois at Chicago Circle

Robert Danner Ralph Mackh Swimming Coaches University of Illinois at Chicago Circle

# 1973 NATIONAL AAU MASTERS LONG COURSE SHIMMING CHAMPIONSHIPS

University of Illinois at Chicago Circle

PCMT UN ORM DAC UN PYM BGSC	Time 24:40.500 26:22.220 26:34.006 26:53.539 27:42.946 27:48.416 Disg.	EVENT #2:         1500 METER FREE - MEN           Name (Age)         Club         Time           25-29 Years Old         1         Milliam Babcock,25         CNM         18:28.339           2.         Joseph Sanders,26         CHSC         18:45.862         3.           3.         Elam Hitchner,26         MAC         18:58.213         4.           4.         Milliam Cerny,25         HSC         19:02.501         5.         John Lindley,27         UN         20:00.192           6.         Jay Platt,26         FLAC         20:22.394         3.
PCMT UN ORM DAC UN RYM BGSC	24:40.500 26:22.220 26:34.006 26:53.539 27:42.946 27:48.416	25-29 Years Old           1. Hilliam Babcock,25         CNM 18:28.339           2. Joseph Sanders,26         CHSC 18:45.862           3. Elam Hitchner,26         MAC 18:58.213           4. Hilliam Cerny,25         HSC 19:02.501           5. John Lindley,27         UN 20:00.192           6. Jay Platt,26         FLAC 20:22.394
UN ORM DAC UN RYM BGSC	26:22.220 26:34.006 26:53.539 27:42.946 27:48.416	1. Milliam Babcock,25         CNM         18:28.339           2. Joseph Sanders,26         CHSC         18:45.862           3. Elam Hitchner,26         MAC         18:58.213           4. Milliam Cerny,25         HSC         19:02.501           5. John Lindley,27         UN         20:00.192           6. Jay Platt,26         FLAC         20:22.394
UN ORM DAC UN RYM BGSC	26:22.220 26:34.006 26:53.539 27:42.946 27:48.416	2. Joseph Sanders,26         CHSC 18:45.862           3. Elam Hitchner,26         MAC 18:58.213           4. William Cerny,25         HSC 19:02.501           5. John Lindley,27         UN 20:00.192           6. Jay Platt,26         FLAC 20:22.394
	bisy.	7. Paul Hebert, Jr., 27 BRB 20:27.452
CST		8. Michael Paesler, 27 UCSC 20:30.647
DCMT IIT UCSC ORM	24:05.570* 24:39.353 24:42.567 32:46.770 35:50.535	9.         Robert Larson,27         EGSC         20:32.583           10.         Fred Hoener,25         UAC         21:03.419           11.         Michael Poss,25         AMQC         21:00.000           12.         Michael Hamilton,29         LSC         21:15.451           13.         Larry Chase,25         ZAC         21:18.283           14.         George Perry,26         UCSC         21:31.377           15.         Rob Clauson,25         MESC         22:37.706           16.         Larry Kramer,29         UN         22:39.446           17.         Howard Mainer,29         UCSC         24:09.917
SDC TGMU UN ORM	25:42:851 25:10.517 26:51.271 27:20.697 33:48.445	17. Noward Warner, 25       0050 24:15.674         18. Jonathan Handler, 25       UCSC 24:15.674         19. John Webb, 28       CY 24:29.788         20. Albert Klinski, 28       SHS 37:18.531         30-34 Years Old       SHS 37:18.531
		1. Pennis Brittain,33 MDO 19:33.185*
PHM NESC SY ACC DCMT ACC PYM FLAC	23:29.827* 27:05.967 27:39.962 27:55.939 31:17.692 33:21.461 35:11.044 41:28.938	2. David Flores,30       DRNY       21:00.521         3. Philip Goode,30       CJAC       21:08.455         4. Clark Bergman,33       GPSC       21:12.677         5. David Gifford,32       IIT       21:54.028         6. Dennis Matuch,31       IIT       21:54.700         7. James Harris,III,30       VMM       22:28.514         8. Milliam Coar,33       HIM       23:37.720         9. Joe Biondi,30       SPAC       24:03.057
111	54:00.017	35-39 Years 01d
FLAC FLAC	24:03.327* 24:26.038	1. Jeffrey Zwicker,36         ZAC         21:20.648           2. Larry Good,39         UN         23:04.479           3. William Lauer,38         ORM         23:45.229           4. Phillip Hellmuth,35         ANOC         24:12.479
IIT UN MAC DCMT CST	27:37.316* 28:22.231 28:33.775 29:47.588 30:13.202	5.         Richard Pever,38         BGSC 25:09.470           6.         Francis Dwan,38         PYM 26:59.402           7.         Dale Petranecki,38         DCMT 28:21.865           8.         Phillip Quinlisk,38         SHS 38:52.200           40-44 Years Old         CCC 10:11.0604
SVY RYM SMA DRA DRA PYM	30:10.122 32:14.461 33:41.083 43:44.004 Disg.	1.         Burwell Jones,40         SSC         19:11.969*           2.         Hayne Leengran,42         MSY         21:57.678           3.         Arthur Helch,40         HASC         23:37.108           4.         P. V. Schumacher,43         SDC         24:40.492           5.         Al Zamsky,43         PYM         25:49.564           6.         Selwyn Becker,44         UCSC         32:43.659
Р66 Р66 UM	31:02.838* 32:15.096 38:12.418	45-49 Years Old           1. Charles Stephanos,45         MESC 21:29.250           2. Frank Blair,47         STM1 22:39.023           3. Arthur Koblish,49         UCSC 23:31.753           4. James Courter,47         UCSC 23:58.263
PCI	40:05.200	5.         Hal Onusseit,49         "ESC 24:20.789           6.         Pohert Harrk,46         OPI1 24:46.606           7.         Pick Mesirov,46         U" 25:30.815
		8.         Lou Silverstein,47         YSC         25:31.288           9.         Douglas Strong,48         BGSC         26:07.448           10.         Joseph Podgers,45         CCMT         26:07.034
UCSC	41:33.517	11. Pilliam "arshall,47       OFU       26:38.283         12. Pilliam Simpson,49       TSC       27:27.043         13. Daniel Sullivan,46       PPTY       27:46-405         14. Matson Lavrence,45       PYM       29:34.048         15. Ladislaus Ruzsa,40       PCM       33:28.128
	DCMT IIT UCSC ORM NESC SDC TGMM UN ORM PEIM NESC SC DCMT ACC DCMT ACC PYM FLAC IIT FLAC FLAC IIT UN MAC DCMT CST SVY RYM SMM DRM PEM RYM RYM RYM RYM RYM RYM RYM RYM RYM RY	CST       24:05.570*         DCMT       24:39.353         IIT       24:42.567         UCSC       32:46.770         ORM       35:50.535         NESC       23:49.851         SDC       25:10.517         TGMM       27:20.697         ORM       33:48.445         PHM       23:29.827*         NESC       27:05.967         SY       27:39.962         ACC       27:55.939         PCMT       31:17.692         ACC       33:21.461         PYM       35:11.044         FLAC       24:26.038         IIT       54:06.617         FLAC       24:26.038         IIT       27:37.316*         UN       28:22.231         PMA       28:33.775         DCMT       29:47.588         CST       30:13.202         SVY       30:18.122         RYM       32:14.461         SMA       33:41.023         ORM       43:44.004         PYM       35:41.023         ORM       43:42.004         PYM       35:12.096         UH       36:12.418

EVENT #2: 1500 METER FREE - MEN (Cont.)					EVENT # : 200 METER FREE PELAY - MEN (Cont.)			
		I Years Old				tion B: 35 Years and 01		
-	1. F	Fred Taioli,52	GM	22:32.596	1.	Greater Columbus Swim C		1:57.190*
	2. J	lames Counsilman,52	BGSC	23:07.671	2.	D.C. Masters	TUD	1:59.648
		Iohn Crews,53	OPM	23:13.556	3.	Pyall Masters (A Team)		2:05.496
		lames Edwards,50 /illiam Baugher,52	NESC	23:19.947	4.	Bloomington Gatorade Sw		2:14.370
		lurgen B. Schmidt,50	PYM	25:39.236 25:41.518	5.	St. Louis Metro Masters		2:14.733
		Poy Lagaly,51	UM	26:34.173	6.	Oak Ridge Masters		2:15.196
	8. P	obert Acker,52	MUSY	26:34.406	Sec	tion C: 45 Years and 01	<u>der</u>	
		ax Hasbrouck,52	BLSC	27:19.426	1.	Tosa Swim Club		1:58,758*
		Robert McDermott,50	CST	30:28.052	2.	New England Masters Swi	m C.	2:04.098
		'. P. Worley,51 uis Valle,50	TGMP SHS	31:36.500 38:01.834	3.	Univer. of Chicago Strim	Club	2:06.581
		-	363	30:111-034	4. 5.	IIT Masters Swim Club Mak Ridge Masters		2:10.543 2:22.678
		Years Old			6.	D.C. Masters		2:28.014
		lim Velch,55	HASC	22:14.599*	7.	Pyall Masters		2:56.177
	2. A 3. A	bonald Rankin,57 Shby Harper,56	ISC	24:05.986	FVF	MT #5: 100 METEP FREEST	YLF -	MOMEN
		elson Otis.57	MP4XM UM	24:58.410 25:02.027				
		John McKenzie,56	SFAC	27:48.920	25-	29 Years Old		
		lorman Folker,55	UM	29:03.003	1.	Anne Grams, 26	Abilit	1:06.428*
	60-64	Years Old			2.	Mancy Breen,29	VBC	1:12.552
		loyd Osborne,64	WASC	25:37.318*	3. 4.	Christie Slimak,25 Irene David,29	CNM PYM	1:14.329 1:14.905
		ouis Magy,61	MTSC	26:37.692	5.	Alice Sigler,26	UCSC	1:16.848
		avid McAfee,63	DCMT	29:53.702	6.	Susan Shephard, 29	DCMT	1:17.561
•	4. P	obert Coyle,60	MMTY	32:12.610	7.	Catherine Cooper,28	UM	1:18.217
	5. L	ee Finnegan,60	NCMT	33:17.534	8. 9.	Sandra <sup>M</sup> verson,25 Pat Smith,26	CMM MFLA	1:18.799 1:21.974
	64-69	Years Old				Anita Panbarger,26	UN	1:24.588
	1. н	larry Jaggers,66	MVY	30:29.405*	11.	Margaret Borowski,26	UN	1:32.068
	2. A	Indrew Kallunki,69	HST	31:54.779	12.	Jane St. Clair,27	UCSC	1:32.178
	3. C	lifford Brown,67	UCSC	50:44.241		Carol Vaurinek,27	RYM	1:42.039
	70-79	Years Old				Jane Cooper,26	CJVC	2:14.494
		larence Ross,73	MITY	29:35,100		34 Years Old		
		homas Cureton,72	UN!	34:05.310	1.	Mancy Ridout,31	MAC	1:09.960*
	EVENT	#3: 200 METER FREE REI	AY -	NOMEN	2. 3.	Nancy Kirkendall,30 Janet Smith,34	DCMT CST	1:12.304 1:15.854
		ion A: 25 Years and Olde			4.	Sherry Holf,33	LIM	1:22.400
			51		5.	Cherie Gothe,30	CRY	1:26.742
		.C. Masters		2:11.906*	6.	Carol O'Hara, 32	ACC	1:36.434
		Connecticut Masters Yvall Masters (A Team)		2:23.720 2:25.478	7.	Carol Phudy,30	DBR	1:38.530
		iniv. of Chicago Swim Clu	ip	2:36.317	8.	Ruth Roddin,31 Beth Gabriel,34	DBR RYM	1:40.577
	5. A	lfred Corning Clark Gym		2:41.892		Paulette Hinton,30	STL	1:56.130
		ak Ridge Masters		2:52.590		Sandy Brown, 30	UCSC	Scr.
		yall Masters (P Team)		3:22.381	35-	39 Years Old		
	Secti	on B: 35 Years and 01de	er			Virginia Stephanos,35	MESC	1:14.730
		t. Lauderdale Aquatic C	lub	2:44.007*	2.	Jane Thornburg, 35		1:18,565
		Ryall Masters (A Team)		2:53.786	3.	Margaret Peineman,36	UL,	1:20.839
,	3. 0	lak Ridge Masters,		3:39.430	4.	Colette Pirie,36		1:22.601
	Secti	on C: 45 Years and Old	er		5. 6.	Judy Leppert,36 Jean Garbus,39	RYM LVBP	1:22.747 1:23.897
	1. 0	.C. Masters		3:00.412	6.	Porothy Gates,37	NCT	1:24.849
		ak Ridge Masters		3:25.928	7.	Barbara Poyle,37	LVBP	1:43.071
	EVENT	#4: 200 METER FREE REI	LAY -	IEN	8.	lita Glass, ??	BGSC	1:58.877
		ee York Athletic Club		1:46.855*	40-	<u>45 Years Old</u>		
		Iniv. of Chicago Swim Clu	ut (M)		1.	Betty Brev,41	DCMT	1:16.260
		Connecticut Masters S.C.	01	1:49.112	2.	Cynthia Bruce,43	FLAC	1:21.035
		Wearborn Pecreation Swim Mansfield Athletic Assoc.		1:50.951 1:50.961	3. 4.	Ann Wheeler,40 Elizabeth Middleton,41	MESC- Un	1:24.229
	-	anstreta Achtecte Assoc.	•	1:51.685	4. 5.	Penny Timmerman,40	SY	1:29.912
		niv. of Chicago Swim Clu	ab (B)		6.	Lisa Bogatko,43	SVY	1:33.268
	8. B	yall Masters (A Team)		1:52.315	7.	Judy Chadima,43	CPY	1:39.604
		Nak Ridge Masters (A)		1:53.108	8.	Not Murray,43	FLAC	2:65.440
	10, M	asters of Florida t. Petersburg Pec. Dept.	5.0	1:53.347	9. 10	Judith Cody,40 Gail Poper,44	IIT RIM	3:05.644 Scr.
		.C. Masters		2:01.294	10.	Guil Operstr	an air	
	13. 1	'niv. of Chicag Swim Club		2:01.782				
	14. P	loomington Gatorade Swir		2:04.446				
	15. P	'yall Masters (P Team)		2:05.461				

\*Indicates Few Pecord

1 6M COLU

EVENT #5: 100 METER FREE -	WOMEN (Cont.)	EVENT #6 - 100 METER FREE -	MEN (Cont.)
45-49 Years 01d		30-34 Years Old(Cont.)	
<ol> <li>Patricia Clinton,45</li> <li>Maryann Meekins,47</li> <li>Bobbi Turcotte,46</li> <li>Joyce Krygier,45</li> <li>Roberta Smith,49</li> <li>Johanna Goehring,46</li> <li>Joanita Peed,46</li> <li>Pose A. Conrad,46</li> <li>Gladys Olsen,47</li> </ol>	'CC         1:20.384           FLAC         1:21.695           BUY         1:24.759           MSC         1:38.627           ORM         1 51.025           UM         1:55.801           UM         2:05.929           SHS         2:38.903           SHS         2:23.363           ORM         2:020.202	16. Albert Rhudy,31 17. M. James Myerberg,31 18. Robert Follit,30 19. Daniel Mabee,33 20. Charles Lindsay,34 21. Barry Shay,33 22. Mark Todd,30 23. Randy Mortman,32 35-39 Years Old	EGR         1:05.701           SC         1:05.813           DCMT         1:06.651           SPD         1:09.512           MAA         1:10.655           DCMT         1:2.408           RYM         1:13.833           WRSC         1:59.596
10. Aase Brynestad,45	ORM 2:04.930	1. Jon Henricks, 38	PHISY 1:00.559
50-54 Years Old 1. Jane McCollister,54	MAC 1:31.128	2. Pavid McIntyre,39 3. Gaither Rosser,39	UM 1:00.752 MFLA 1:01.434
<ol> <li>Geri Orosco,50</li> <li>Ana-Mary Hottinger,51</li> <li>Mary Morley,50</li> <li>Jean Pieretti,53</li> <li>55-59 Years Old</li> </ol>	SMM 1:38.058 CST 1:49.262 TGMB 2:50.825 CNM Scr.	<ol> <li>Jeffrey Zwicker,36</li> <li>Col Hendrik Gideonse,39</li> <li>Bill Pobertson,III,37</li> <li>Hendrik D. Gideonse,36</li> <li>Bichard Cheadle,35</li> </ol>	ZAC 1:01.778 UN 1:02.800 GSCY 1:05.114 GCSC 1:06.879 DCMT 1:10.503 STL 1:10.517
1. Joan Osborne, 57	WASC 1:33.796*	9. James Parden,37 10. Howard Amey,37	PYM 1:11.226
<ol> <li>Mancy Clark,59</li> <li>Annetta Pfeiffer,55</li> <li>Louise Jones,56</li> <li>Barbara Lyon,55</li> <li>Lorraing Peterson,55</li> <li>Patricia Mattheison,57</li> </ol>	PCMT         1:34.595           RMSC         1:53.096           UM         1:57.265           ORM         2:07.640           UN         2:12.459           SM1         2:12.886	<ol> <li>Mayland Barber, 38</li> <li>Pichard Dever, 38</li> <li>Jay Herbert Lehr, 36</li> <li>James Kirts, 38</li> <li>Phillip Hellmuth, 35</li> <li>Albert Perez, 39</li> </ol>	CARY 1:13.137 BGSC 1:13.190 GCSC 1:13.728 DSC 1:14.981 AMOC 1:15.007 MRSC 1:31.648
70-79 Years 01d		40-44 Years 01d	
1. Frances B. Watkins,74 EVENT #6: 100 METER FREEST 25-29 Years Old		1. Burgell Jones,40 2. Raoul Garcia,43 3. Jerry Zwirn,40 4. F. Hallie Jeffries,42 5. Edward Emes,Jr.,44	SSC 1:00.029 MFLA 1:05.935 MYAC 1:06.739 UN 1:06.848 DCMT 1:08.046
<ol> <li>James Edwards, III, 26</li> <li>Joseph Sanders, 26</li> </ol>	JMY 56.357 CHSC 56.559	6. Fd Schelonka,41	UN 1:10.264 IAC 1:10.447
<ol> <li>Pohert Shaw,25</li> <li>Curtis Cramer,25</li> <li>Kenneth Krueger,27</li> <li>David Neverberg,26</li> <li>James Steen,25</li> <li>John Stroup,26</li> </ol>	YHSC 58.374 GMSC 58.802 SFAC 58.836 MYAC 59.732 MAA 1:00.319 DDY 1:00.564	7 Jack Springer,43 8. Alfonso Allen,43 9. Al-Zamsky,43 10. Keith Crompton,41 11. John Gallaher,44 45-49 Years Old	DCMT 1:11.563 PYM 1:14.882 GCSC 1:17.333 STL 1:26.172
<ol> <li>John Scheda,27</li> <li>Hilliam Babcock,25</li> <li>Daniel Whiteley,Jr.,28</li> <li>John Mebb,28</li> <li>John Van Cura,25</li> <li>William SMano,27</li> <li>George Perry,26</li> <li>Robert S. Clauson,25</li> </ol>	UCSC 1:00.684 CNM 1:02.210 UNT 1:03.223 CY 1:03.253 MAA 1:03.331 UCSC 1:03.664 UCSC 1:04.455 MESC 1:04.482	<ol> <li>Poy Stickney,46</li> <li>Perry Rockvell,Jr.,48</li> <li>Ted Haartz,45</li> <li>Erv Straub,49</li> <li>Charles Stephanos,45</li> <li>James Courter,47</li> <li>Robert Maurer,47</li> </ol>	GCSC 1:06.207 MTSC 1:06.590 MESC 1:07.687 MTSC 1:07.950 NESC 1:08.323 NCSC 1:09.242 STL 1:12.955 ORM 1:13.000
<ul> <li>17. Howard Mainer,29</li> <li>18. Charles Ahearn,Jr.,26</li> <li>19. Lawrence Glass,26</li> <li>20. Richard Sporte,27</li> <li>21. Boh Gibson,25</li> <li>22. Steven Stevens,29</li> <li>23. Pichard Reynplds,26</li> </ul>	UCSC 1:06.303 BVSC 1:07.535 DDY 1:08.336 PYM 1:08.537 FYA 1:08.920 PYM 1:09.699 ORM 1:10.623	8. Pobert Harris,46 9. Filliam Simpson,49 10. William Marshall,47 11. John Scotese,46 12. Filliam Barish,46 13. Robert Bloebaum47 50~54 Years Old	TSC 1:14.548 ORM 1:16.978 CJAC 1:19.818 IIT 1:21.460 URI 1:22.832
24. Albert Klinski,28	SES 1:43.366	<ol> <li>Ray Hakomaki,52</li> <li>Jurgen Schmidt,50</li> </ol>	GPSC 1:09.481 RY11 1:10.024
<ol> <li>30-34 Years Old</li> <li>Timothy Garton,30</li> <li>Jack Geochegan,31</li> <li>Keefe Lodwig,30</li> <li>Pichard Girdler,30</li> <li>John Bergman,31</li> <li>James Spreitzer,31</li> <li>James Loofbourrow,33</li> <li>Pobert Tesch,32</li> <li>Allan Cartwright,31</li> <li>Fichael Laux,31</li> <li>Fichael Laux,33</li> <li>Cleve Carney,34</li> <li>David Flores,30</li> <li>Howard Poberts,Jr.,34</li> <li>Pichael "Wilkie,32</li> </ol>	UN 57.022 CMM 58.026 OMS 58.074 MYAC 58.420 GPSC 1:00.396 UCSC 1:01.731 MC 1:01.884 BYF 1:02.151 UN 1:03.030 CMM 1:03.815 RYM 1:03.815 RYM 1:03.815 RYM 1:04.339 ISC 1:04.508 MMSY 1:0F.672	<ul> <li>3. Fred Taioli,52</li> <li>4. John Crelos,53</li> <li>5. William Baugher,52</li> <li>6. George Henry,50</li> <li>7. Pohert Ackel,E2</li> <li>8. Whitney Pearson,52</li> <li>9. Edward Reed,53</li> <li>10. Robert Bennett,Jr.,51</li> <li>11. William Johnston,53</li> <li>12. Pohert "CDermott,50</li> <li>13. Hal Sehnert,53</li> <li>14. Luis Valle,50</li> <li>*Indicates New Pecord</li> </ul>	UM 1:10.616 ORM 1:11.550 UCSC 1:11.795 CRY 1:13.611 MMSY 1:14.399 IIT 1:15.154 MESC 1:16.270 UM 1:25.556 DCMT 1:28.241 CST 1:32.383 LMY 1:42.054 SHS 2:01.202

EVENT #6:	100	HETER	FREE -	MEN	(Cont.)

#### EO V 014

55-	59 Years Old		
10. 11.	John McKenzie,56	WASC MUSY STL UP ISC MMXM UN IIT GSCY UN DCMT	1:07.392* 1:11.932 1:14.679 1:14.864 1:15.986 1:17.137 1:17.389 1:17.690 1:29.838 1:47.035 1:49.349
1. 2. 3. 4. 5. 6. 7.	Reg Richardson,61 Lloyd Osborne,64 Mel Maxwell,61 Herbert Howe,61 Sidney Meinherg,Jr.,60 Gordon Corson,62 David ScAfee,63	SBAC MASC HPS AMOC MESY MTSC DCMT	1:14.452 1:17.943 1:21.508 1:22.299 1:22.587 1:24.258 1:24.973
1. 2.	69 Years Old John McGuire,69 Harry Jaggers,66	SPAC MVY	1:32.408 1:37.730
70- 1. 2. 3. 4.	79 Years Old Clarency Ross,73 John Anderson,70 Bill Trask,70 Paul Dunakin,72	MMTY MASC MTSC PYM	1:25.004* 1:36.061 1:42.356 2:14.204
	ENT #7: 200 METER BACKST	ROKE -	HOMEN
1. 2. 3. 4. 5. 6.	29 Years Ald Susan Schaffer,25 Jane Hardy,29 Sue Sporte,26 Plancy Stupka,26 Eleanor Jordan,28 Hinifred Krogsrud,27	un CNM Rym Pym Un ORM	3:15.534 3:19.667 3:21.003 3:42.480 3:43.105 3:52.500
$\frac{30}{1}$	-34 Years Old	MFLA	3:19.135
2. 3. 4.,	Jane Hanson,33 Marie Kelleher,33	ACC DCMT ORI1 RY21	
	-39 Years Old	600	0.50 070+
1. 2.	Betsy T. Jordan,36 Marcay Dickens,39	SDC ORM	2:58.978* 4:32.259

#### 40-44 Years 01d

4.

5.

40-	44 Years ()10		
1. 2. 3. 4. 5. 6. 7.	Barbara Reeve,43 Joy Kenny,41 Jane Huber,40 Judy Chadima,43 Joan Sullivan,40 Carol Pobinson,43 Patti Hutinger,40 Ardeth Zamsky,42	RP UM ACC CRY DCMT SY UM RY!1	3:10.024 3:30.580 3:52.688 4:06.014 4:24.405 4:40.984 5:03.790 7:53.811
8.		154.7	1.001011
45-	49 Years 01d		
1. 2. 3. 4.	Patricia Clinton,45 Bobbi Turcotte,46 Joyce Krygier,45 Poberta Smith,49	ACC BUY MSC OPM	3:26.912* 3:38.500 4:16.117 4:25.197
50-	54 Years 01d		
1. 2. 3.	Zada Taft,54 Helen Hummer,54 Betty Nelson,54	SMM DCMT RYM	3:56.668 4:10.471 4:24.373

#### EVENT #7: 200 METER BACKSTPOKE - MOMEM (Cont.) 55-59 Years 01d 1. Margaret George,56 P66 4:15.572 2. Annetta Pfeiffer,55 RMSC 4:24.729 Janet Meservev,58 ORM 5:23.430 3. EVENT #8: 200 MFTER BACKSTROKE - MEN Paul Hebert, Jr., 27 Flam Hitchner, 26 1. BRB 2:28.844\* 2:31.362 MAC 2. UCSC 2:33.384 3. Paymond Zeason, 27 Larry Chase,25 Charles Dugan,27 4. ZAC 2:36.753 SPAC 2:36.784 5. Michael Paesler,55 UCSC 2:39.729 6. Craig Jorgensen,25 Pobert Purns,25 IIT 2:39.851 7. 2:40.433 CNIM 8. HY 2:44.404 9. Pobert Van Fossan,26 10. Bob Gibson,25 FYA 2:45.497 11. John Hebb,28 2:59.349 CY 30-34 Years Old UM 2:33.686 Chuck Ogilhy,30 1. Jon Heimann,31 UM 2:38,200 2. 2:40.356 2:48.431 GPSC Clark Bergman,33 3. FYA Mils Valander,31 4. Peter Betzer,31 SPAC 2:48.856 5. Philip Goode, 30 David Gifford, 32 CJAC 2:50.831 6. 2:58.043 7. IIT 3:02.406 8. Dennis Matuch,31 IIT

9. 10.	Joe Biondi,30 William Coar,33 Thomas Pigley,Jr.,34	SPAC MIM DSC	3:06.203 3:11.094 3:58.089
35-	<u>39 Years Old</u>		
1. 2. 3. 4. 5. 6. 7.	John Risher,37 Jay Lehr,36	DBR UN TGMB SPAC GCSC CRY RYM	3:45.132* 2:51.962 2:58.561 3:02.972 3:07.348 3:14.432 4:05.913
<u>40-</u>	44 Years Old		
1. 2. 3. 4. 5. 6.		WAC SDC NYAC RYM NYAC UCSC	3:18.928 3:26.272 3:32.506
45-	49 Years N1d		
1. 2. 3. 4. 5. 6. 7.	Benjamin Wright,47 Daniel Sullivan 46	UN HAC MTSC SMM UCSC MMTY UM	3:21.295 3:28.271
<u>50-</u>	54 Years Old		
1. 2. 3. 4. 5. 6. 7. 8. 9.	Mhitney Pearson,52 George Henry,50 M. P. Worley,51 Max Hasbrouck,52 Luis Valle,50		3:10.878 3:14.435 3:18.625 3:28.985 3:30.776 4:02.392 4:14.786 4:45.771 6:34.299

#### 55-59 Years 01d

-54 Years 01d						
Zada Taft,54 Helen Hummer,54 Betty Nelson,54 Mancy Lawrence,50 Margary Oldfield,50	SMM PCMT RYM RYM TCMB	3:56.668 4:10.471 4:24.373 4:35.635 4:49.217	2. 3. 4.	John McKenzie,56 Melson Otis,57 Dave Dutrow,57 Mamilton Anderson,59 Richard Lyon,57	up GPSA TGMB	3:24.178 3:29.324 3:32.131 3:44.587 5:30.943

EVENT #8: 200 METER BACKSTR	0KE - M	EN (Cont.)	EVENT #10:- 50 METER BUTTERF	LY - ME	N (Cont.)
60-64 Years 01d			25-29 Years <u><u><u>o</u>ld</u> (<u>Cont</u>.)</u>		
<ol> <li>Lawrence Smith,61</li> <li>Gordon Corson,62</li> <li>Robert Coyle,60</li> <li>Hud Stewart,63</li> <li>Les Finnegan,60</li> </ol>	I'ESC MTSC MNTY UT DCMT	3:24.917* 3:44.753 3:54.793 4:01.249 4:04.599	11. Michael Hamilton,29 12. Pobert Van Fossan,25 13. Milliam Swano,27 14. John Stroup,26 15. Pobert Larson,27	LSC MY UCSC DDY BGSC	30.012 30.059 30.191 30.283 30.612
65-69 Years 01d			16. George Perry,26	UCSC	30.629
1. Oscar Sigrist,65 2. Clifford Brown,67	UN UCSC	3:38.592* 5:50.763	17. David Havill,27 18. Craig Jorgensen,25 19. Hilliam King,Jr.,28	иү IIT VIP1	30.861 31.161 31.552
70-79 Years 01d		•	20. Daniel Mhitely Jr.,28 21. Steven Stevens,29	UN Pym	32.050 32.311
1. Thomas K. Cureton,72	UN	4:15.223*	22. Fred Hoener, 25	UAC	32.978
EVENT #9: 50 METER BUTTERF	LY - HO	TEM	23. Jeffry Knuckles,26 24. Bob Gibson,25	BMSC FYA	33.021 33.196
25-29 Years 01d			25. Miles Chedekel,25 26. Richard Sporte,27	GPSC RY™	35.299 33.575
1. Anne Grams, 26	VNM	33:273	27. :ichael Pearl,25	"FLA	34.198
2. Irene David,29	RYM	34.002	28. Charles Ahearn, Jr., 26	BVSC	34.374
3. Mancy Breen,29	VBC	34.700	29. Michael Ross,25	AMOC	35.538
4. Catherine Cooper,28 5. Marsha Lutz,25	UN DAC	36.958 37.394	30-34 Years 01d		
6. Judith Osborn,26	PY	42.956	1. Keefe Lodwig,30	OWS	28.733
7. Kathryn Larson,28	BGSC	56.567	2. Richard Girdler, 30	MYAC	28,976
8. Carol Vavrinek,27	PY!!	1:19.794	3. Timothy Garton, 30	UM	29,050
30-34 Years 01d			4. Chuck Ogilby,30	UN.	29.493
			5. John Bergman, 31	GPSC	29.712
1. Pancy Ridout,31	MAC	35.979	6. Robert Tesch, 32	BYF	29.868
2. Millie Bergeron,33	MFLA	37.096	7. Dennis Meldon,33	NYAC	29.986
3. Sherry Molf,33 4. Natalie Clement,34	UN SSC	41.996	8. Richard Oldham,33 9. Allan Cartwright,31	VMM UN	30.001 30.111
· · · · · · · · · · · · · · · · · · ·	550		9. Allan Cartwright,31 10. Michael Laux,31	CNM	30.491
35-39 Years 01d			11. Levis Brumm,31	UCSC	31,211
1. Virginia Stephanos,35	MESC	37.970	12. Cleve Carney,34	RYM	31.251
2. Ann Champ, 38	PAC	38.952	13. Philip Goode, 30	CJAC	31.288
3. Judy Leppert,36	RYM	54.702	14. Barry Shay,33	<b>DCMT</b>	32.612
40-44 Years 01d			15. David Flores	DRNY	32.857 33.189
1. Betty Brey,41	DCMT	35.289*	16. Robert Follit,30 17. Robert Reimers,30	DCMT GCSC	33.244
2. Cynthia Bruce,43	FLAC	45.838	18. Albert Rhudy,31	DBR	33.428
3. Pexene Ashford,42	ACC	51,480	19. Pandy Mortman, 32	HRSC	1:03.019
45-49 Years 01d			35-39 Years 01d		
1. Anne Adams,45	SFAC	38.931*	1. Hally Dobler,39	٤M	30.061
2. June Krauser,47	FLAC	42.431	2. David PcIntyre,39	UN	30.148
3. Bobbi Turcotte,46	BUY	46.493	3. Col. Hendrik Gideonse,	39UM	30.628
50-54 Years 01d			4. Gaither Posser,39	MFLA	31.663
	000	50, 200	5. Richard Cheadle,35	DCMT	33.318
1. Helen Hummer,54	DCMT	50.280	6. Charles Teas,35	TGMB ORM	33.568 33.577
2. 7ada Taft,54 3. Roberta Lawrence,53	UN	53.285 54.746	7. Milliam Lauer,38 8. Robert Kamm,35	UN	34.170
<ol> <li>Roberta Lawrence,53</li> <li>Ana-Mary Hottinger,51</li> </ol>	CST	1:05.143	8. Robert Kamm,35 9. Wayland Barber,28	CARY	34.371
5. Charlotte Pickens,52	SVY	1:08.592	10. John Pisher,37	SPAC	34.384
6. Lillian Kyte,51	OPM	1:10.033	11. Ponald Scheidelman, 38	рүм	37.966
7. Nancy Lawrence, 50	RY1	1:17.049	40-44 Years 01d		
55-59 Years 01d			1. Edward Fmcs, Jr., 44	NCMT	32,319
1. Viola Thompson,55	P66	56.528	2. Jerry Zwirn,40	YAC	32.457
2. Mildred Anderson, 59	TGMB	57.384	3. Bill Clinton,41	MAC	32.689
EVENT #10: 50 METER BUTTEP	FLY - M	FN	4. Ed Schelonka,41	UP	32.706
			5. Alex Gilbert,40	ISC	34.295
<u>25-29 Years 01d</u>			6. Robert Kueny,42	KYF Wasc	34.339 34.591
1. James Edwards, III, 26	J!!Y	28.229	7. Arthur Helch,40 8. Ben Rue,43	PYM	35.633
2. John Lindley,27	UN:	28.485	9. John Bauman,43	UM	35.880
3. Curtis Cramer,25	GNSC	28.607	10. Alfonso Allen,43	DCMT	36.659
4. Kenneth Krueger,27	SFAC NYAC	28.842 28.872	11. Elmer Korbai,43	RYI!	38.042
5. Gregory Gush,25 6. John Flanagan,27	CESD	29.021	12. Jurgen Mehelung,44	CNT1	39.134
6. John Flanagan,27 7. Darrell Green,29	UN	29.332	13. John Johnson,40	ORM	52.541
8. Gerry DeLong, 26	FLAC	29.419	•		
9. James Steen,25	MAA	29.425			
10. David Schmidt,27	LA	30.000			

\* Indicates "ew Pecord

EVENT #10: 50 METER BUTTERFL	y - Met	(Cont.)	EVENT #11: 100 METER BREASTS	TROKE-	OMEN (Cont.
45-49 Years Old			40-44 Years Old		
1. Perry Rockwell, Jr., 48	HTSC	32.760	1. Gail Roper,44	PMM	1:36.629
2. Hal Onusseit,49	"ESC	34.179			1:51.076
<ol><li>Arthur Koblish,49</li></ol>	UCSC	35.062	<ol><li>Lisa Bonatko,43</li></ol>	SVY	1:53.907
4. Charles Stephanos,46	MESC	36.358	4. Rita-Al Jones,40	SY	1:54.005
5. Sanford Dickey, III, 47	ISC	38,808		ACC	1:55.981
6. Pobert Naurer, 47	STL	39,089	6. Mary Bernat,41	RYM	2:01.846
7. Bob Wendt,46	IIT	41.278	7. Ardith Zamsky,42		3:32.482
8. Jim Forbes,47	BSC	41.498	-		
9. Pobert Bloebaum47	UN	41.860	45-49 Years 01d		
10. Joseph Podgers,45	DCMT	42.410	1. Anne Adams,45	SFAC	1:41.472*
11. William Marshall,47	ORM	44.069			1:43.573*
12. Ladislaus Ruzsa,49	PCM	51.560	2. Ursula Akkerman,45		
12. Lauisiaus kuzsa,45	1.04	01100	3. Joanita Reed,46		1:51.835 2:06.006
50-54 Years 01d			4. Aase Prynestad,45		
1 Dave Taff Ed	SMM	35.282*	5. Gladys Clsen,47		2:14.368
1. Ray Taft,54			6. Elleen Schappel,46	ORM	2:18.906
2. Ray Hakomaki,52	GPSC	36.758	50-54 Years 01d		
3. John Crews, 53	ORM	39.539			
4. Thomas Cloves,51	TOY	39.651	1. Ilinna Hamner,50		1:52.629*
5. Don Greetham, 51	LMY	41.318	2. Geri Orosco,50	SP#1	2:00.129
6. Albert Hirsch,53	MHSY	41.984	<ol><li>Flsa De Sagasti,51</li></ol>		2:01.100
7. Roy Lagaly,51	Uм	43.854	4. Lillian Kyte,51	OPM	2:05.149
8. Edward Reed, Sr., 53	MESC	47.001.	5. Margery Oldfield,50	TGMB	2:20.945
55-59 Years 01d			55-59 Years 01d		
	CT1	36 7074		TOMP	0.02.000
1. Bill Grant,59	STL	36.797*	1. Mildred Anderson,59	TGMB	2:03.069
2. Walt Pfeiffer,59	PMSC	40.166	2. Patricia Matthieson,57	SMM	2:12.854
3. Dave Dutrow,57	GPSA	40.860	<ol><li>Janet Meserrey,58</li></ol>	0RM	2:14.658
4. Walter Mells,55	5191	42.028	4. Mancy Clark,59	PCMT	2:20.590
60-64 Years 01d			5. Lorraine Peterson,55	UΝ	2:32.287
1. Mel Maxwell,61	HBS	39.110*	65-69 Years 01d		
	AHOC	46.332		PYM	3:00.195
		51.019	1. Edna Perrce,69	EIH	3.00.155
	ULU	31.015	EVENT #12: 100 METER BREAST	STROKE	- MEN
65-69 Years 01d		e de la companya de l	25-29 Years Old		· · · · · · · · · · · · ·
1. Andrew Kallunki,69	HST	53.474		DCMT	1:17.272
70-79 Years 01d				ORM	1:19.271
J Jahr Andreson 70	WASC	55:032*		UM	1:19.412
1. John Anderson,70	814-3C	00.00L	3. Pobert Corris,28	VBC	1:19.497
SUCHE #11. 100 METER DOCAS	CTDOVE	LIGHTER	4. Michael Cohen,27	DSC	1:19.833
EVENT #11: 100 METER BREAST	STRUKE	- 1441E1	5. John Weinbrecht,25		1:20.309
25-29 Years 01d			6. Larry Chase, 25	ZAC	
		1.00 007	7. Mayen Thomas, 26	GCSC	1:20.456
1. Sandra Myerson,25	CNM	1:32.237	8. Terry Palmer, 28	Abi: J	1.21.121
2. Christie Slimak,25	C141	1:33.131	9. Phillip Phitten,29	CNN	1:22.553
3. Susan Schaffer,25	UPI	1:43.558	10. Gerry DeLona,26	FLAC	1:22.904
4. Pat Smith,26	MFLA	1:47.389	<ol> <li>Ponald Jones, 26</li> </ol>	PYN	1:22.997
5. Jane St. Clair,27	UCSC	1:54.763	12. Kenneth McBeath,27	PMSC	1:24.220
E. Hargaret Borowski,26	UM	1:55.753	13. Gary Hill,28	PY!1	1:27,338
7. Judith Oshorn.26	RYM	2:06.322	14. Michael Pearl,25	MFLA	1:27.382
7. Judith Oshorn,26 8. Sandra Foster,26		2:06.322	14. Michael Pearl,25		1:27.499
8. Sandra Foster,26	RYM Ryl1		14. Michael Pearl,25 15. David Prevninger,26	MFLA	
		2:06.322	14. Michael Pearl,25 15. David Prevninger,26 16. Miles Chedekel,25	MFLA MAA	1:27.499
8. Sandra Foster,26 30-34 Years Old	RYIT	2:06.322 2:24.540	<ol> <li>Michael Pearl,25</li> <li>David Prevninger,26</li> <li>Miles Chedekel,25</li> <li>Richard Montgomery,29</li> </ol>	MFLA MAA GPSC	1:27.499
<ol> <li>8. Sandra Foster,26</li> <li><u>30-34 Years Old</u></li> <li>1. Jean Hisniewski,32</li> </ol>	RYI!	2:06.322 2:24.540 1:44.350	14. Michael Pearl,25 15. David Prevninger,26 16. Miles Chedekel,25 17. Richard Montgomery,29 18. Thomas Fattle,26	MFLA MAA GPSC NY BGSC	1:27.499 1:28.500 1:30.326 1:34.602
<ol> <li>8. Sandra Foster,26</li> <li><u>30-34 Years Old</u></li> <li>1. Jean Hisniewski,32</li> <li>2. Jane Hanson,33</li> </ol>	RYI1 IIT ACC	2:06.322 2:24.540 1:44.350 1:47.402	<ol> <li>Michael Pearl,25</li> <li>David Prevninger,26</li> <li>Miles Chedekel,25</li> <li>Richard Montgomery,29</li> </ol>	MFLA MAA GPSC MY	1:27.499 1:28.500 1:30.326
<ol> <li>8. Sandra Foster,26</li> <li><u>30-34 Years Old</u></li> <li>1. Jean Hisniewski,32</li> <li>2. Jane Hanson,33</li> <li>3. Matalie Clement,34</li> </ol>	RYI1 IIT ACC SSC	2:06.322 2:24.540 1:44.350 1:47.402 1:47.946	<ol> <li>Michael Pearl,25</li> <li>David Prevninger,26</li> <li>Miles Chedekel,25</li> <li>Richard Montgomery,29</li> <li>Thomas Pattle,26</li> <li>Mark Ansrro,29</li> </ol>	MFLA MAA GPSC NY BGSC	1:27.499 1:28.500 1:30.326 1:34.602
<ol> <li>8. Sandra Foster,26</li> <li>30-34 Years Old</li> <li>1. Jean Hisniewski,32</li> <li>2. Jane Hanson,33</li> <li>3. Matalie Clement,34</li> <li>4. Carol Rhudy,30</li> </ol>	EYI1 IIT ACC SSC DPP	2:06.322 2:24.540 1:44.350 1:47.402 1:47.946 1:49.159	<ul> <li>14. Michael Pearl,25</li> <li>15. David Prevninger,26</li> <li>16. Miles Chedekel,25</li> <li>17. Richard Montgomery,29</li> <li>18. Thomas Fattle,26</li> <li>19. Mark Ansrro,29</li> <li>30-34 Years Old</li> </ul>	MAA MAA GPSC MY BGSC FYM	1:27.499 1:28.500 1:30.326 1:34.602 1:43.026
<ul> <li>8. Sandra Foster,26</li> <li><u>30-34 Years Old</u></li> <li>1. Jean Hisniewski,3?</li> <li>2. Jane Hanson,33</li> <li>3. Matalie Clement,34</li> <li>4. Carol Rhudy,30</li> <li>5. Cherie Gothe,30</li> </ul>	RYIT ACC SSC DPP CRY	2:06.322 2:24.540 1:44.350 1:47.402 1:47.946 1:49.159 1:49.182	<ul> <li>14. Michael Pearl,25</li> <li>15. David Prevninger,26</li> <li>16. Miles Chedekel,25</li> <li>17. Richard Montgomery,29</li> <li>18. Thomas Fattle,26</li> <li>19. Mark Ansrro,29</li> <li><u>30-34 Years Old</u></li> <li>1. Stephen Pabinovitch,30</li> </ul>	MFLA MAA GPSC MY BGSC FYM	1:27.499 1:28.500 1:30.326 1:34.602 1:43.026
<ul> <li>8. Sandra Foster,26</li> <li><u>30-34 Years Old</u></li> <li>1. Jean Hisniewski,3?</li> <li>2. Jane Hanson,33</li> <li>3. Matalie Clement,34</li> <li>4. Carol Rhudy,30</li> <li>5. Cherie Gothe,30</li> <li>6. Beth Gabriel</li> </ul>	RYII ACC SSC DPP CRY PYM	2:06.322 2:24.540 1:44.350 1:47.402 1:47.946 1:49.159 1:49.182 1:51.345	<ul> <li>14. Michael Pearl,25</li> <li>15. David Prevninger,26</li> <li>16. Miles Chedekel,25</li> <li>17. Richard Montgomery,29</li> <li>18. Thomas Fattle,26</li> <li>19. Mark Ansrro,29</li> <li>36-34 Years Old</li> <li>1. Stephen Pabinovitch,30</li> <li>2. Hugh Poddin,31</li> </ul>	MFLA MAA GPSC MY BGSC FYM MFLA DBP	1:27.499 1:28.500 1:30.326 1:34.602 1:43.026 1:15.749 1:21.346
<ul> <li>8. Sandra Foster,26</li> <li><u>30-34 Years Old</u></li> <li>1. Jean Hisniewski,3?</li> <li>2. Jane Hanson,33</li> <li>3. Matalie Clement,34</li> <li>4. Carol Rhudy,30</li> <li>5. Cherie Gothe,30</li> <li>6. Beth Gabriel</li> <li>7. Marie Kelleher,33</li> </ul>	RYII ACC SSC DPP CRY PYM DCMT	2:06.322 2:24.540 1:44.350 1:47.402 1:47.946 1:49.159 1:49.182 1:51.345 2:01.534	<ul> <li>14. Michael Pearl,25</li> <li>15. David Prevninger,26</li> <li>16. Miles Chedekel,25</li> <li>17. Richard Montgomery,29</li> <li>18. Thomas Fattle,26</li> <li>19. Mark Ansrro,29</li> <li><u>3C-34 Years Old</u></li> <li>1. Stephen Pabinovitch,30</li> <li>2. Hugh Poddin,31</li> <li>3. Patrick Farry,30</li> </ul>	MFLA MAA GPSC MY BGSC FYM MFLA DBP UI	1:27.499 1:28.500 1:30.326 1:34.602 1:43.026 1:15.749 1:21.346 1.21.734
<ul> <li>8. Sandra Foster,26</li> <li><u>30-34 Years Old</u></li> <li>1. Jean Hisniewski,32</li> <li>2. Jane Hanson,33</li> <li>3. Matalie Clement,34</li> <li>4. Carol Rhudy,30</li> <li>5. Cherie Gothe,30</li> <li>6. Beth Gabriel</li> <li>7. Marie Kelleher,33</li> <li>8. Carol O'Hara,32</li> </ul>	RYI1 IIT ACC SSC DPP CRY PYM DCMT ACC	2:06.322 2:24.540 1:44.350 1:47.402 1:47.946 1:49.159 1:49.182 1:51.345 2:01.534 2:15.243	<ul> <li>14. Michael Pearl,25</li> <li>15. David Prevninger,26</li> <li>16. Miles Chedekel,25</li> <li>17. Richard Montgomery,29</li> <li>18. Thomas Fattle,26</li> <li>19. Park Ansrro,29</li> <li><u>30-34 Years Old</u></li> <li>1. Stephen Pabinovitch,30</li> <li>2. Hugh Poddin,31</li> <li>3. Patrick Parry,30</li> <li>4. Joseph Stocker,33</li> </ul>	MFLA MAA GPSC WY BGSC FYM MFLA DBP UII OWS	1:27.499 1:28.500 1:30.326 1:34.602 1:43.026 1:15.749 1:21.346 1-21.734 1:23.301
<ol> <li>8. Sandra Foster,26</li> <li>30-34 Years Old</li> <li>1. Jean Hisniewski,32</li> <li>2. Jane Hanson,33</li> <li>3. Matalie Clement,34</li> <li>4. Carol Rhudy,30</li> <li>5. Cherie Gothe,30</li> <li>6. Beth Babriel</li> <li>7. Marie Kelleher,33</li> </ol>	RYII ACC SSC DPP CRY PYM DCMT	2:06.322 2:24.540 1:44.350 1:47.402 1:47.946 1:49.159 1:49.182 1:51.345 2:01.534	<ul> <li>14. Michael Pearl,25</li> <li>15. David Prevninger,26</li> <li>16. Miles Chedekel,25</li> <li>17. Richard Montgomery,29</li> <li>18. Thomas Fattle,26</li> <li>19. Mark Ansrro,29</li> <li><u>3C-34 Years Old</u></li> <li>1. Stephen Pabinovitch,30</li> <li>2. Hugh Poddin,31</li> <li>3. Patrick Farry,30</li> </ul>	MFLA MAA GPSC MY BGSC FYM MFLA DBF UI! OWS S!IP	1:27.499 1:28.500 1:30.326 1:34.602 1:43.026 1:15.749 1:21.346 1:21.734 1:23.301 1:23.782
<ul> <li>8. Sandra Foster,26</li> <li><u>30-34 Years Old</u></li> <li>1. Jean Hisniewski,3?</li> <li>2. Jane Hanson,33</li> <li>3. Matalie Clement,34</li> <li>4. Carol Rhudy,30</li> <li>5. Cherie Gothe,30</li> <li>6. Beth Gabriel</li> <li>7. Marie Kelleher,33</li> <li>8. Carol O'Hara,32</li> <li>9. Paulette Hinton,30</li> </ul>	RYI1 IIT ACC SSC DPP CRY PYM DCMT ACC	2:06.322 2:24.540 1:44.350 1:47.402 1:47.946 1:49.159 1:49.182 1:51.345 2:01.534 2:15.243	<ul> <li>14. Michael Pearl,25</li> <li>15. David Prevninger,26</li> <li>16. Miles Chedekel,25</li> <li>17. Richard Montgomery,29</li> <li>18. Thomas Fattle,26</li> <li>19. Mark Ansrro,29</li> <li>30-34 Years Old</li> <li>1. Stephen Pabinovitch,30</li> <li>2. Hugh Poddin,31</li> <li>3. Patrick Farry,30</li> <li>4. Joseph Stocker,33</li> <li>5. George Punciman,31</li> <li>6. John Goetz,30</li> </ul>	MFLA MAA GPSC NY BGSC FYM MFLA DBP UI! OMS S!IP U!'	1:27.499 1:28.500 1:30.326 1:34.602 1:43.026 1:15.749 1:21.346 1.21.734 1:23.301 1:23.782 1:23.872
<ul> <li>8. Sandra Foster,26</li> <li><u>30-34 Years Old</u></li> <li>1. Jean Hisniewski,32</li> <li>2. Jane Hanson,33</li> <li>3. Matalie Clement,34</li> <li>4. Carol Rhudy,30</li> <li>5. Cherie Gothe,30</li> <li>6. Beth Gabriel</li> <li>7. Marie Kelleher,33</li> <li>8. Carol O'Hara,32</li> </ul>	RYI1 IIT ACC SSC DPP CRY PYM DCMT ACC	2:06.322 2:24.540 1:44.350 1:47.402 1:47.946 1:49.159 1:49.182 1:51.345 2:01.534 2:15.243 2:22.361	<ul> <li>14. Michael Pearl,25</li> <li>15. David Prevninger,26</li> <li>16. Miles Chedekel,25</li> <li>17. Richard Montgomery,29</li> <li>18. Thomas Fattle,26</li> <li>19. Mark Ansrro,29</li> <li>37-34 Years Old</li> <li>1. Stephen Pabinovitch,30</li> <li>2. Hugh Poddin,31</li> <li>3. Patrick Parry,30</li> <li>4. Joseph Stocker,33</li> <li>5. George Punciman,31</li> <li>6. John Goetz,30</li> <li>7. Mils Vikander,31</li> </ul>	MFLA MAA GPSC NY BGSC FYM MFLA DBP UI! OMS S!PP U!' FYA	1:27.499 1:28.500 1:30.326 1:34.602 1:43.026 1:15.749 1:21.346 1.21.734 1:23.301 1:23.782 1:23.872 1:24.002
<ul> <li>8. Sandra Foster,26</li> <li><u>30-34 Years Old</u></li> <li>1. Jean Hisniewski,32</li> <li>2. Jane Hanson,33</li> <li>3. Matalie Clement,34</li> <li>4. Carol Rhudy,30</li> <li>5. Cherie Gothe,30</li> <li>6. Beth Gabriel</li> <li>7. Marie Kelleher,33</li> <li>8. Carol O'Hara,32</li> <li>9. Paulette Hinton,30</li> <li>35-39 Years Old</li> </ul>	RYI1 IIT ACC SSC DPP CRY PYM DCMT ACC	2:06.322 2:24.540 1:44.350 1:47.402 1:47.946 1:49.159 1:49.182 1:51.345 2:01.534 2:15.243	<ul> <li>14. Michael Pearl,25</li> <li>15. David Prevninger,26</li> <li>16. Miles Chedekel,25</li> <li>17. Richard Montgomery,29</li> <li>18. Thomas Fattle,26</li> <li>19. Mark Ansrro,29</li> <li>37-34 Years Old</li> <li>1. Stephen Pabinovitch,30</li> <li>2. Hugh Poddin,31</li> <li>3. Patrick Parry,30</li> <li>4. Joseph Stocker,33</li> <li>5. George Punciman,31</li> <li>6. John Goetz,30</li> <li>7. Mils Vikander,31</li> </ul>	MFLA MAA GPSC NY BGSC FYM MFLA DBP UI! OMS S!IP U!'	1:27.499 1:28.500 1:30.326 1:34.602 1:43.026 1:15.749 1:21.346 1:21.734 1:23.301 1:23.782 1:23.872 1:24.002 1:24.290
<ul> <li>8. Sandra Foster,26</li> <li><u>30-34 Years Old</u></li> <li>1. Jean Hisniewski,32</li> <li>2. Jane Hanson,33</li> <li>3. Matalie Clement,34</li> <li>4. Carol Rhudy,30</li> <li>5. Cherie Gothe,30</li> <li>6. Beth Gabriel</li> <li>7. Marie Kelleher,33</li> <li>8. Carol O'Hara,32</li> <li>9. Paulette Hinton,30</li> <li><u>35-39 Years Old</u></li> <li>1. Anne LeMaire,36</li> </ul>	RYI1 IIT ACC SSC DPP CRY PYM DCMT ACC STL	2:06.322 2:24.540 1:44.350 1:47.402 1:47.946 1:49.159 1:49.182 1:51.345 2:01.534 2:15.243 2:22.361	<ul> <li>14. Michael Pearl,25</li> <li>15. David Prevninger,26</li> <li>16. Miles Chedekel,25</li> <li>17. Richard Montgomery,29</li> <li>18. Thomas Fattle,26</li> <li>19. Mark Ansrro,29</li> <li>37-34 Years Old</li> <li>1. Stephen Pabinovitch,30</li> <li>2. Hugh Poddin,31</li> <li>3. Patrick Parry,30</li> <li>4. Joseph Stocker,33</li> <li>5. George Punciman,31</li> <li>6. John Goetz,30</li> <li>7. Mils Vikander,31</li> <li>8. Howard Roberts,Jr.,34</li> </ul>	MFLA MAA GPSC NY BGSC FYM MFLA DBP UI! OMS S!PP U!' FYA	1:27.499 1:28.500 1:30.326 1:34.602 1:43.026 1:15.749 1:21.346 1.21.734 1:23.301 1:23.782 1:23.872 1:24.002
<ul> <li>8. Sandra Foster,26</li> <li><u>30-34 Years Old</u></li> <li>1. Jean Hisniewski,3?</li> <li>2. Jane Hanson,33</li> <li>3. Matalie Clement,34</li> <li>4. Carol Rhudy,30</li> <li>5. Cherie Gothe,30</li> <li>6. Beth Gabriel</li> <li>7. Marie Kelleher,33</li> <li>8. Carol O'Hara,32</li> <li>9. Paulette Hinton,30</li> <li><u>35-39 Years Old</u></li> <li>1. Anne LeHaire,36</li> <li>2. Margaret Heineman,36</li> </ul>	RYI1 IIT ACC SSC DPP CRY PYM DCMT ACC STL MFLA	2:06.322 2:24.540 1:44.350 1:47.402 1:47.946 1:49.159 1:49.182 1:51.345 2:01.534 2:15.243 2:22.361 1:40.054 1:42.554	<ul> <li>14. Michael Pearl,25</li> <li>15. David Prevninger,26</li> <li>16. Miles Chedekel,25</li> <li>17. Richard Montgomery,29</li> <li>18. Thomas Fattle,26</li> <li>19. Mark Ansrro,29</li> <li>37-34 Years Old</li> <li>1. Stephen Pabinovitch,30</li> <li>2. Hugh Poddin,31</li> <li>3. Patrick Parry,30</li> <li>4. Joseph Stocker,33</li> <li>5. George Punciman,31</li> <li>6. John Goetz,30</li> <li>7. Mils Vikander,31</li> <li>8. Howard Roberts,Jr.,34</li> <li>9. Joe Biondi,30</li> </ul>	MFLA MAA GPSC MY BGSC FYM MFLA DBP UN OMS SMP UN FYA ISC SPAC	1:27.499 1:28.500 1:30.326 1:34.602 1:43.026 1:15.749 1:21.346 1:21.734 1:23.301 1:23.782 1:23.872 1:24.002 1:24.290 1:24.769
<ul> <li>8. Sandra Foster,26</li> <li><u>30-34 Years Old</u></li> <li>1. Jean Hisniewski,3?</li> <li>2. Jane Hanson,33</li> <li>3. Matalie Clement,34</li> <li>4. Carol Rhudy,30</li> <li>5. Cherie Gothe,30</li> <li>6. Beth Gabriel</li> <li>7. Marie Kelleher,33</li> <li>8. Carol O'Hara,32</li> <li>9. Paulette Hinton,30</li> <li><u>35-39 Years Old</u></li> <li>1. Anne LeMaire,36</li> <li>2. Margaret Heineman,36</li> <li>3. Glenda Sharp,37</li> </ul>	RYI1 IIT ACC SSC DPP CRY PYM DCMT ACC STL IFLA UP CRY	2:06.322 2:24.540 1:44.350 1:47.402 1:47.946 1:49.159 1:49.182 1:51.345 2:01.534 2:15.243 2:22.361 1:40.054 1:42.554 1:45.593	<ul> <li>14. Michael Pearl,25</li> <li>15. David Prevninger,26</li> <li>16. Miles Chedekel,25</li> <li>17. Richard Montgomery,29</li> <li>18. Thomas Fattle,26</li> <li>19. Fark Ansrro,29</li> <li>30-34 Years Old</li> <li>1. Stephen Pabinovitch,30</li> <li>2. Hugh Poddin,31</li> <li>3. Patrick Parry,30</li> <li>4. Joseph Stocker,33</li> <li>5. George Punciman,31</li> <li>6. John Goetz,30</li> <li>7. Mils Vikander,31</li> <li>8. Howard Roberts,Jr.,34</li> <li>9. Joen Miller,30</li> <li>10. John Miller,30</li> </ul>	MFLA MAA GPSC MY BGSC FYM MFLA DBF UP OMS SMP UP FYA ISC SPAC BGSC	1:27.499 1:28.500 1:30.326 1:34.602 1:43.026 1:15.749 1:21.346 1:21.734 1:23.301 1:23.782 1:24.002 1:24.290 1:24.769 1:24.932
<ul> <li>8. Sandra Foster,26</li> <li><u>30-34 Years Old</u></li> <li>1. Jean Hisniewski,32</li> <li>2. Jane Hanson,33</li> <li>3. Matalie Clement,34</li> <li>4. Carol Rhudy,30</li> <li>5. Cherie Gothe,30</li> <li>6. Beth Gabriel</li> <li>7. Marie Kelleher,33</li> <li>8. Carol O'Hara,32</li> <li>9. Paulette Hinton,30</li> <li><u>35-39 Years Old</u></li> <li>1. Anne LeMaire,36</li> <li>2. Margaret Heineman,36</li> <li>3. Glenda Sharp,37</li> <li>4. Jean Garbus,39</li> </ul>	RYI1 IIT ACC SSC DPP CRY PYM ACC STL IFLA UP CRY LVBP	2:06.322 2:24.540 1:44.350 1:47.402 1:47.946 1:49.159 1:49.182 1:51.345 2:01.534 2:15.243 2:22.361 1:40.054 1:42.554 1:45.593 1:56.454	<ul> <li>14. Michael Pearl,25</li> <li>15. David Prevninger,26</li> <li>16. Miles Chedekel,25</li> <li>17. Richard Montgomery,29</li> <li>18. Thomas Fattle,26</li> <li>19. Fark Ansrro,29</li> <li>30-34 Years Old</li> <li>1. Stephen Pabinovitch,30</li> <li>2. Hugh Poddin,31</li> <li>3. Patrick Parry,30</li> <li>4. Joseph Stocker,33</li> <li>5. George Punciman,31</li> <li>6. John Goetz,30</li> <li>7. Mils Vikander,31</li> <li>8. Howard Roberts,Jr.,34</li> <li>9. Joe Biondi,39</li> <li>10. John Miller,30</li> <li>11. Milliam Whorley,Jr.,32</li> </ul>	MFLA MAA GPSC MY BGSC FYM MFLA DBP UP UP UP FYA SNP UP FYA SPAC SPAC SPAC SPAC SPAC SPAC SPAC UN	1:27.499 1:28.500 1:30.326 1:34.602 1:43.026 1:15.749 1:21.346 1:21.346 1:21.734 1:23.782 1:23.782 1:23.782 1:23.782 1:24.002 1:24.932 1:24.932 1:25.381
<ul> <li>8. Sandra Foster,26</li> <li><u>30-34 Years Old</u></li> <li>1. Jean Hisniewski,32</li> <li>2. Jane Hanson,33</li> <li>3. Matalie Clement,34</li> <li>4. Carol Rhudy,30</li> <li>5. Cherie Gothe,30</li> <li>6. Beth Gabriel</li> <li>7. Marie Kelleher,33</li> <li>8. Carol O'Hara,32</li> <li>9. Paulette Hinton,30</li> <li><u>35-39 Years Old</u></li> <li>1. Anne LeMaire,36</li> <li>2. Margaret Heineman,36</li> <li>3. Glenda Sharp,37</li> <li>4. Jean Garbus,39</li> <li>5. Barbara Boyle,37</li> </ul>	RYI1 IIT ACC SSC DPP CRY PYM DCMT ACC STL IIFLA UT CRY LVBP LVBP	2:06.322 2:24.540 1:47.402 1:47.402 1:47.946 1:49.159 1:49.182 1:51.345 2:01.534 2:22.361 1:40.054 1:42.554 1:45.593 1:56.454 1:58.482	<ul> <li>14. Michael Pearl,25</li> <li>15. David Prevninger,26</li> <li>16. Miles Chedekel,25</li> <li>17. Richard Montgomery,29</li> <li>18. Thomas Fattle,26</li> <li>19. Mark Ansrro,29</li> <li>30-34 Years Old</li> <li>1. Stephen Pabinovitch,30</li> <li>2. Hugh Poddin,31</li> <li>3. Patrick Parry,30</li> <li>4. Joseph Stocker,33</li> <li>5. George Punciman,31</li> <li>6. John Goetz,30</li> <li>7. Mils Vikander,31</li> <li>8. Howard Roberts,Jr.,34</li> <li>9. Joe Biondi,30</li> <li>10. John Miller,30</li> <li>11. William Whorley,Jr.,32</li> <li>12. Pon Gless,34</li> </ul>	MFLA MAA GPSC MY BGSC FYM MFLA DBF UF MFLA DBF UF FYA ISC SPAC BGSC UN BGSC	1:27.499 1:28.500 1:30.326 1:34.602 1:43.026 1:15.749 1:21.346 1:21.346 1:21.734 1:23.782 1:23.782 1:23.782 1:23.782 1:24.002 1:24.290 1:24.932 1:25.381 1:28.591
<ul> <li>8. Sandra Foster,26</li> <li><u>30-34 Years Old</u></li> <li>1. Jean Hisniewski,32</li> <li>2. Jane Hanson,33</li> <li>3. Matalie Clement,34</li> <li>4. Carol Rhudy,30</li> <li>5. Cherie Gothe,30</li> <li>6. Beth Gabriel</li> <li>7. Marie Kelleher,33</li> <li>8. Carol O'Hara,32</li> <li>9. Paulette Hinton,30</li> <li><u>35-39 Years Old</u></li> <li>1. Anne LeMaire,36</li> <li>2. Margaret Heineman,36</li> <li>3. Glenda Sharp,37</li> <li>4. Jean Garbus,39</li> </ul>	RYI1 IIT ACC SSC DPP CRY PYM ACC STL IFLA UP CRY LVBP	2:06.322 2:24.540 1:44.350 1:47.402 1:47.946 1:49.159 1:49.182 1:51.345 2:01.534 2:15.243 2:22.361 1:40.054 1:42.554 1:45.593 1:56.454	<ul> <li>14. Michael Pearl,25</li> <li>15. David Prevninger,26</li> <li>16. Miles Chedekel,25</li> <li>17. Richard Montgomery,29</li> <li>18. Thomas Fattle,26</li> <li>19. Fark Ansrro,29</li> <li>30-34 Years Old</li> <li>1. Stephen Pabinovitch,30</li> <li>2. Hugh Poddin,31</li> <li>3. Patrick Parry,30</li> <li>4. Joseph Stocker,33</li> <li>5. George Punciman,31</li> <li>6. John Goetz,30</li> <li>7. Mils Vikander,31</li> <li>8. Howard Roberts,Jr.,34</li> <li>9. Joe Biondi,39</li> <li>10. John Miller,30</li> <li>11. Milliam Whorley,Jr.,32</li> </ul>	MFLA MAA GPSC MY BGSC FYM MFLA DBP UP UP UP FYA SNP UP FYA SPAC SPAC SPAC SPAC SPAC UN	1:27.499 1:28.500 1:30.326 1:34.602 1:43.026 1:15.749 1:21.346 1:21.346 1:21.734 1:23.782 1:23.782 1:23.782 1:23.782 1:24.002 1:24.290 1:24.932 1:25.381 1:28.591

\*Indicates New Pecord

EVENT #12: 100 METER BREAST	STROKE - MEN	(Cont.) EVE	NT #13: 200 METER FREEST	YLE - 1!	0MEN
35-39 Years 01d		<u>25-</u>	29 Years Old		
<ol> <li>John Medici.35</li> <li>Meredity Smith,37</li> <li>Bob Patten,39</li> <li>Pichard Rahe,37</li> <li>Bill English,35</li> <li>Julius Siewert,37</li> <li>Robert Kamm,35</li> </ol>	DCMT         1:22           DAC         1:24           SPC         1:26           PYTI         1:31           RYTI         1:34	1.445         1.           2.858         2.           1.504         3.           3.248         4.           1.454         5.           4.75°         6.           4.934         7.	Anne Grams,20 Susan Shephard,29 Christie Slimak,25 Jane Hardy,29 Irene David,29 Anita Ranbarger,20 Eleanor Jordan,20	CONT CONT CONT	2:28.909* 2:52.435 2:54.376 3:00.033 3:93.652 3:05.333 3:10.730
8. James Stevens, Jr., 39 9. James Rarden, 37 10. Ponald Scheidelman, 39 11. Fred Bresnahan, 38 12. James Kirts, 38	STL 1:30 PYT 1:43 UP 1:43 PSC 1:43	3.203 3.422 <u>30-</u>	Nancy Stunka,26 Sue Sporte,26 Kathryn Larson,28 -34 Years Old	RYI1 Fyi1 BgSC	3:16.838 3:19.316 3:22.769
<ul> <li>13. James Tourtellotte,38</li> <li>14. Dale Etranelli,38</li> <li>15. Albert Perez,39</li> <li>40-44 Years Ald</li> <li>1. Pobert Kueny,42</li> </ul>	PCMT 1:4 HESC 1:4	4.441 1. 5.122 2. ^.213 3. 4. 5. 2.º74* 6.	Vancy Ridout,31 Janet Smith,34 Gancy Kirkendall,30 Sandy Brown,30 Reth Gabriel,34 Vary Fell,31	MAC CST DCIIT UCSC RYM ORM	2:44.836 2:52.347 2:52.501 3:42.325 4:08.795 4:12.455
<ol> <li>Pobert Kueny,42</li> <li>Jurgen Pebelung,44</li> <li>Alex Gilbert,40</li> <li>John Eauman,43</li> <li>Foland Vanoverbeke,44</li> <li>F.V. Schumacher,43</li> </ol>	CM1 1:20 ISC 1:30 UM 1:3 PSY 1:30 SDC 1:3	$\begin{array}{c} 9.108 \\ n.631 \\ 1.306 \\ 3.124 \\ 4.456 \\ 3. \end{array}$	<u>-39 Years Old</u> Virginia Stephanos,35 Jane Thornburg,35 Collette Pirie,36	NESC TGMM DCMT	2:51.343 2:58.974 3:17.191
<ol> <li>John Gallaher,44</li> <li>Al Stein,44</li> <li>Fred Lurie,42</li> <li>Ben Pye,43</li> <li>John Johnson,40</li> <li>Al Zamsky,43</li> </ol>	EGSC 1:3 EGSC 1:3 PYM 1:3 OBI 1:4	6.353 4. 6.815 5. 8.698 6. 9.529 7. 4.3°5 40 9.359 40	Jean Garbus,39 Glenda Sharp,37 Barbara Boyle,37 Mita Glass,39 -44 Years <u>Old</u>	LVBP CRY LVBP BgSC	3:23.497 3:39.440 3:51.638 4:06.938
12. Al Lansky,43 13. Daniel Herbst,44 14. Bill Vendl,41 <u>45-49 Years Old</u> 1. Poy Stickney,46	UN 1:5 UCSC 2:0	5.625 1. 4.065 2. 3. 4. 5.387 5.	Elizabeth Middleton,41	PP MESC UP SY	3:00.071 3:00.797 3:15.333 3:17.373 3:22.974
2. Ted Haartz,45 3. Ransom,Arthur 47 4. Hark Coughlin,45 5. Jim Forbes,47 6. Gerald Williams,45 7. William Simpson,49 8. Douglas Strong,46 9. Dick Hesirov,46	PESC         1:2           SDC         1:2           DC'T         1:3           BSC         1:3           UI         1:3           TSC         1:3           BGSC         1:4	7.14C 6. 9.993 7. 1.105 8. 13.858 9. 13.902 10	Jane Huber,40 Lisa Rogatko,43 Joan Sullivan,40 Pot Murray,43 Judith Cody,41 J-40 Years Old	ACC SVY CCHT FLAC IIT	3:25.502 3:38.779 3:52.240 4:5°.542 6:38.806 3:00.044
10. Bol Wendt,46 50-54 Years Old 1. John L. Sormer,51 2. Morris Eppley,51 3. Thomas Cloyes,51	IIT 2:0	3.012 2. 3. 4. 30.253 5. 39.407 6. 13.574 7.	Patricia Clinton,45 Joyce Krygier,45 Joanita Feed,46 Roberta Smith,49 Aase Prynestad,45	ACC NSC UII ORM ORM ORM ORM	3:07.670 3:56.921 4:18.923 4:21.875 4:38.261 5:08.191
<ol> <li>Con Greetham,51</li> <li>55-59 Years Old</li> <li>Walt Pfeiffer,59</li> <li>Walter Wells,55</li> <li>Frank Havlicek,55</li> <li>Bertram Sprofkin,56</li> <li>Bichard Lyon,57</li> <li>Charles Poy,59</li> <li>Harry Wedler,50</li> </ol>	PSIIC 1:3 SFM 1:3 IMSY 1:4 VIII 1:4 OPT 1:4 GSCY 1:4	34.420         2.           36.983         3.           43.392         4.           44.406         5.           49.906         6           52.097         7           53.364         7	<ul> <li>Jeannette Eppley,53</li> <li>Jane McCollister,54</li> <li>Charlotte Pickens,52</li> <li>Ena-Mary Mottinger,51</li> <li>Mancy Lawrence,50</li> </ul>	UP IIT MAC SVY CST TGMB	3:17.977* 3:18.573 3:25.136 3:30.013 3:52.884 4:39.107 5:04.433
60-64 Years Old 1. Frank Seier,61 2. Peg Bichardson,61 3. More Monson,63 4. Pobert Coyle,60 65-69 Years Old	SEAC 1:	38.725* 1 38.725* 2 44.685 3 50.600 4 32.513 5	Joan Osborne,57 Mancy Clark,59 Margaret Geroge,56 Annetta Pfeiffer,55 Louis Jones,56	WASC DCHT P66 FSMC U24 ORH	3:46.816 3:56.248
1. Vinston Kratz,67 2. Oscar Sigrist,65 70-79 Years Old 1. John M. Anderson,70	UN 1: MASC 3:	59.644 1 70.424* 1	5-69 Years Old . Edna Perrce,69 10-79 Years Old . Frances Matkins,74	PYN	5:21.25 <u>8</u> * 5:13.316*
2. Carl Bergman,71	GPSC 3:	11.573			

\* Indicates New Record

EVEN:	T #14. 200 METED EDEEETV		4C M	<b>5</b> 161	NT 414. 900 METER ERFECT		MTN (Cont )
·	<u>T #14: 200 METER FREESTY</u> 9 Years Old	<u>LE - 1</u>	<u>"E.F."</u>		NT #14: 200 METER FREESTY	Lt ~ i	"EN (LONT.)
		01100	0.05 355		54 Years 01d	0.014	0.07 500
-	Joseph Sanders,26 Jay Platt,26	CHSC FLAC	2:06.35F 2:11.168	1. 2.	John Crews,53 Fred Taioli,52	orm Um	2:37.539 2:37.719
		UM	2:11.378	3.	James Edwards,50	NESC	2:41.848
		DDY	2:12.828	4.	Hilliam Baugher,52	UCSC	2:52.749
	William Babcock,25	CMM	2:13.038	5.	Jurgen Schmidt,50	P.YM	2:52.909
		HSC MAA	2:18.608 2:18.682	6. 7.	Robert Acker,52 George Henry,50	MHSY CRY	2:57.026 3:00.861
		LSC	2:21.681	8.	Edward Reed, Sr., 53	NESC	3:04.711
		MESC	2:23.731	9	Robert Bennett, Jr., 51	UN	3:10.752
10.	liachael Paesler,27	UCSC	2:28.913	10.	Max Hastrouck, 52	BLSC	3:16.978
		AMQC	2:29.706	11.	H. P. Horley,51	TGMB	3:41.275
		BVSC	2:32.631	55-	59 Years Old		
	Howard Mainer,29 Pichard Sporte,27	UCSC RYI1	2:38.015 2:43.453		······································	MASC	2:34.287*
		UCSC	2:55.844	1. 2.	Jim Welch,55 A. Donald Pankin,57	ISC	2:53.944
	William "hite,27	DSC	3:03.923	3.	Ashby Harper, 56	MXIM	2:56.731
17.	Albert Klinski,28	SHS	4:06.354	4.	Hamilton Anderson,59	TGMB	3:12.978
30-3	4 Years Old			5.	Charles Poy,59	GSCY	3:45.692
1.	Jack Geoghegan,31	Child	2:10.002*	<u>60-</u>	<u>64 Years 01d</u>		
	Timothy Garton,30	UN	2:10.666	1.	Lloyd Osborne,64	MASC	2:52.637
	John Bergman,31	GPSC	2:13.552	2.	Herbert Howe,61	2041A	3:10.295
	Dennis Brittain,33	MDO	2:14.303	3.	William Loughborough,62		3:19.917
	Keefe Lodwig,30 James Loofbourkow,33	OWS NC	2:15.993 2:19.656	4.	David McAfee,63	DCMT	3:28.128
	Michael Laux,31	CMM	2:22.086	5. 6.	Herbert Laney,60 Les Finnegan,60	un DCMT	3:46.862 3:53.102
	David Flores.30	DRMY	2:24.230			0000	
	Rohert Tesch, 32	BYF	2:24.291	65-	69 Years Old		
	N. James Hyerberg, 31	SC	2:28.779	1.	Harry Jaggers,66	TTYY	3:35.808
	Albert Rhudy,31	NBP	2:31.039	2.	John McGuire,69	SPAC	3:59.070
	James Harris,III,30 Dennis Matuch,31	VP94 IIT	2:33.497 2:36.769	3.	Clifford Brown,67	UCSC	5:22.066
	Pichard Oldham,33	VN	2:37.489	<u>70-</u>	79 Years Old		
	Dick Olsen, 31	PYM	2:38.221	1.	Clarence Poss,73	MMTY	3:24.883*
 16.	William Coar,33	MIM	2:40.589	. 2.	Bill Trask,70	ITSC	3:53.9 02
	Robert Follit,30	DCMT	2:47.807	3.	John Anderson,70	WASC	4:12.952
	Rarry Shay,33	DCMT	2:52.566	4.	Paul Dunakin,72	PYM	5:19.261
	Mark Todd,3° Thomas Bigley,Jr.,34	RYM DSC	2:58.681 Diso.	EVE	TIT #15: 200 MFTEP IND. M	EDLEY	- MOMEN
	19 Years Old			1.	Mancy Breen,29	VPC	3:04.234
		~***	0.03.704	2.	Sandra Verson,25	CPB1	3:10.242
].	Jeffrey Zricker,36 Gaither Posser,39	ZAC MFLA	2:21.724 2:25.886	3.	Susan Schaffer,25	UP! DAC	3:16.462 3:27.600
2. 3.	Bill Robertson, III, 37	GSCY	2:31.537	4. 5.	Marsha Lutz,25 Minifred Krogsrud,27	ORM	3:48.510
4.	Col. Hendrik Gideonse,39		2:32.137				
5.	Hendrik D. Gideonse,36	GCSC	2:34.52+	30-	-34 Years Old		
6.'	Larry Good, 39	LΨ	2:38.162	1.	Millie Bergeron,33	IFLA	3:13.572
7.	Poward Amey,37	RYM	2:46.237	2.		IIT	3:27.144
8.	Phillip Hellmuth,35	AHOC	2:54.290	3. 4.	Sherry Wolf,33 Matalie Clement,34	UN SSC	3:38.568 3:51.917
40-4	14 Years Old						5.01.517
1.	Burwell Jones,40	SSC	2:14.935		-39 Years 01d		
2.	F. Mallie Jeffries,42	Nev	2:29.903	1.	Betsy Jordan,36	SDC	3:12.518*
3.	Mayne Leengran,42 Raoul Garcia,43	NSY ?*FLA	2:31.087 2:31.632	2. 3.	Anne LeMaire,36 Ann Champ,38	MFLA RVC	3:24.903 3:28.491
4. 5.	Alex Gilbert,40	ISC	2:39.116	4.	Glenda Sharp, 37	CRY	3:56.070
6.	Edward Emes, Jr., 44	PCMT	2:52.276	5.	Judy Leppert, 36	PYM	4:12.172
7.	Ken Dawson,42	NYAC	3:05.341	6.	Carcay Dickens,39	ORM	4:23.316
45-	49 Years Old			40-	-44 Years (11d		
1.	Charles Stephanos,45	MESC	2:30,157	1.	Gail Poper,44	RIM	3:06.134*
2.	Poger Franks,46	HAC	2:36.985	2.	Barbara Feeve,43	RP	3:22.556
3.	Perry Pocksell, Jr., 48	MTSC	2:39.778	45-	-49 Years 01d		
4.	Arthur Koblish,49	UCSC	2:40.598 2:44.346		Anne Adams,45	SFAC	3:20.044*
5. 6.	Pobert Harris,46 Robert Maurer,47	OPM STL	2:44.346	1. 2.	June Krauser,47	FLAC	3:25.634
7.	Frank Blair,47	SPER	2:45.715			<b>-</b>	
ė.	James Courter,47	UCSC	2:46.587	<u> 50-</u>	-54 Years Old		
Ω.	Pal Onusseit,49	MESC	2:50.634	1.	Poberta Lawrence,53	UN TTT	4:01.360
	Lou Silverstein,47	YSC	2:57.429	2.	Jeannette Epplev,53 Zada Taft 54	I IT SMM	4:01.501 4:10.434
	Douglas Strong,48 William Earish,46	BGSC IIT	3:03.101 3:03.808	3.	Zada Taft,54	J1:111	-1.10.707
	Hatson Lawrence,45	RYN	3:28.751	<u>55</u> -	-59 Years Old		
	dicates Men Pecord				Viola Thompson,55	P66	4:23.869
	an a			2.	Wildred Anderson, 50	TGMP	4:24.305

ż.

# EVENT #16: 200 METER FREESTYLE - MEN

# 25-29 Years 01d

6. 7. 8. 9. 10. 11. 12.	Raymond Zeason,27 John Flanagan,27 William Babcock,25 Richard Krogsrud,26 Gerry DeLong,26 Fred Hoener,25 Robert Larson,27	WAC BRB FLAC UCSC CESD CNM GRM FLAC UAC BGSCC GPSC RYM	2:27.301 2:31.314 2:32.589 2:33.065 2:35.286 2:35.646 2:36.005 2:39.885 2:40.849 2:45.324 2:56.078 3:11.597
			~ ~~ ~74
5. 6. 7. 8. 9. 10. 11. 12. 13. 14.	Chuck Ogilby,30 Dennis Brittain,33 Hugh Roddin,31 Jack Geoghegan,31 Allan Cartwright,31 Clark Bergman,33 Nils Vikander,31 David Gifford,32 Joe A. Biondi,30 Howard Roberts,Jr.,34 Don Glass,34 Robert Reimers,30 John Miller,30 William Clark,34	GCSC BGSC RYM	2:33.674 2:33.986 2:34.130 2:35.552 2:39.339 2:44.543 2:48.074 2:48.528 2:52.695 2:52.835 2:54.457 3:02.633 3:09.030 3:18.974
	Kenneth Bechtol,30 John Bergman,31	UN GPS	3:32.639 2:31.848
	-		
<u>35-</u> 1.	39 Years Old	UN	2:34.925*
2. 3. 4. 5. 6. 7. 8. 9. 10. 11. 12.	Ray Martin,36 Wally Dobler,39 John Hedici,35 Hilliam Lauer,38 Robert Kamm,35 James Barden,37 Richard Cheadle,35 James Stevens,Jr.,39 Wayland Barber,38	DBR UN GCSC ORM UN STL DCMT JRY CARY DCMT PYM RYM	2:40.489 2:49.918 2:51.286 3:02.696 3:08.621 3:10.289 3:18.590 3:27.611
40-	-44 Years Old		
1. 2. 3. 4. 5. 6. 7. 8. 9.	Robert Kueny,42	WAC KYF NYAC WASC UN UN DGSC ORM UCSC	2:58.647 2:58.910 3:06.804 3:06.860 3:22.078 3:23.172 4:23.640
	-49 Years Old		
1. 2. 3. 4. 5. 6. 7. 8. 9. 10	Paul Hutinger,48 Roger Franks,46 Mark Coughlin,45 Lou Silverstein,47 Joseph Rodgers,45 Jim Forbes,47 Bob Wendt,46 Matson Lawrence,46 Robert Bloebaum,47	UN WAC DCMT YSC DCMT BSC IIT RYM UN PCM	3:26.579

1. James Counsilman,52       BGSC 3:00.133         2. Ray Taft,54       SHM 3:09.481         3. Ray Hakomaki,52       GPSC 3:11.685         4. John Sorman,51       UN 3:15.737         5. Roy Lagaly,51       UN 3:33.727         6. Don Greetham,51       LMY 3:40.440         55-59 Years Old       1.         1. Walt Pfeiffer,59       RSMC 3:20.101         2. Frank Havlicek,55       NWSY 3:27.385         3. Nelson Otis,57       UN 3:28.857         4. Matt Sielski,59       IIT 3:30.332         5. Dave Dutrow,57       GPSA 3:38.450         6. Hamilton Anderson,59       TGMB 3:42.719         7. Bill Grant,59       STL 3:49.561         60-64 Years Old       1.         1. Reg Richardson,61       SBAC 3:41.173         2. William Loughborough,62 OLC 3:52.512       Mel Maxwell,61         4. Gordon Corson,62       MTSC Disg.         65-69 Years Old       1.         1. Andrew Kallunki,69       HST 4:02.130         70-79 Years Old       1.         1. Thomas Cureton,72       UN 4:29.055         EVENT #17: 200 METER MED. RELAY - MOMEN         Section A: 25 Years and Older	EVENT #16: 200 METER FREESTYLE - M 50-54 Years Old	EN (Cont.)
Malt Pfeiffer,59         RSMC         3:20.101           1. Malt Pfeiffer,59         RSMC         3:20.101           2. Frank Havlicek,55         NMSY         3:27.385           3. Nelson Otis,57         UN         3:28.857           4. Matt Sielski,59         IIT         3:30.332           5. Dave Dutrow,57         GPSA         3:38.450           6. Hamilton Anderson,59         TGMB         3:42.719           7. Bill Grant,59         STL         3:49.561           60-64 Years Old         1         Reg Richardson,61         SBAC         3:41.173           2. William Loughborough,62 OLC         3:52.512         Mel Maxwell,61         HBS         Disq.           4. Gordon Corson,62         MTSC         Disq.         65-69 Years Old         1         Andrew Kallunki,69         HST         4:02.130           70-79 Years Old         1         Thomas Cureton,72         UN         4:29.055           EVENT #17: 200 METER MED. RELAY - MOMEN         Section A: 25 Years and Older         100.100         100.100	1. James Counsilman,52BGSC2. Ray Taft,54SNM43. Ray Hakomaki,52GPSC4. John Sorman,51UN5. Roy Lagaly,51UN6. Don Greetham,51LMY	3:09.481 3:11.685 3:15.737 3:33.727
1. Reg Richardson,61SBAC3:41.1732. William Loughborough,62 OLC3:52.5123. Mel Maxwell,61HBSDisq.4. Gordon Corson,62MTSCDisq.65-69 Years Old1.Andrew Kallunki,69HST1. Andrew Kallunki,69HST4:02.13070-79 Years Old1.Thomas Cureton,72UN1. Thomas Cureton,72UN4:29.055EVENT #17: 200 METER MED. RELAY - MOMENSection A: 25 Years and Older	1.Walt Pfeiffer,59RSMC2.Frank Havlicek,55NWSY3.Nelson Otis,57UN4.Matt Sielski,59IIT5.Dave Dutrow,57GPSA6.Hamilton Anderson,59TGMB	3:27.385 3:28.857 3:30.332 3:38.450 3:42.719
1. Andrew Kallunki.69         HST         4:02.130           70-79 Years Old         1.         1.         1.           1. Thomas Cureton.72         UN         4:29.055           EVENT #17: 200 METER MED. RELAY - WOMEN         Section A: 25 Years and Older	1.Reg Richardson,61SBAC2.William Loughborough,62OLC3.Mel Maxwell,61HBS4.Gordon Corson,62MTSC	3:52.512 Disa.
EVENT #17: 200 METER MED. RELAY - WOMEN Section A: 25 Years and Older	1. Andrew Kallunki,69 HST 70-79 Years Old	
2. Ryall Masters (A Team) 2:41.543	EVENT #17: 200 METER MED. RELAY - Section A: 25 Years and Older 1. Connecticut Masters	2:34.167
	Section B: 35 Years and Older 1. Ft. Lauderdale Aquatic Club 2. Oak Ridge Masters 3. Ryall Masters Section C: 45 Years and Older	3:10.782 3:37.020 4:11.741
1. Ft. Lauderdale Aquatic Club3:10.7822. Oak Ridge Masters3:37.0203. Ryall Masters4:11.741	1. D.C. Masters 2. Oak Ridge Masters EVENT #18: 200 METER MED. RELAY	3:16.488 3:48.695
1. Ft. Lauderdale Aquatic Club3:10.7822. Oak Ridge Masters3:37.0203. Ryall Masters4:11.741Section C: 45 Years and Older1. D.C. Masters2. Oak Ridge Masters3:16.4883:48.695	7. Mansfield Athletic Assoc.	2:09.612
1. Ft. Lauderdale Aquatic Club3:10.7822. Oak Ridge Masters3:37.0203. Ryall Masters4:11.741Section C: 45 Years and Older1. D.C. Masters3:16.4882. Oak Ridge Masters3:48.695EVENT #18: 200 METER MED. RELAYSection A: 25 Years and Older1. New York Athletic Club2:00.7422. Univ. of Chicago Swim Club2:01.8273. Connecticut Masters2:04.2524. Ryall Masters (A Team)2:03.4645. Warren YMCA2:09.2527. Mansfield Athletic Assoc.2:09.612	<ol> <li>Dearborn Recreation Swim Clu</li> <li>10. Hasters of Florida</li> <li>11. Greater Columbus Swim Club</li> <li>12. Oak Ridge Masters (A Team)</li> <li>13. Univ. of Chicago Swim Club (</li> <li>14. Bloomington Gatorade Swim Cl</li> <li>15. Ryall Masters (B Team)</li> </ol>	b 2:10.589 2:10.855 2:11.244 2:13.447 B)2:17.163 ub2:19.612 2:24.083
1. Ft. Lauderdale Aquatic Club3:10.7822. Oak Ridge Masters3:37.0203. Ryall Masters4:11.741Section C: 45 Years and Older1. D.C. Masters3:16.4882. Oak Ridge Masters3:16.4882. Oak Ridge Masters3:48.695EVENT #18: 200 METER MED. RELAYSection A: 25 Years and Older1. New York Athletic Club2:00.7422. Univ. of Chicago Swim Club2:01.8273. Connecticut Masters2:04.2524. Ryall Masters (A Team)2:03.4046. Vanderbilt Masters Swim Team2:09.2527. Mansfield Athletic Assoc.2:09.6128. St. Petersburg Rec. Dept.2:10.2129. Dearborn Recreation Swim Club2:10.88511. Greater Columbus Swim Club2:11.24412. Oak Ridge Masters (A Team)2:13.44713. Univ. of Chicago Swim Club2:13.44714. Bloomington Gatorade Swim Club (B)2:17.16314. Bloomington Gatorade Swim Club2:19.612	to. Donner owna crub	******

EVENT #18: 200 METER MED. RELAY -MEN (Cont.) 35 Years and Older Greater Columbus Swim Club 2:14.734\* 1. D.C. Masters 2:17.828 2. Pyall Hasters (A Team) 2:24.344 3. St. Louis Metro Masters 2:24.948 4. New York Athletic Club 2:26.205 5. 6. San Diego County Swim Masters 2:28.462 Oak Ridge Masters 2:32.782 7. 8. Ryall Masters (B Team) 2:35.659 2:48.559 9. Bloomington Gatorade Swim C. 45 Years and Older 1. New England Masters Swim Club 2:17.517\* Tosa Swim Club 2:19.414 2. Univ. of Chicago Swim Club 2:29.045 3. Oak Ridge Hasters 4. 2:36.875 Illinois Institute Masters 2:38.510 5. D.C. Masters 2:50.880 6. 3:34.032 7. Pyall Masters EVENT SP: 200 METER MIXED FREESTYLE REL. 25 Years and Older 1. Connecticut Masters Swim Club 1:58.762\* 2. D.C. Masters (A Team) 2:02.611 Ryall Masters (A Team) 2:03.176 3. 4. Univ. of Chicago Swim Club (A) 2:06.411 Masters of Florida 2:07.041 5. 2:09.077 New England Masters S.C. 6. 2:09.603 D.C. Masters (B Team) 7. Ft. Lauderdale Aquatic Club(A) 2:10.237 8. Ryall Masters (B Team) 2:12.430 10. Connecticut Masters S.C. (B) 2:19.750 11. Oak Ridge Masters (A Team) 12. Pyall Masters (C Team) 2:21.561 2:22.647 13. Cedar Rapids Masters 2:23.437 14. Univ. of Chicago Swim Club (B) 2:25.200 15. Ryall Masters (D Team) 16. Ryall Masters (E Team) 2:34.737 3:43.842 17. Shabbona Sharks Swim Club 4:06.584 EVENT #19: 100 METER BACKSTROKE - MOMEN 25-29 Years Old Jane Hardy,29 1. CPP1 1:27.902 UCSC 1:27.998 Alice Sigler,26 2. UM! 1:30.757 Susan Schaffer,25 3. Sue Sporte,25 PYM 1:32.479 4. Nancy Stupka,26 RYM 1:39.644 5. Eleanor Jordan,28 1:44.004 HM 6. Margaret Borowski,26 1:48.202 UM 7. 30-34 Years 01d MFLA 1:29.682 Millie Bergeron,33 1. 1:42.375 Jane Hanson,33 ACC 2. UCSC 1:48.025 3. Sandy Brown,30 Marie Kelleher,33 DCMT 1:48.307 4. STL 1:58.153 5. Paulette Hinton.30 Carol O'Hara, 32 2:05.216 ACC 6. **ORM** 2:05.564 Nary Fell,31 7. 2:44.741 8. Marie Knutsson,31 RY11 35-39 Years 01d Betsy Jordan,36 1:21.326\* SDC 1. Colette Pirie,36 DCMT 1:40.263 2. 1:47.980 Dorothy Gates,37 DCMT 3. 2:08.475 ORM Marcay Dickens, 39 4. 40-44 Years 01d 1:29.196 RP Barbara Reeve,43 1. 1:36.407 UN Joy Kenny,41 2. ACC 1:44.374 Jane Huber,40 3. 1:46.981 Judy Chadima,43 CRY 4. DCIT 2:04.733 Joan Sullivan,40 5.

\*Indicates New Record

Mary Bernat	PYM	2:08.867
Carol Pobinson,43	SY	2:09.019
Patti Hutinger,40	UN	2:28.599
Dot Murray,43	FLAC	2:31.815
9 Years Old		
	BUY	1:32.934*
		1:34.255*
Doyce Krygler,45		1:53,299 2:00,870
Gladys Olsen.47		2:24.991
Elleen Schappel.46		2:36.378
Rose Conrad, 46	SHS	2:36.677
<u>64 Years Old</u>		
Zada Taft,54	SMM	1:46.396
Helen Hummer,54		1:47.786
Betty Meison, 54		2:01.841
		2:11.387 2:15.959
	RIH	2:10.909
	066	1:55.220
		2:06.852
		2:14.783
Barbara Lyon,55	ORM	2:37.115
59 Years Old		
Edna Perrce,69	RYM	3:14.911
79 Years Old		
Frances Watkins,74	UCSC	3:05.\$26*
	TROKE -	MEN
Paul Hebert, Jr., 27		1:07.862
Gregory Gush,25		1:08.549 1:08.882
Charles Lugan, 27		
Crain Jorgensen 25		1:10.580
Larry Chase 25	ZAC	1:10.587
Robert Bruns, 25	CNM	1:12.599
Richard Krogsrud,26	ORM	1:13.082
John Hebb,28		1:14.374
Michael Paester, 2/	ULSU	1:15.616 1:16.438
		1:16.669
Jeffry Knuckles.26		1:19.218
	UCSC	1:22.794
	UCSC	1:26.113
	PYM	1:31.467
	RYM	1:43.438
	2 181	1.00 522
		1:09.522
	HBS	1:12.783
	GPSC	1:12.841
Allan Cartwright,31	UN	1:13.052
Hugh Roddin,3]	DBR	1:13.361
	NC	1:14.834
		1:15.692
	FYA	1:19.493
David Gifford,32	111	1.23.000
	Patti Hutinger,40 Dot Murray,43 9 Years Old Bobbi Turcotte,46 Patricia Clinton,45 Joyce Krygier,45 Roberta Smith,49 Gladys Olsen,47 Elleen Schappel.46 Rose Conrad,46 64 Years Old Zada Taft,54 Helen Hummer,54 Betty Melson,54 Margery Oldfield,50 Mancy Lawrence,50 69 Years Old Edna Perrce,69 79 Years Old Frances Watkins,74 WT #20: 100 METER BACKS 29 Years Old Frances Watkins,74 WT #20: 100 METER BACKS 29 Years Old Paul Hebert,Jr.,27 Gregory Gush,25 Charles Pugan,27 Raymond Zeason,27 Craig Jorgensen,25 Larry Chase,25 Robert Bruns,25 Richard Krogsrud,26 John Hebb,28 Michael Paesler,27 Robert Larson,27 Bob Gibson,25 Jeffry Knuckles,26 George Perry,26 Ross Lambert,Jr.,29 Fichard Sporte,27 Mark Ansbro,29 34 Years Old Chuck Ogilby,30 Jon Heimann,31 Pete Maxwell,30 Clark Bergman,33 Allan Cartwright,31 Hugh Roddin,3] James Loofboutrow,33 Peter Betzer,31 Nils Vikander,31	Patti Hutinger,40UNDot Murray,43FLAC9 Years OldBobbi Turcotte,46BUYPatricia Clinton,45ACCJoyce Krygier,45MSCRoberta Smith,49ORMGladys Olsen,47SHSElleen Schappel.46ORMRose Conrad,46SHS34 Years OldZada Taft,54Zada Taft,54SMMHelen Hummer,54DCMTBetty Melson,54RYMMargery Oldfield,50TGMBNancy Lawrence,50RYM39 Years OldMargaret George,56P66Annetta Pfeiffer,55Nancy Clark,59DCMTBarbara Lyon,55ORM59 Years OldEdna Perrce,69Frances Matkins,74UCSCVT #20: 100 METER BACKSTROKE -29 Years OldPaul Hebert,Jr.,27BRBGregory Gush,25HYACCharles Pugan,27SPACCharles Pugan,27SPACCharles Pugan,27SPACCraig Jorgensen,25IITLarry Chase,25ZACRobert Bruns,25CNMRichard Krogsrud,26ORMJohn Hebb,28CYMitchael Paesler,27UCSCRobert Larson,27BGSCBob Gibson,25FYAJeffry Knuckles,26BNSCGeorge Perry,26UCSCRobert Larson,27PCSCRobert Larson,27PYMJark Ansbro,29RYM34 Years OldUNChuck Ogilby,30UNJohn Heimann,31

EVENT #20: 100 METER BACKSTR	0KE - 1	MEN (Cont.)	EVENT #21: 50 METER FREESTYLI	<u>= - 1401</u>	<u>1EN</u>
35-39 Years 01d			<u>25-29 Years 01d</u>		
1. David McIntyre,39	ыN	1:09.412*	1. Anne Grams, 26	VNIT	29.892
2. Ray Martin,36	DBR	1:14.501	2. Irene David,29	RYM	32.192
3. Larry Good, 39	UM	1:18.992		VBC	32.202
4. John Risher,37	SPAC	1:19.629		UCSC	33.493
5. Jay Lehr, 36	GCSC	1:20.797			33.606
6. Charles Teas,35	TGMB	1:23.023		DCMT	34.740
7. Larry Fruehling,35	CRY Rym	1:23.949		un Ucsc	36.169 38.739
8. Ted Tilton,39	6414	1.31.925		UN	29.364
<u>40-44 Years 01d</u>				RYM	43.838
1. Burwell Jones,40	SSC	1:10.679*		UN	48.618
2. Bill Clinton,41	WAC	1:14.133*		CJAC	57.185
3. Kenneth Rooney,41	NYAC	1:26.391	•		
4. Kenneth Kimball,42	SDC	1:26.821	<u>30-34 Years Old</u>		
5. Elmer Korbai,43	RYM	1:31.165		MAC	31.536
6. Ken Dawson,42	MYAC	1:35.782		DCMT	32.563
7. Selwyn Becker,44	UCSC	1:47.659		CRY	36.531
8. Bill Vendl,41	UCSC	1:50.268		UN	37.119
9. John Johnson,40	ORM	2:04.985		UCSC DBR	38.937 39.776
45-49 Years 01d				ACC	40.328
1. Paul Hutinger,48	UN	1:16.789	•••••••	DCMT	40.951
2. Roger Franks,46	HAC	1:19.089		STL	55.098
3. Howard Patterson,45	UN	1:22.418			
4. Bob White,46	WTSC	1:23.396	<u>35-39 Years Old</u>		
5. Robert Bloebaum47	UN	1:28.424	1. Virginia Stephanos,35	NESC	32.670
6. Benjamin Wright,47	UCSC	1:31.685	2. Dorothy Gates, 37	DCMT	33.977
7. John Scott,45	UN	1:32.362	3. Ann Champ,38	RVC	34.098
8. Frank Blair,47	SMM	1:36.842	4. Margaret Heineman, 36	UN	34.244
9. Daniel Sullivan,46	MNTY	1:38.762	5. Jane Thornburg, 35	TGMW	34.325
10. Bob Wendt,46	IIT	1:44.336	6. Anne LeMaire, 36	MFLA	35.443
11. John Killeen,48	SM11	1:49.331	7. Jean Garbus, 39	LVBR	35.572
50-54 Years 01d			8. Judy Leppert,36	RYM	36.038
1. Ray Taft,54	SHE	1:21.909	40-44 Years 01d		
2. James Edwards,50	NESC	1:28.844	1. Betty Brey,41	DCMT	32.838*
3. Whitney Pearson,52	IIT	1:31.077	2. Cynthia Bruce,43	FLAC	35.651
4. George Henry, 50	CRY	1:31.497	3. Elizabeth Middleton,41	UN	36.688
5. Roy Lagaly,51	UN:	1:32.778	4. Ann Wheeler,40	NESC	37.803
6. Albert Hirsch,53	NWSY	1:37.696	5. Penny Timmerman,40	SY	39.997
7. Don Greetham, 51	LMY	1:39.543	6. Mary Bernat,41	RYM	43.639
8. H.P. Worley,51	TGMB	1:49.968 1:52.384	7. Judith Cody,41	IIT	1:19.374
9. Max Hasbrouck,52 10. Luis Valle,50	SHS	2:10.679	45-49 Years 01d		
11. Hilliam Johnston,53	DCMT	2:21.582	1. Anne Adams,45	SFAC	34.833
12. William Sand,52	RYM	2:39.950	2. Patricia Clinton,45	ACC	35,301
· · · · · · · · · · · · · · · · · · ·			3. Hary Ann Meekins,47	FLAC	36.202
<u>55-59 Years Old</u>			4. Bobbi Turcotte,46	BUY	38.469
<ol> <li>John McKenzie,56</li> </ol>	SFAC		5. Joyce Krybier,45	HSC	42:925
2. Dave Dutrow, 57	GPSA		C. Roberta Smith,49	ORY	45.085
3. Nelson Otis,57	UN	1:36.384	7. Johanna Goehring,46	UN	45.925 47.119
4. Walter Wells,55	SMI1	1:46.106 2:11.596	8. Joanita Reed,46	un Shs	54.539
5. Ridrand Lyn,57	ORM	2111.050	9, Gladys Olsen,47 10. Aase Brynestad,45	ORI4	59.543
60-64 Years 01d			11. Rose A. Conrad,46	SHS	1:04.297
1. Lawrence Smith,61	NESC	1:25.021			
2. Gordon Corson.62	MTSC		50-54 Years 01d		
3. Robert Coyle,60	MNTY	1:44.280	<ol> <li>Jane McCollister,54</li> </ol>	MAC	39.782
4. Sidney Weinberg, Jr., 60	WESY	1:45.004	2. Charlotte Pickens,52	SVY	40.477
5. Les Finnegan,60	DCMT	1:53.802	3. Geri Orosco,50	SMM	43.503
65-69 Years 01d			4. Mary Worley,50	TGMB	56.656
-		1.40.003+	5. Jacquetta Shaw,54	YHSC	56.944
1. Oscar Sigrist,65	UNUCSC	1:40.983*	55-59 Years 01d		
2. Clifford Brown,67	0030	. 2.30.402		MASC	39.976*
70-79 Years 01d			1. Joan Osborne,5/ 2. Mancy Clark,59	DCMT	40.978*
1. Thomas Cureton,72	UN	1:54.574*	3. Viola Thompson,55	P66	44.540
2. Paul Dunakin,72	RYM	3:07.072	4. Louise Jones,56	UM	48,357
			5. Barbara Lyon, 55	OPM	53.720
			6. Patricia Matthieson, 57	SMM	55.719 57.878
			7. Janet Meservey,58	ORM	. 37 . 070

\*Indicates New Record

EVENT #21: 50 METER FREE - WOMEN (Cont) EVENT #22: 50 METER FREESTYLE - MEN (Cont					
65-59 Years 01d			40-44 Years 01d		
1. Edna Perrce,69	PY11	1:10.579	1. Jerry Zwirn,40	NYAC	29.303
EVENT #22: 50 METER FPEESTYL	E - 11	<u>IN</u>	2. Raoul Garcia,43	MFLA	30.054
25-29 Years 01d			3. Edward Emes, Jr., 44 4. Alfonso Allen, 43	DCMT DCMT	30.240 30.452
	JKi¥	25.686*	5. Kenneth Kimball,42	SDC	30.516
2. Kenneth Krueger,27	SFAC	26.259	6. Ed Schelonka,41	UN	30.596
	YHSC	26.376	7. Jack Springer,43 8. Ben Rue,43	IAC RYM	31.739 31.898
	LA MYAC	26.450 26.570	9. Keith Crompton,41	GCSC	33.148
	MAA	26.982	45-49 Years 01d		
7. Allan Hachtel,26	LVBR	27.166		1000	00 700
8. James Steen, 25	1AA	27.205	<ol> <li>Perry Rockwell, Jr., 48</li> <li>Poy Stickney, 46</li> </ol>	NTSC GCSC	29.769 29.914
9. David Meyerberg,26 10. David Havill,27	MY.AC Hy	27.382 27.559	3. Ted Haartz,45	NESC	30.253
11. John Scheda,27	UCSC	27.602	4. Bob White,46	MTSC	30.502
12. John Sho11,26	UCSC	27.646	5. Erv Straub,49	MTSC	30.528
13. Daniel Whiteley, Jr., 28	UN	27.951	<ol> <li>Arthur Koblish,49</li> <li>James Courter,47</li> </ol>	UCSC	30.859 31.083
14. Craig Jorgensen,25 15. Michael Hamilton,29	IIT LSC	28.062 28.087	8. Sanford Bickey, III, 47	ISC	31.214
16. John Flanagan,27	CESD	28.104	9. Robert Maurer,47	STL	33.551
17. Richard Reynolds,26	ORM	28,935	10. William Marshall,47	ORM	33.626
18. Charles Ahearn, Jr., 26	BVSC	29,111	11. Robert Bloebaum,47 12. John Gallaher,44	UN STL	35.932 36.323
19. Michael Pearl.25	MFLA BNSC	29.193 29.267	13. John Killeen,48	SMM	36.774
20. Kenneth McBeath,27 21. Bob Gibson,25	FYA	29.340	14. Don Bresnahan,46	PCH	36.921
22. Jeffry Knuckles,26	ENSC	29.963	50-54 Years Old		
23. William Watt,25	RYI1	35.479		GPSC	29.431
24. Albert Klinski,28	SHS	40.005	1. Ray Hakomaki,52 2. Hilliam Baugher,52	UCSC	31.298
30-34 Years 01d			3. Whitney Pearson,52	IIT	31.396
1. Timothy Garton,30	UM	26.238	4. George Wussow,50	WTSC	31.414
2. Keefe Lodwig,30	OWS	26.693	5. Thomas Cloyes,51	NOY IIT	31.779 32.063
3. Richard Girdler, 33	NYAC	26.724	6. Morris Eppley,51 7. Edward Reed,Sr.,53	NESC	32.116
4. Richard Oldham,33 5. James Spreitzer,31	VNIA UCSC	26.949 27.065	8. Robert Acker,52	MMSY	32.179
6. James Loofboutrow,33	NC	27.647	9. Fred Taioli,52	IN IN	32.264
7. John Craciun,30	WΥ	28.011	10. Arnold Heinsohn,52 11. Jurgen Schmidt,50	GPSC RYM	32.511 32.676
8. Robert Tesch, 32	BYF	28.227	12. George Henry,50	CRY	32.799
9. Cleve Carney,34 10. Trent Toensing,34	RYN DBP	28.278 28.338	13. Robert Bennett, Jr., 51	UN!	32.960
11. Thomas Lisco, 34	UCSC	28.433	14. Robert Schein,54	IIT	33.434 37.491
12. Howard Roberts, Jr., 34	ISC	28.445	15. William Johnston,53 16. Luis Valle,50	DCMT	47.942
13. Albert Rhudy,31	DBR	28.579 28.890		000	
<pre>14. Robert Follit,30 15. N. James Nyerberg,31</pre>	DCMT SC	28.943	55-59 Years 01d		00 <b>7</b> 42+
16. Dick Olsen,31	RYM	29.068	1. Jim Helch,55	WASC Mesy	30.743* 31.484
17. Charles Lindsay,34	Maa	29.724	2. Frank Havlicek,55 3. Lynn Surles,56	UN	31.889
18. Joseph Stocker, 33	OWS	29.520 30.898	4. Pill Grant,59	STL	32.060
19. Robert Reimers,30 20. Hark Todd,30	GCSC RYM	31.234	5. John McKenzie,56	SFAC	33.253
21. Randy Wortman, 32	WRSC	41.964	6. Ashby Harper,56	NMXE1	33.863
35-39 Years 01d			7. Matt Sielski,59 8. Charles Roy,59	IIT GSCY	34.096 36.951
		27.049	9. Merle Lawrence, 57	UP!	42.793
<ol> <li>Col. Hendrik Gideonse,39</li> <li>Gaither Posser,49</li> </ol>	TIFLA	27,958	10. Frank Clark, 57	DCI1T	42.826
3. Wally Dobler, 39	UM	28.035	11. Pobert Schmidt,55	PYM	1:00.804
4. Hendrik D. Gideonse,36	GCSC	28.283	<u>60-64 Years 01</u> d		
5. Jeffrey Zwicker, 36	ZAC	28.395	1. Reg Richardson,61	SBAC	33.213
6. Bill Poberson,III,37 7. James Barden,37	GSCY STL	29.061 29.731	2. Mel Maxwell,61	HBS	33.451
7. James Barden,37 8. William Lauer,38	ORI	39.838	3. Lloyd Osborne,64	MASC	34.004 35.523
9. Richard Rahe,37	SDC	30.091	4. Gordon Corson,62 5. Edmund Brown,60	UN	37.848
10. Charles Teas,35	TGMB	30.751	6. David McAfee,63	DCM	37.926
11. Hayland Barber,38 12. Richard Cheadle,35	CARY DCMT	30.770 31.012	7. Harold Burns,63	11 <b>AA</b>	48.766
13. Howard Amey, 37	PY:1	31.056	65-69 Years 01d		
14. Jay Lehr,36	GCSC		1. John McGuire,69	SPAC	38,070
15. Phillip Hellmuth,35	AHOC		2. Harry Jaggers,66	MVY	39.293
16. Fred Bresnahan,38 17. James Kirts,38	UM DSC	31.617 31.930	3. Arthur Paesler,68	UCSC	1:19.918
17. James Kirks, 30 18. Richard Bresnahan, 37	UN	32.854	4. Frank Desimone,67	SHS	1:22.125
19. Robert Snedeker, 39	UE	34.717			
20. Albert Perez,39	NRSC UN	34.855 35.167	*Indicates Peu Record		
21. John Spranuth, 39	-517	STATE 1111			

•

•

EVENT #22: 50 METER FREE - MEN (Cont.) 70-79 Years 01d

30-34 Years 01d Clarence Ross,73 MNTY 37.524\* 1. 1. MASC 38.565 John Anderson,70 2. 2. 3. Bill Trask,70 MTSC 44.084 3. 4. EVENT #23: 200 METER BREASTSTROKE- WOMEN 5. 25-29 Years 01d 6. 7. Sandra Myerson,25 CNM 3:22.213 1. 8. 3:23.434 2. Christie Slimak,25 CNM 9. Susan Schaffer,25 3:46.847 UN 3. 10. UCSC 4:12.606 Jane St. Clair,27 4. 11. 5. Winifred Krogsrud, 27 ORM4 4:17.912 30-34 Years 01d 1. Jean Wisniewski,32 IIT 3:39.184 1. Janet Smith, 34 3:41.114 2. CST 2. CRY 3:58.769 3. Cherie Gothe,30 3. 4. Natalie Clement.34 SSC 3:59.802 4. Beth Gabriel,34 RYM 4:00.492 5. 5. 4:01.435 Jane Hanson,33 ACC 6. 6. 4:01.521 7. Carol Rhudy, 30 DBR 7. 35-39 Years 01d 8. 9 3:32.843 1. Anne LeMaire, 36 MFLA 10. UN 3:40.617 Margaret Heineman,36 2. Ann Champ, 38 RVC 3:46.186 3. Glenda Sharp,37 CRY 3:47.615 Δ. LVBR 4:16.674 5. Barbara Boyle,37 40-44 Years 01d 1. 2. 3:30.646\* 1. Gail Roper,44 **DMM** 3. Rita-Al Jones,40 SY 4:04.814 2. 4. Lisa Bogatko,43 SVY 4:10.190 3. 5. 4:10.374 Rexene Ashford,42 ACC 4. 6. 45-49 Years 01d 7. 8. SFAC 3:45.810 Anne Adams,45 1. 9. 4:10.950 Joanita Reed,46 UN 2. 10. Aase Brynestad,45 Gladys Olsen47 ORM 4:36.173 3. 4:42.970 SHS 4. ORM 5:10.638 Elleen Schappel,46 5. Э. 50-54 Years 01d 2. 3. DCMT 4:06.405\* 1. Minna Hamner,50 Δ. Geri Orosco,50 4:10.438\* SMM 2. 5. ORM 4:18.643 3. Lilliam Kyte,51 6. Elsa de Sagasti,51 DCMIT 4:25.492 4. 7. Margery Oldfield,50 5:09.756 TGMB 5. 8. 55-59 Years 01d ORM 4:51.500 Janet Meserrey, 58 1. 1. Lorraine Peterson,55 UM 5:23.242 2. Patricia Matthieson,57 SIM Disq. 3. 3. EVENT #24: 200 METER BREASTSTROKE - MEN 4. 5. 25-29 Years 01d WAC 2:48.572 Elam Hitchner,26 1. 2:52.215 Robert Husson, 28 DCMT 1. 2. VBC 2:52.254 Michael Cohen27 2. 3. 2:56.409 Robert B. Corris,28 UN 3. 4. 3:00.552 FLAC Jay Platt,26 4. 5. 3:00.828 John Weinbrecht,25 DSC 5. 6. 3:02.425 Terry Palmer,28 VNN 7. Phillip Whitten29 CMM 8.

GCSC

GPSC

VMM

Stephen Rabinovitch, 30 MFLA 2:50.853 3:01.266 Patrick Barry,30 IIN Nils Vikander,31 FYA 3:01.912 3:02.274 BGSC John Miller,30 George Runciman,31 SWP 3:04.850 Joe Biondi,30 SPAC 3:08.289 3:08.852 Howard Roberts, Jr., 34 ISC 3:09.562 John Goetz,30 UN BGSC 3:12.253 Don Glass, 34 3:14.948 Joseph Stocker,33 OWS 3:23.276 Kenneth Bechtol,30 UN GCSC 3:27.627 12. Robert Reimers, 30 35-39 Years 01d GCSC 3:03.318\* John Medici,35 DAC 3:03.611 Bob Patten,39 DCMT 3:06.174 Meredith Smith, 37 3:20.287 Richard Rahe,37 SDC Robert Kamm,35 UM 3:27,432 RYM 3:31.840 Bill English,35 3:32.361 Julius Siewert,37 RYM DCMT 3:40.248 Dale Petranecki,38 3:53.816 RYM Ronald Scheidelman, 38 James Harvey Kirts,38 DSC 3:56.062 3:56.260 11. Francis Dwan,38 RYM Disa. 12. James Stevens, J4., 39 JRY 40-44 Years 01d KYF 3:02.140\* Robert Kueny,42 3:18.182 Jurgen Nebelung,44 CNM Alex Gilbert,40 ISC 3:23.738 3:26.331 UN John Bauman,43 3:27.447 BGSC Fred Lurie,42 R.V. Schumacher,43 SDC 3:27.673 3:37.222 NYAC Al Stein,44 3:40.006 John Gallaher,44 STL 3:48.880 John Johnson,40 ORM 3:50.509 Ben Rue,43 RYM 45-49 Years 01d Ted Haartz,45 NESC 3:11.892 Roy STickney,46 GCSC 3:14.151 3:21.558 Ransom Arthur, 47 SDC Mark Coughlin,45 DCMT 3:25.377 UN 3:26.439 Gerald Williams45 3:34.093 Dick Mesirov,46 UN Jim Forbes,47 BSC 3:36.966 BGSC 3:40.519 Douglas Strong,48 50-54 Years BGSC 3:18,925 James Counsilman,52 3:27.831 UM John Sorman,51 Ray Hakomaki, 52 GPSC 3:31.690 Thomas Cloyes, 51 NOY 3:44.897 4:57.298 Robert McDermott, 50 CST 55-59 Years 01d Walt Pfeiffer,59 RSMC 3:37.411 3:41.443 SMM Walter WElls,55 3:52.296 Bertram Sprofkin,56 MM 4:03.462 A. Donald Rankin, 57 ISC 4:06.978 ORM Richard Lyon, 57 60-64 Years 01d 3:02.862 3:47.049 UN 3:05.242 Frank Meier,61 1. 3:07.202 UCSC 4:01.152 Nore Monson,63 2. Hilliam Loughborough,62 OLC 4:04.288 3:09.769 3. MNTY 5:44.662 Robert Coyle,60 4.

EVENT #24: 200 METER BREASTSTROKE-MEN (Cont.)

\*Indicates New Record

Wayne Thomas, 26

10. William King, Jr., 28

11. Miles Chedekel,25

				-		
~~	ENT #24: 200 METER BREASTS	TROKE-	MEN (Cont.)	EVENT #26: 100 MCTER BUTTE	RFLY -	MEN (Co
65-	-69 Years Old			40-44 Years 01d		
1.	Minston Kratz,67	SBAC	4:11.999*	1. Bill Clinton,41	WAC	1.15 2
2.	Oscar Sigrist,65	UN	4:35.588	2. Ed Schelonka,41	UN	1:15.3
<u>70-</u>	79 Years 01d			3. Arthur Melch,40	WASC	1:19.6
1.	Paul Dunakin,72	RYI1	9:29.076	4. Alex Gilbert,40	ISC	1:20.8
				5. John Bauman,43 6 Edward Emes,Jr.,44	un D <b>c</b> Mt	1:27.7
EVE	INT #25: 100 METER BUTTER	FLY -	NOMEN	7. R.V. Schumacher,43	SDC	1:28.0
25-	29 Years Old			8. Alfonso Allen,43	DCMT	1:32.9
٦.	Irene David,29	RYM	1:23.298	9. Elmer Korbai,43	RY11	1:40.0
2.	Mancy Breen, 29	VBC	1:26.412	45-49 Years 01d		
3.	Marsha Lutz,25	DAC	1:33.243	1. Hal Onusseit.49	NESC	1:19.6
<u> 30-</u>	34 Years 01d			2. Perry Rockwell, Jr., 48	WTSC	1:19,7
1.	Millie Bergeron,33	MFLA	1:27.647	3. Paul Hutinger,48	UN	1:22.1
2.	Sherry Wolf	UM	1:36.158	4. Lou Silverstein,47 5. Jim Forbes,47	YSC BSC	1:41.9
35-	39 Years Old			6. Bob Wendt,46	IIT	1:51.2
1.	Betsy Jordan, 36	SDC	1:30.872	7. Hatson Lawrence,45	PYT	1:54.7
2.	Ann Champ	RVC	1:40.942	8. Ladislaus Ruzsa,49	PCI4	2:26.2
	44 Years 01d		· · · · · · · · · · · · · · · · · · ·	50-54 Years 01d		
			1.01.7	1. Ray Frank Taft,54	SMIA	1:27.0
1. 2.	Betty Brey,41 Cynthia Bruce,43	DCMT FLAC	1:31.155	2. John Sorman,51	UM	1:28.9
		CLAU	1.00.201	3. Roy Lagaly,51	UM	1:46.5
	49 Years 01d		<i>*</i>	4. Don Greetham,51 5. Max Hasbrouck,52	LINY Blsc	1:51.6
1.	June Krauser,47	FLAC	1:33.920*		5636	4.14.2
<u>50-</u>	54 Years 01d			55-59 Years 01d		
1.	Zada Taft,54	SMM	2:03.392*	1. Halt Pfeiffer,59	PSMC SMP4	1:30.8
2.	Jeannette Eppley,53	IIT	2:07.919	2. Mater Wells,55 3. Bill Grant,59	SMM STL	1:51.0
3.	Roberta Lawrence,53	UM	2:11.816	60-64 Years 01d		• • • • • • • • • • • • • • • • • • •
EVE	NT #26: 100 METER BUTTER	FLY -	MEN.	and the second	0.010	0.00
<u>25-</u>	29 Years Old			1. Milliam Loughborough,6		2:09.7
1.	John Lindley,27	UN	1:01.265	EVENT #27: 400 METER FREES	IYLE -	MAMEN
2.	Paul Hebert, Jr., 27	BRB	1:03.493	25-29 Years 01d		
3. 4.	John Flanagan,27 James Edwards,III,26	CESD JI1Y	1:04.038	1. Anne Grams, 26	MEIV	5:20.6
<del>4</del> . 5.	Gerry DeLong, 26	FLAC	1:05.066	2. Susan Shephard, 29	DCMT	6:10.0
6.	Kenneth Krueger,27	SFAC	1:05.274	3. Christie Slimak,25 4. Marsha Lutz,25	CNM DAC	6:22.4
7.	John Stroup,26	DDY	1:06.436	5. Anita Rangarber,26	UN	6:41.5
8. 9.	Larry Chase,25 David Nyerberg,26	ZAC Nyac	1:08.030	6. Jane Hardy,29	CNM	5:43.9
	George Perry, 26	UCSC	1:10.792	7. Kathryn Larson,28	BGSC	6:58.2
11.	Ronald Jones, 26	RYM	1:11.488	<u>30-34 Years 01d</u>		
12.	Craig Jorgensen,26	IIT	1:13.370	1. Nancy Ridout,31	MAC	5:43.4
13.	Fred Hoener,25 Miles Chedekel,25	UAC GPSC	1:13.824 1:19.222	2. Janet Smith,34	CST	6:08.6
		ar 36	1.17.666	3. Mancy Kirkendal1,30	DCMT	6:11.2
	34 Years Old			4. Jean Misniewski,32 5. Sandy Brown,30	IIT UCSC	6:40.7
1.	Jack Geoghegan,31	CNIT	1:04.833	6. Marie Knutsson,31		10:34.3
2.	John Bergman,31 Philip Goode,30	GPSC	1:06.273	35-39 Years 01d		
<b>.</b> .	Fichael Laux,31	CJAC CNI1	1:08.535		TOM	6.20 4
		DBP	1:08,577	<ol> <li>Jane Thornburg,35</li> <li>Judy Leppert,36</li> </ol>	TGNM RYI1	6:30.6 7:29.4
4. 5.	Hugh Roddin,31			3. Glenda Sharp, 37	CRY	8:03.7
4. 5. <b>6</b> .	Robert Tesch,32	BYF	1:08.868	4. Marcay, Dickens, 39	ORI1	8:16.9
4. 5. 6. 7.	Robert Tesch,32 Dennis Brittain,33	14 <b>DO</b>	1:09.969			
4. 5. 6. 7. 8.	Robert Tesch,32 Dennis Brittain,33 Lewis Brumm,31	HDO UCSC	1:09.969 1:11.733	5. Mita Glass,39	BGSC	8:22.7
4. 5. 6. 7.	Robert Tesch,32 Dennis Brittain,33	14 <b>DO</b>	1:09.969	5. Nita Glass,39 <u>40-44 Years Old</u>		
4. 5. 6. 7. 8. 9.	Robert Tesch,32 Dennis Brittain,33 Lewis Brumm,31	HDO UCSC	1:09.969 1:11.733	40-44 Years 01d		
4. 5. 6. 7. 8. 9.	Robert Tesch,32 Dennis Brittain,33 Lewis Brumm,31 Milliam Clark,34	HDO UCSC	1:09.969 1:11.733	<u>40-44 Years Old</u> 1. Gail Poper,44 2. Barbara Reeve,43	BGSC PNT RP	8:22.7 5:53.4 6:37.4
4. 5. 6. 7. 8. 9. <u>35-</u> 1. 2.	Robert Tesch,32 Dennis Brittain,33 Lewis Brumm,31 Pilliam Clark,34 <u>39 Years Old</u> David McIntyre,39 Mally Dobler,39	MDO UCSC RYM UN UN	1:09.969 1:11.733 1:21.376 1:07.522* 1:14.020	40-44 Years Old 1. Gail Poper,44 2. Barbara Reeve,43 3. Ann Mheeler,40	BGSC PNM RP PESC	8:22.7 5:53.4 6:37.4 6:59.7
4. 5. 6. 7. 8. 9. <u>35-</u> 1. 2. 3.	Robert Tesch,32 Dennis Brittain,33 Lewis Brumm,31 Pilliam Clark,34 <u>39 Years Old</u> David McIntyre,39 Mally Dobler,39 Col. Hendrik Gideonse,39	MDO UCSC RY:4	1:09.969 1:11.733 1:21.376 1:07.522* 1:14.020 1:14.408	<u>40-44 Years Old</u> 1. Gail Poper,44 2. Barbara Reeve,43 3. Ann Wheeler,40 4. Penny Timmerman,40	BGSC PMT RP PESC SY	8:22.7 5:53.4 6:37.4 6:59.7 7:02.0
4. 5. 6. 7. 8. 9. <u>35-</u> 1. 2. 3. 4.	Robert Tesch,32 Dennis Brittain,33 Lewis Brumm,31 Filliam Clark,34 <u>39 Years Old</u> David McIntyre,39 Mally Dobler,39 Col. Hendrik Gideonse,39 Gaither Rosser,39	HDO UCSC RYM UN UN UN UN UN UN	1:09.969 1:11.733 1:21.376 1:07.522* 1:14.020 1:14.408 1:15.962	40-44 Years Old 1. Gail Poper,44 2. Barbara Reeve,43 3. Ann Wheeler,40 4. Penny Timmerman,40 5. Rita-Al Jones,40	BGSC PNM RP PESC	8:22.7
4. 5. 6. 7. 8. 9. <u>35-</u> 1. 2. 3.	Robert Tesch,32 Dennis Brittain,33 Lewis Brumm,31 Filliam Clark,34 <u>39 Years Old</u> David McIntyre,39 Mally Dobler,39 Col. Hendrik Gideonse,39 Gaither Rosser,39 James Barden,37	HDO UCSC RYH UN UN UN UN NFLA STL	1:09.969 1:11.733 1:21.376 1:07.522* 1:14.020 1:14.408 1:15.962 1:24.071	<u>40-44 Years Old</u> 1. Gail Poper,44 2. Barbara Reeve,43 3. Ann Wheeler,40 4. Penny Timmerman,40	BGSC RPF1 RP TESC SY SY UN SVY	8:22.7 5:53.4 6:37.4 6:59.7 7:02.0 7:25.9 7:28.7 7:44.9
4. 5. 7. 8. 9. 35- 1. 2. 3. 5. 7.	Robert Tesch,32 Dennis Brittain,33 Lewis Brumm,31 Filliam Clark,34 <u>39 Years Old</u> David McIntyre,39 Mally Dobler,39 Col. Hendrik Gideonse,39 Gaither Rosser,39 James Barden,37 James Stevens,Jr.,39 Ponald Scheidelman,38	HDO UCSC RYM UN UN UN UN IFLA STL JRY PYM	1:09.969 1:11.733 1:21.376 1:07.522* 1:14.020 1:14.408 1:15.962 1:24.071 1:31.323 1:39.332	40-44 Years Old 1. Gail Poper,44 2. Barbara Reeve,43 3. Ann Wheeler,49 4. Penny Timmerman,40 5. Rita-Al Jones,40 6. Joy Kenny,41 7. Lisa Bogatko,43 8. Joan Sullivan,40	BGSC RPF1 RP HESC SY SY UN SVY DCHT	8:22.7 5:53.4 6:37.4 6:59.7 7:02.0 7:25.9 7:28.7 7:28.7 7:44.9 7:58.
4. 5. <b>5.</b> 7. 8. 9. <u>35-</u> 1. 2. 3. 4. 5. 6.	Robert Tesch,32 Dennis Brittain,33 Lewis Brumm,31 Filliam Clark,34 <u>39 Years Old</u> David McIntyre,39 Mally Dobler,39 Col. Hendrik Gideonse,39 Gaither Rosser,39 James Barden,37 James Stevens,Jr.,39	HDO UCSC RYM UN UN UN UN UN NFLA STL JRY	1:09.969 1:11.733 1:21.376 1:07.522* 1:14.020 1:14.408 1:15.962 1:24.071 1:31.323	40-44 Years Old 1. Gail Poper,44 2. Barbara Reeve,43 3. Ann Wheeler,40 4. Penny Timmerman,40 5. Rita-Al Jones,40 6. Joy Kenny,41 7. Lisa Bogatko,43	BGSC PPM RP HESC SY SY UN SVY DCMT ACC	8:22. 5:53. 6:37. 6:59. 7:02. 7:25. 7:28. 7:44.

•

-

EVENT #27: 400 FREESTYLE -	WOMEN (Cont.)	EVENT #28: 400 METER FREES	TYLE - MEN (Cont.)
45-49 Years Old		45-49 Years Old	
<ol> <li>Mary Ann Meekins,47</li> <li>June Krauser,47</li> <li>50-54 Years Old</li> </ol>	FLAC 6:10.100* FLAC 6:20.649	<ol> <li>Charles Stephanos,45</li> <li>Roger Franks,46</li> <li>Paul Hutinger,48</li> </ol>	MESC 5:28.865 HAC 5:34.355 UN 5:39.318 SMM 5:45.391
<ol> <li>Jane McCollister,54</li> <li>Jeannette Eppley,53</li> <li>Charlotte Pickens,52</li> <li>Helen Hummer,54</li> <li>Ana-Mary Hottinger,51</li> <li>Lilliam Kyte,51</li> <li>55-59 Years Old</li> <li>Viola Thompson,55</li> <li>Margaret George,56</li> <li>Annetta Pfeiffer,55</li> <li>Janet Meservey,58</li> </ol>	MAC 7:06.819 IIT 7:09.333 SVY 7:21.942 DCMT 7:41.457 CST 7:58.679 ORM 9:13.531 P66 7:56.647 P66 8:21.747 RSMC 8:54.959 ORM 10:29.783	4. Frank Blair,47 5. Arthur Koblish,49 6. Robert Harris,46 7. James Courter,47 8. Hal Onusseit,49 9. Robert Maurer,47 10. Ted Haartz,45 11. Lou Silverstein,47 <sup>*</sup> 12. Dick Mesirov,46 13. Joseph Rodgers,45 14. Douglas Strong,48 15. Watson Lawrence,45	SMM         5:45.391           UCSC         5:50.235           ORM         5:57.117           UCSC         5:58.554           NESC         5:59.461           STL         6:08.988           NESC         6:21.530           YSC         6:23.229           UN         6:24.412           DCMT         6:29.783           BGSC         6:32.944           RYM         7:05.413
70-79 Years 01d		56-59 Years Old 1. Jim Welch,55	WASC 5:31.318*
<ol> <li>Frances Matkins,74</li> <li>EVENT #28: 400 METER FREEST</li> <li>25-29 Years Old</li> </ol>	UCSC 10:37.150*	2. A. Donald Rankin,57 3. Nelson Otis,57 4. Ashby Harper,56 5. Lynn Surles,56	ISC 6:11.979 UN 6:17.208 NMXM 6:18.016 UN 6:30.970
<ol> <li>William Babcock,25</li> <li>Jay Platt,26</li> <li>Elam Hitchner,26</li> <li>William Cerny,25</li> <li>John Lindley,27</li> <li>John Stroup,26</li> <li>William Swano,27</li> <li>Michael Paesler,27</li> <li>Michael Ross,25</li> <li>Fred K. Hoener,25</li> </ol>	CNM 4:35.745 FLAC 4:38.351 MAC 4:38.591 HSC 4:46.322 UN 4:47.246 DDY 4:52.272 UCSC 5:08.004 UCSC 5:09.693 AMOC 5:13.345 UAC 5:15.104	<ol> <li>Matt Sielski,59</li> <li>50-54 Years Old</li> <li>Fred Taioli,52</li> <li>John Crews,53</li> <li>James Edwards,50</li> <li>Norris Eppley,51</li> <li>William Baugher,52</li> <li>Jurgen Schmidt,50</li> <li>Robert Acker,52</li> <li>William Johnston,53</li> </ol>	IIT 6:45.442 UN 5:38.284 ORM 5:41.468 NESC 5:44.443 IIT 6:08.112 UCSC 6:20.512 RYM 6:22.686 NMSY 6:27.420 DCMT 7:55:473
11. Robert Clauson,25	NESC 5:20.402	9. Hal Sehnert,53	LMY 8:97.250
30-34 Years Old 1. Dennis Brittain,33 2. Jack Geoghegan,31 3. Richard Girdler,30 4. David Flores,20 5. James Loofbourrow,33 6. Philip Goode,30 7. Hugh Roddin,31 8. Nichael Lawx,31 9. N. James Myerberg,31 10. James Harris,III,30 11. William Coar, 33	'1D0         4:41.899*           CNM         4:46.561           MYAC         5:02.436           DRNY         5:03.911           NC         5:05.124           CJAC         5:10.871           DBR         5:19.289           CNM         5:25.160           SC         5:30.549           VNM         5:34.082           MIM         5:49.096           RYM         6:45.431	60-64 Years Old 1. Lloyd Osborne,64 2. Reg Richardson,61 3. David McAfee,63 4. Les Finnegan,60 5. Herbert Laney,60 6. Louis Magy,61 65-69 Years Old 1. Harry Jaggers,66 2. Andrew Kallunki,69 3. John McGuire,69 4. Clifford Brown,67	WASC 6:12.795* SBAC 6:30.020 DCMT 7:34.180 DCMT 8:15.749 UN 8:43.746 MTSC Disg. MVY 7:47.454 HST 7:59.739 SPAC 8:53.983 UCSC 13:10.727
12. Bill Clark,34 35-39 Years Old	NIN 0.401-101	70-79 Years 01d	
<ol> <li>Jeffrey Zwicker,36</li> <li>Pay Nartin,36</li> <li>John Medici,35</li> <li>Hendrik Gideonse,36</li> <li>Larry Good,39</li> <li>Hilliam Lauer,38</li> <li>Phillip Hellmuth,35</li> <li>Robert Kamm,35</li> <li>Francis Dwan,38</li> <li>Wayland Barber,38</li> <li>James Stevens,Jr.,39</li> </ol>	ZAC 5:08.696 DBP 5:11.063 GCSC 5:33.176 GCSC 5:44.277 UN 5:45.236 ORM 5:45.829 SHQC 5:38.655 UN 6:07.258 RYM 6:30.993 CARY 6:32.265 JRY 7:06.486	1. Clarence Ross,43 2. Thomas Cureton,72 3. Bill Trask,70	MNTY 7:29.744 UN 8:26.521 MTSC 8:30.211
40-44 Years Old 1. Burwell Jones,40 2. Wayne Leengran,42 3. Arthur Welch,40 4. Robèrt Kueny,42 5. Jerry Zwirn,40 6. R.V. Schumacher,43	SSC 4:45.861 NSY 5:23.271 MASC 5:48.039 KYF 5:58.882 NYAC 5:59.303 SDC 6:14.955		

\*Indicates New Record

.

neria Nerialahan

#### 1973 NATIONAL AAU MASTERS LONG COURSE SWIMMING CHAMPIONSHIPS

#### **OVERALL TEAM SCORES**

Men's Swimming Team Champion	
Women's Swimming Team Champion	
Nat'l AAU Masters Long Course Champion	

AWOC A & W Aquatic Club 16 ACC Alfred Corning Clark Gym 78 BGSC Bloomington Gatorade S.C. 32 BRB Baton Rouge Bengals 24 BSC Bethpage N.Y. Swim Club 5 BUY Buehler YMCA 23 CESD Capitol East Sea Devils 7 CHSC Chapel Hill Swim Club 24 CJAC Central Jersey A.C. 9 **Connecticut Masters** CNW 163 CRY Cedar Rapids Y Swim Club 41 CST Celebrity Swim Team 41 DAC Denver Athletic Club 24 DBR Dearborn Recreation S.C. 39 DCMT DC Masters Swim Team 347 DDY Dad's Club YMCA 4 DRNY Dept. Rec. N. Y. City 5 FLAC Ft. Lauderdale Aquatic C. 129 FYA Fredericton Y Aquanauts 7 GCSC Greater Columbus Swim C. 73 GMSC Greater Milwaukee S. C. 7 GPSA G.P.S.A. 15 GPSC Gopher Swim Club 56 Greenville S. C. YMCA 14 GSCV 24 HBS Huntington Beach Swim Club 7 HSC Houston Swim Club 24 HST The Hills Swim & Tennis Illinois Inst. Masters 93 IIT 37 Irvine Swim Club ISC 24 JMY Johnson Memorial YMCA Jordan YMCA 1 JRY 22 KYF Kenosha Youth Foundation 3 Lawrence Aquahawks LA 9 Lima YMCA Swim Club LMY 12 LVBR Livonia 'Y' Blue Racer Club 5 Mansfield Athletic Ass'n MAA 64 MAC Marin Aquatic Club 15 MD0 Midland Octaglidefins S.C. Masters of Florida 107 **MFLA** Montclair YMCA (N.J.) 53 MNTY 36 Montclair Swim Club MISC 31 MVY Millville N. J. YMCA 1 NC Nina Clippers

University of Chicago Swim Club D. C. Masters Swim Team

D. C. Masters Swim Team

NESC	New England Masters S.C.	176
NMXM	New Mexico Masters	10
NOY	North Canton 'Y'	12
NSY	North Suburban YMCA	12
NWSY	Northwest Suburban YMCA	28
NYAC	New York Athletic Club	85
OLC	The Olympic Club	24
ORM	Oak Ridge Masters	204
OWS	Omaha Westside Swim Club	22
PMC	Powel Crosley Masters	7
P 66	Phillips 66	60
RMSC	Rosemead Swim Club	54
	Rin Conada Masters	35
RNM RP	Ridge Park Swim Club	29
	Riviera Club	22
RVC	B.R. Ryall Masters	209
RYM	Santa Barbara Aquatic Assn	31
SBAC	San Diego Co. Swim Masters	61
SDC	San Fernando Valley A.C.	65
SFAC	Shabbona Sharks Swim Club	10
SHS		120
SMM	San Mateo Marlins	52
SPAC	St.Petersburg Rec. D.C.	52 41
SSC	Sarasota Swim Club	34
STL	St.Louis Metro Masters	24
SVY	Somerset Valley YMCA	24 A
SWP	Spartan Water Polo Club	24
SY	Sarasota YMCA	46
TGMB	Texas Gulf Masters-Belaire	
TGMW	Texas Gulf Masters-Wharton	23
UCSC	University of Chicago S.C.	202 3
UT	University of Toronto	32
VBC	Vesper Boat Club	
VNM	Vanderbilt Masters S.T.	78
WAC	Wilmington Aquatic Club	130
WASC	Waikiki Swim Club	
WESY	Westfield YMCA	5 17
WSC	Waukesha Swim Club	70
WISC	Wauwatosa Swim Club	
WY	Warren YMCA	6
YHSC	Y-Huntington Swim Club	10
YSC	Yavapai Swim Club	6
ZAC	Zwicker Aquatic Club	24
DSC	Donner Swim Club	3



### Nationals

NATIONAL AAU MASTERS LONG SE SWIMMING CHAMPIONSHIPS COURSE University of Illinois at Chi-cago Circle August 10-12 August 10-12 WOMEN 25-29 50 HETER FREESTYLE Anne Grams, 26 Irene David, 29 29.89 32.19 32.20 Nancy Breen, 29 Alice Sigler, 26 Catherine Cooper 28 Susan Shephard 29 33 49 33.60 36.16 38.73 39.36 Anita Ranbarger 26 Jane St. Clair 27 Margaret Borowski 26 Carol Vevrinek 27 43.83 Penny Corris 25 48 61 Jane Cooper 26 100 METER FREESTYLE 57.18 Anne Grams 26 1:06.42 Nancy Breen 29 Christie Slimak 25 Irene David 29 1:12,55 1:14.90 Irene David 29 Alice Sigler 26 Susan Shephard 29 Catherine Cooper 28 Sandra Myerson 25 Pat Smith 26 1.16.84 1:17.56 1:18.79 1:21.97 Par Smith 26 Anita Ranbarger 26 Margaret Borowski 26 Jane St. Clair 27 1:32.06 Jane St. Clair 27 Cerol Vaurinek 27 Jane Cooper 26 200 METER FREESTYLE 1 - 42 .03 2:14.49 2:28.90 Anne Grams 26 Susan Shephard 29 2:52.43 2:54.37 3:00.03 Christie Slimak 25 Jane Hardy 29 Irene David 29 3:03.65 Anita Ranbarger 26 Eleanor Jordan 28 Hancy Stunka 26 3:05.33 3:16.83 Juc Sporte 26 Kathryn Larson 28 400 METER FREESTYLE 3.19.31 3:22.76 5:20.66 6:10.66 6:22.41 6:39.40 6:41.50 Grams 26 Susan Shephard 29 Christle Slimak 25 Marsha Lutz 25 inita Ranbarger 26 Lane Hardy 29 Kathryn Larson 28 1500 METER FREESTYLE Susan Shephard 29 6:43.91 6:58.21 24:40.50 Aalta Ranbarger 26 Winifred Krogsrud 27 Marsha Lutz 25 Eleanor Jordan 28 26:34.00 26:53.53 27:42.94 Sue Sporte 26 27:48.41 Kathryn Larson 28 100 NETER BICKSTROKE Jane Hardy 29 Disq. 1:27.90 Alice Sigler 26 Susan Schaffer 25 1-30 75 1:32.47 Sue Sporte 26 Mancy Stupka 26 Eleanor Jordan 28 1-44.00 Hargaret Borowski 26 200 METER BACKSTROKE Jusan Schaffer 25 1:48.20 3:15.53 Jane Hardy 29 3:19.66 Suc Sporte 26 Hancy Stupka 26 Eleanor Jordan 28 Winifred Krogsrud 27 3:21.00 3:42.48 3:43.10 3:52.50 100 METER BREASPSTROKE Sandra Myerson 25 Christie Slimak 25 Susan Schaffer 25 1:32.23 1:33.13 1:43.55 1:47.38 1:54.76 1:55.75 Pat Smith 26 Jane St. Clair 27 Margaret Borowski 26 Judith Osborn 26 2:06.32 Sandra Foster 26 2.24.54 200 METER BREASTSTROKE Sandra Myerson 25 3:22.21 Christie Slimak 25 3:23.43 Susan Schaffer 25 Jane St. Clair 27 Winifred Krogsrud 27 3:46.84 4:12.60 4:17.91 50 METER BUTTERFLY Anne Grams 26 33.27 Irene David 29 Nancy Breen 29 34.00 34.70 Catherine Cooper 28 36.95 37.39 Manshe Lutz 25 Judith Osborn 26 Kathryn Larson 28 Carol Vavrinek 27 56.56 1:19.79 100 METER BUTTERFLY Irene David 29 Nancy Breen 29 1:23.29 1:26.41 Marsha Lutz 25 MEDLEY 3:04.23 3:10.24 200 METER INDIVIDUAL Nancy Breen 29 ancy Breen 29 andra Myerson 25 Susan Schaffer 25 3:16.46 Marsha Lutz 25 3+27.60 Winifred Krogsrud 27 3:48.51 WOMEN 30-34 50 METER FREESTYLE Nancy Ridout 31 Nancy Kirkendall 30 31.53 32.56 Cherie Gothe 30

Sherry Wolf 33 Sandy Brown 30 Ruth Roddin 31 37.11 38.93 Carol O'Hara 32 40.37 Marie Kelleher 33 40.95 Marie Kelleher 33 Paulette Hinton 30 100 HETRE FRENSTLE Nancy Ridout 31 Nancy Kitkendall 30 Janet Smith 34 Sherry Wolf 33 Cherle Gothe 30 Carol Phuga 32 Curol Foudy 30 Ruth Roddin 31 Beth Gabriel 34 1-09 96 1:12.30 1:22.40 1:26.74 1:36.43 1:38.53 1:40.57 Beth Gabriel 34 1-41 91 Paulette Hinton 30 1:56.13 200 METER FREESTYLE Nancy Ridout 31 Janet Smith 34 Nancy Kirkendall 30 2.44.83 2:52.34 Sandy Brown 30 3:42.32 Beth Gabriel 34 4+08 70 Reth Gabriel 34 Mary Fell 31 400 METER FREESTYLE Nancy Ridout 31 Janet Smith 34 Unancy Kirkendall 30 Jean Wisniewaki 32 4:12.45 5-43.43 5:43.43 6:08.62 6:11.23 6:40.70 Sandy Brown 30 Marie Knutsson 31 1500 METER FREESTYLE 8-04 76 10:34.33 Janet Smith 34 Nancy Kirkendall 30 Jean Wisniewski 32 24+05.57 24:39.35 24:42.56 Sandy Brown 30 Mary Fell 31 100 METER BACKSTROKE Hillie Bergeron 33 Foll 31 35:50.53 1:29.68 Jane Hanson 33 1:42.37 1:48.02 1:48.30 1:58.15 Sandy Brown 30 Marie Kellcher 33 Paulette Hinton 30 Carol O'Hara 32 2:05.21 Mary Fell 31 Marie Knutsson 31 2:05.56 Hillie Bergeron 33 Jane Hanson 33 Marie Kelleher 33 3+19-13 3:41.52 4:03.25 Marv Fell 31 4:31-08 Darie Knuttson 31 5:41.23 100 METER BREASTSTROKE Jean Wisniewski 32 1:44.35 Jane Hanson 33 1:47.40 Natalie Clement 34 1 . 47.94 Carol Rhudy 30 Cherte Sothe 30 Beth Gabriel 34 1.49 15 1:49.15 1:51.34 2:01.53 Marie Kelleher 33 Carol O'llara 32 2:15.24 Paulette Hinton 30 200 METER BREASTSTROKE Jean Wisniewski 32 2:22.36 3:39.18 Janet Smith 34 3:41.11 Cherie Cothe 30 Matalie Clement 34 Beth Gabriel 34 3+58.76 3:59.80 4:00.49 4:01.43 Jane Hanson 33 Jane Hanson 33 Carol Rhudy 30 50 METER BUTTERFLY Mancy Ridout 31 Hillie Bergeron 33 Sherry Wolf 33 Natalie Clement 34 4:01.52 35.97 37.09 41.99 
 Natalie Clement 34
 49,46

 100 METER BUTTERFLY
 H111e Bergeron 33
 1:27.64

 3herry Wolf 33
 1:36.15
 200

 200 METER INDIVIDUAL MEDLEY
 H111e Bergeron 33
 3:13.57

 Jean Wisniewski 32
 3:27.14
 38.56

 Natalie Clement 34
 3:38.56
 3:51.91

 WOMEN 35-339
 50 METER FREESTYLE
 3:51.91

 Virginia Stephanos 35
 32.67

 Dorothy Gates 37
 33.97

 Angaret Heineman 36
 34.09
 34.24 34.32 35.44 35.57 Margaret Heineman 36 Jane Thornburg 35 Anne LeMaire 36 Jean Garbus 39 Judy Lengert 36 36.03 Juny heppert 36 100 METER FREESTYLE Virginia Stephanos Jane Thornburg 35 -35 1:14,73 1:18.56 Margaret Heineman 36 1:20.83 Colette Pirie 36 Judy Leppert 36 Jean Garbus 39 1:22.60 1:22.74 Dorothy Gates 37 1:24.84 Barbara Boyle 37 Hita Glass 39 200 METER FREESTYLE Virginia Stephenos 35 1:43.07 1:58.87 2:51.34 Jane Thornburg 35 Collette Pirie 36 Jean Garbus 39 2:58.97 3:17.19 3:23.49 3:39.44 3:51.63 Glenda Sharp 37 Barbara Boyle 37 Mita Glass 39 4:06.93 400 METER FREESTYLE Jane Thornburg 35 Judy Leppert 36 Glenda Sharp 37 6:30.69 7:29.46 8:03.79 8:16.93 8:22.72 Marcay Dickens 39 Mita Glass 39

 1500 NETER FREESTYLE

 Virginia Stephanos 35 23:49.85

 Betsy Turner Jorday36 25:10.51

 Jane Thornburg 35 26:51.27

 Margaret Heineman 36 27:20.69

 Marcay Dickens 39 33:48.44

 100 MTR BACKSTROKE

 Betsy Jordan 36 1:21.32

 Colette Firie 36 1:40.26

 Dorothy Gates 37 2:08.47

 1:40.26 1:47.98 2:08.47 Marcay Dickens 39 200 METER BACKSTROKE Betsy Jordan 36 2+58-97 4:32.25 Marcay Dickens 39 Anne LeMaire 36 Margaret Heineman 36 Glenda Sharp 37 1:40.05 1:42.55 Jean Garbus 39 Barbara Boyle 37 1:56.45 1:58.48 Dorothy Gates 37 1:59.13 200 METER BREASTSTROKE Anne LeMaire 36 Margaret Heineman 36 3+32.84 3:40.61 Ann Champ 38 Glenda Sharp 37 Barbara Boyle 37 50 METER BUTTERFLY Virginia Stephanos 35 3:46.18 3.47 61 4:16.67 37.97 Virginia Stephanos 3: Ann Champ 38 Judy Leppert 36 100 METER BUTTERFLY Betsy Jordan 36 Ann Champ 38 200 METER INDIVIDUAL Betsy Jordan 36 Ann 26 38.95 54.70 1:30.87 1:40.94 MEDLEY 3:12.51 Anne LeMaire 36 3:24.90 Ann Champ 38 Glenda Sharp 37 3:28.49 3:56.07 Judy Leppert 36 Marcay Diekens-39 WOMEN 40-44 4-23.31 50 METER FREESTYLE Betty Brey 41 Cynthia Bruce 43 32,83 35.68 35:68 37.80 39.99 Elizabeth Middleton 41 Elizabeth Middleton Ann Wheeler 40 Penny Timmerman 40 Mary Bernat 41 Judith Cody 41 100 METRE FREESTYLE Betty Brey 41 Cynthia Bruce 43 Ans Wheeler 60 43.63 1:16.26 1:21.93 Ann Wheeler 40 1:24.22 Elizabeth Middleton 41 Penny Timmerman 40 Lisa Bogatko 43 Judy Chadima 43 1+25.06 1:29.91 1:39.60 Dot Nurray 43 Judith Cody 40 200 METER FREESTYLE Betty Brey 41 2:15.44 3:05.64 3:00.07 Barbara Reeve 43 App Wheeler 40 3:00.79 3:15.33 3:17.37 3:22.97 Ann Wheeler 40 Elizabeth Middleton 41 Penny Timmerman 40 Jane Huber 40 3:25.50 Lisa Bogatko 43 Joan Sullivan 40 Dot Murray 43 3.38.77 3:52.24 Judith Cody 41 6:38.80 400 METER FREESTYLE Gail Roper 44 Barbara Reeve 43 Ann Wheeler 40 5:53.42 6:37.40 6:59.79 Penny Timmerman 40 Rita-al Jones 40 Joy Kenny 41 Lisa Bogatko 43 7:02.09 7:25.57 7:28.21 7:58.19 8:50.77 10:02.07 Loan Sullivan 40 Rexene Ashford 42 Dot Murray 43 Judith Cody 41 13:05.51 1500 HETER FREESTYLE Gail Roper 44 Ann Wheeler 40 23+29-82 27:05.96 27:39.96 27:55.93 Penny Timmerman 40 Jane Huber 40 31:17.69 33:21.46 Joan Sullivan 40 dexene Ashford 42 35:11.04 Mary Sernat 41 Judith Cody 41 100 METER BACKSTROKE Barbara Recve 43 41:28.93 54:06.61 1:29,19 Joy Kenny 41 Jane Huber 40 1:36.40 1+44 37 1:46.98 Judy Chadima 43 Joan Sullivan 40 Mary Bernat 2:08.86 2:09.01 2:28.59 2:31.81 Carol Robinson 43 Patti Hutinger 40 Dot Hurray 43 200 METER BACKSTROKE Barbara Reeve 43 Joy Kenny 41 Jane Huber 40 Judy Chadima 43 Joan Sullivan 40 3:10.02 3:30.58 4:06.01 4:24.40 Carol Robinson 43 Patti Hutinger 40 4:40.98 5:03.79 Ardeth Zamsky 42 7:53.81 Ardeth Zamsky 42 100 METER BREASTSTROKE Gail Roper 44 Cynthia Bruce 43 1:36.62 1:51.07 Lisa Bogatko 43 Rita-Al Jones 40 Rexene Ashford 42 1:53.90 1:54.00 1:55.98 Mary Bernat 41 2:01-86 Ardith Zamsky-42 3:32.48

14

200 METER BREASTSTROKE Gail Roper 44 Bita-Al Jones 40 3-30.64 4:04.81 4:10.19 Lisa Bogatko 43 Rexene Ashford 42 4:10.37 50 METER BUTTERFLY Betty Brey 41 Cynthia Bruce 43 35.28 45.83 51.48 Revene Ashford 42 100 METER BUTTERFLY Betty Brey 41 1:31.15 Cynthia Bruce 43 1:48.23 200 METER INDIVIDUAL MEDLEY Gail Roper 44 3:06.13 Barbara Reeve 43 3:22.55 NOMEN 45-49 50 METER FREESTYLE Anne Adams 45 Patricia Clinton 45 Mary Ann Meekins 47 Bobbi Turcotte 46 Joyce Krybier 45 Roberta Smith 49 34.83 35.30 36.20 38.46 45.08 Roberta Smith 49 Johanna Goehring 46 Joanita Reed 46 Gladys Olsen 47 Aase Brynestad 45 Rose A. Conrad 45 100 METER FREESTYLE Patricia Clinton 45 45.97 47.11 59.54 1:04.29 1:20.38 Mary Ann Meekins 47 Bobbi Turcotte 46 Joyce Krygier 45 1:21.69 1+24.75 1:38.62 1:51.02 1:55.80 Soyce Krygter 45 Roberta Smith 49 Johanna Goehring 46 2:05.92 2:38.90 2:23.36 2:04.93 Joanita Reed 46 Rose A. Conrad 46 Gladys Olsen 47 Aase Brynestad 45 200 METER FREESTYLE Mary Ann Meekins 47 Patricia Clinton 45 3:00.04 3:07.67 Joyce Krygier 45 Joanita Reed 46 Roberta Smith 49 3 . 56. 92 4:18.97 4:21.87 Aase Brynestad 45 Ellen Schappel 46 400 METER FREESTYLE Mary Ann Meekins 47 5:08.19 6:10.10 June Krauser 47 1500 METER FREESTYLE Mary Ann Meekins 47 June Krauser 47 6:20.64 24:03.32 24:26.03 100 METER BACKSTROKE Bobbi Turcotte 46 Patricia Clinton 45 1:32.93 1:34.25 Joyce Krygler 45 Roberta Smith 49 Gladys Olsen 47 Elleen Schappel 46 Rose Conrad 46 200 METER BACKSTROKE 2:00.87 2.24 99 2:36.37 Patricia Clinton 45 Bobbi Turcotte 46 Joyce Krygier 45 Roberta Smith 49 100 METER BREASTSTROKE Anne Adams 45 3:26.91 3:38.50 4:16.11 4:25.19 1:41.47 Ursula Akkerman 45 1:43.57 Joanita Reed 46 Aase Brynestad 45 Gladys Olsen 47 1:51.83 2:06.00 2:14.36 2:18,90 Elleen Schappel 46 200 METER BREASTSTROKE Anne Adams 45 3:45.81 Joanita Reed 46 4:10,95 Aase Brynestad 45 Gladys Olsen 47 Elleen Schappel 46 4:36.17 5:10.63 50 METER BUTTERFLY Anne Adams 45 38.93 June Krauser 47 42.43 Bobbi Turcotte 46 100 METER BUTTERFLY June Krauser 47 46.49 1:33.92 
 June Krauser 4/
 1:33.92

 200 METRI INDIVIDUAL MEDLEY

 Anne Adams 45
 3:20.04

 June Krauser 47
 3:25.63

 MOMEN 50-54
 50

 50 METR FREESTYLE
 39.78

 Charlotte Pickens 52
 40.47

 Cond Concer 50
 40.47
 39.78 40.47 43.50 Geri Orosco 50 Mary Worley 50 Jacquetta Shaw 54 100 METER FREESTYLE Jane McCollister 54 56.65 56.94 1:31.12 Geri Orosco 50 1:38.05 Ana-Mary Hottinger 51 Mary Worley 50 200 MZTER FREESTYLE Roberta Lawrence 53 1:49.26 2:50.82 3:17.97 Roberta Lawrence 53 Jeannette Eppley 53 Jane McGollister 54 Charlotte Pickens 52 Ana-Mary Hottinger 51 Hancy Lawrence 50 Mary Worley 50 400 METER FREESTYLE Jane RcCollister 54 Jeannette Forder 53 3:18.57 3:25.13 3:30.01 3:52.88 4:39.10 5:04.43 7:06.81 Jane McCollister 54 Jeannette Eppley 53 Charlotte Pickens 52 Relen Hummer 54 Ana-Mary Hottinger 51 Lillian Kyte 51 7:00.82 7:09.33 7:21.94 7:41.45 7:58.67 9:13.53 1500 METER FREESTYLE Jeannette Eppley 53 27:37.32 Roberta Lawrence 53 28:22.23 Jane McCollister 54 28:33.77 29:47.58 Helen Hummer 54

Ana-Mary Hottinger 51 30:13.20 Charlotte Pickens 52 Betty Nelson 54 Geri Oraoco 50 Lillian Kyte 51 30:18.12 33:41.08 Nancy Lawrence 50 Disq. 100 METER BACKSTROKE Zada Taft 54 Helen Hummer 54 Betty Nelson 54 1:46.39 1:47.78 2:01.84 Margery Oldfield 50 Nancy Lawrence 50 200 METER BACKSTROKE Zada Taft 54 2:13.38 2:15.95 3:56.66 Helen Hummer 54 4:10.47 Betty Nelson 54 4:24.37 Nancy Lawrence 50 Margery Oldfield 50 100 METER BREASTSTROKE Minna Hamner 50 4:49.21 : 52.62 Geri Orosco 50 2:00.12 Elsa De Sagasti 51 Lillian Kyte 51 Nargery Oldfield 50 2:01.10 2:05.14 2:20.94 200 METER BREASTSTROKE 4.06 40 Minna Hammer 50 Geri Orosco 50 Lillian Kyte 51 Elsa de Sagasti 51 4:10.43 4:18.64 4.25.49 Margery Oldfield 50 50 METER BUTTERFLY Helen Hummer 54 Zada Taft 54 5:09.75 50.28 53.28 Roberta Lawrence 53 Ana-Mary Hottinger 51 Charlotte Pickens 52 54.74 :05.14 1:08.59 Lillian Kyte 51 Hancy Lawrence 50 100 METER BUTTERFLY Zada Taft 54 1-10.03 1:17.04 2:03.39 Jeannette Eppley 53 Roberta Lawrence 53 200 METER INDIVIDUAL Roberta Lawrence 53 2:07.91 2:11.81 MEDLEY 4:01.36 Jeannette Eppley 53 Zada Taft 54 4.01 50 4:10.43 WOMEN 55-59 50 METER FREESTYLE Joan Osborne 57 50 METER FREESTYLE Joan Osborne 57 Nancy Clark 59 Viola Thompson 55 Louise Jones 56 Barbara Lyon 55 Patricia Nathieson 57 39.97 40.97 48 35 53.72 55,71 Janet Neservey 58 100 METEA FREESTYLE Joan Osborne 57 Hancy Clark 59 Annetta Pfeiffer 55 57.87 1:33.79 1:34.59 1:53.09 Louise Jones 56 1:57.26 Barbara Lyon 55 Lorraine Peterson 55 Patricia Mattheison 5 2:07.64 45 2:12.88 200 METER FREESTYLE Joan Osborne 57 3:34.31 3:46.81 3:56.24 4:08.65 Nancy Clark 59 Margaret George 56 Annetta Pfeiffer 55 Louise Jones 56 Barbara Lyon 55 4 . 39 . 22 5:30.04 400 METER FREESTYLE 7101a Thompson 55 Margaret eorge 56 Annetta Pfeiffer 55 Janet Meservey 58 7:56.64 8:21.74 10:29.78 Viola Thompson 55 Margaret George 56 Lorraine Peterson 56 31+02.83 32:15.09 38:12.41 100 METER BACKSTROKE Margaret George 56 Annetta Pfeiffer 55 Mancy Clark 59 1+55.22 2:06.85 2:14.78 2:37.11 Barbara Lyon 55 200 NETER BACKSTROKE Hargaret George 56 Annetta Pfeiffer 55 4:15.57 4:24.72 Janet Meservey 58 100 METER BREASTSTROKE Nildred Anderson 59 Patricia Matthieson 57 5:23.43 2.03.96 2:12.85 Janet Meservey 58 Nancy Clark 59 2:14.65 2+20 50 Nancy Clark 59 Lorraine Peterson 55 200 METER BREASTSTROKE Janet Meservey 58 Lorraine Peterson 55 Patricia Matthieson 57 60 METER NUMBER 19 2:32.28 4:51.50 5.23.24 Disq. 50 METER BUTTERFLY Viola Thompson 55 Mildred Anderson 59 56.52 Mildred Anderson 59 WOMEN 60-64 1500 NETER FREESTVIE Frances Oliver 61 WOMEN 65-69 50 METER FREESTVIE Edna Perroe 69 200 METER FREESTVIE 40:05.20 1:10.57 200 METER FREESTYLE Edna Perrce 69 1500 METER FREESTYLE Edna Perrce 69 5:21.25 42:47.99 LUG NETER BACKSTROKE Edna Perrce 69 100 METER BREASTSTROKE Edna Perrce 69 WOMEN 70-79 3:14.91 3:00.19 100 METER FREESTYLE Frances Watkins 74 400 METER FREESTYLE Frances Watkins 74 2:26.18 10:37.15

				•
1500 METER FREESTYLE	Richard Krogsrud 26 1:13.08	James Loofboutrow 33 27.64 John Craciun 30 28.01	Don Glass 34 1:28	
Frances Watkins 74 41:33.51 200 METER FREESTYLE	John Webb 28 1:14.37 Michael Paesler 27 1:15.61	Robert Tesch 32 28.22	Robert Reimers 30 1:32 Kenneth Bechtol 30 1:33	
Frances Watkins 74 5:13.31	Robert Larson 27 1:16.43	Cleve Carney 34 28.27	200 METER BREASTSTROKE	Wayland Barber 38 6:32.26
100 METER BACKSTROKE Frances Watkins 74 3:05.46	Bob Gibson 25 1:16.66	Trent Toensing 34 28.33 Thomas Lisco 34 28.43	Steve Rebinovitch 30 2:50	
Frances Walking 74 J.05140	Jeffry Knuckles 26 1:19.21 George Perry 26 1:22.79	Howard Roberts 34 28.44	Patrick Barry 30 3:01 Nils Vikander 31 3:01	
**********	Ross Lambert 29 1:26.11	Albert Rhudy 31 28.57	John Miller 30 3:02	2.27 Larry Good 39 23:04.47
MEN 25-29	Richard Sporte 27 1:31.46 Mark Ansbro 29 1:43.43	Robert Follit 30 28.89 N. James Myerberg 31 28.94	George Runciman 31 3:04 Joe Biondi 30 3:06	
50 METER FREESTYLE	Mark Ansbro 29 1:43.43 200 METER BACKSTROKE	Dick Olsen 31 29.06	Howard Roberts 34 3:08	
James Edwards 26 25.68	Paul Hebert 27 2:28.84	Charles Lindsay 34 29.72	John Gostz 30 3:09	56 Francis Dwan 38 26:59.40
Kenneth Krueger 27 26.25 Robert Shaw 25 26.37	Elam Hitchner 26 2:31.36 Raymond Zeason 27 2:33.38	Joseph Stocker 33 29.52 Robert Reimers 30 30.89	Don Glass 34 3:12 Joseph Stocker 33 3:14	
David Schmidt 27 26.45	Larry Chase 25 2:36.75	Mark Todd 30 31.23	Kenneth Bechtol 30 2:23	3.27 100 METER BACKSTROKE
Gregory Gush 25 26.57	Charles Dugan 27 2:36.78	Randy Wortman 32 41.96	Robert Reimers 30 3:27	
John Van Cura 25 26.98 Allan Wachtel 26 27.16	Michael Paesler 25 2:39.72 Craig Jorgensen 25 2:39.85	100 METER FREESTYLE Timothy Garton 30 57.02	50 METER BUTTERFLY Keefe Lodwig 30 28	Ray Martin 36 1:14.50 3.73 Larry Good 39 1:18.99
James Steen 25 27.20	Robert Burns 25 2:40.43	Jack Goeghegan 31 58.02	Richard Girdler 30 28	3.97 John Risher 37 1:19.62
David Myerberg 26 27.38	Robert Van Fossan 26 2:44.40	Keefe Lodwig 30 58.07 Richard Girdler 30 58.42		0.05 Jay Lehr 36 1:20.79
David Havill 27 27.55 John Scheda 27 27.60	Bob Gibson 25 2:45.49 John Webb 28 2:59.34	John Bergman 31 1:00.39		A.49         Charles Teas 35         1:23.02           0.71         Larry Fruehling 35         1:23.94
John Sholl 26 27.64	100 METER BREASTSTROKE	James Spreitzer 31 1:01.73	Robert Tesch 32 29	.86 Ted Tilton 39 1:31,92
Daniel Whiteley 28 27.95	Robert Husson 28 1:17.27	James Loofbourrow 33 1:01.88 Robert Tesch 32 . 1:02.15		98 200 METER BACKSTROKE 0.00 Ray Martin 36 2:45.13
Craig Jorgensen 25 28.06 Michael Hamilton 29 28.08	Richard Krogsrud 26 1:19.27 Robert Corris 28 1:19.41	Allan Cartwright 31 1:03.03		0.00 Ray Martin 36 2:45.13 0.11 Larry Good 39 2:51.96
John Flanagan 27 28.10	Michael Cohen 27 1:19.49	Michael Laux 31 1:03.35	Michael Laux 31 30	.49 Charles Teas 35 2:58.56
Richard Reynolds 26 28.93 Charles Ahearn 26 29.11	John Weinbrecht 25 1:19.83	Richard Oldham33 1:03.81 Cleve Carney 34 1:03.82		
Charles Ahearn 26 29.11 Michael Pearl 25 29.19	Larry Chase 25 1:20.30 Wayne Thomas 26 1:20.45	David Flores 30 1:04.33		L28 Larry Fruehling 35 3:14.43
Kenneth McBeath 27 29.26	Terry Palmer 28 1:21.19	Howard Roberts 34 1:04.50 Michael Wilkie 32 1:05.67	Barry Shay 33 32	2.61 Francis Dwan 38 4:05.91
Bob Gibson 25 29.34 Jeffry Knuckles 26 29.96	Phillip Whitten 29 1:22.55	Michael Wilkie 32 1:05.67 Albert Rhudy 31 1:05.70		100 METER BREASTSTROKE           3.18         John Medici 35         1:21.44
William Watt 25 35.47	Gerry DeLong 29 1:22.90 Ronald Jones 26 1:22.99	N. James Myerberg 31 1:05.81		3.24 Meredith Smith 37 1:22.85
Albert Klinski 28 40.00	Kenneth McBeath 27 1:24.22	Robert Follit 30 1:06.65	Albert Rhudy 31 3	3.42 Bob Patten 39 1:24.50.
100 METER FREESTYLE James Edwards 26 56.35	Gary Hill 28 1:27.33	Daniel Mabee 33 1:09.51 Charles Lindszy 34 1:10.65	Randy Wortman 32 1:03 100 METER BUTTERFLY	3.01 Richard Rahe 37 1:28.24 Bill English 35 1:31.45
Joseph Sanders 26 56.55	Michael Pearl 25 1:27.38 David Prevninger 26 1:27.49	Barry Shay 33 1:12,40	Jack Geoghegan 31 1:04	4.83 Julius Siewert 37 -1:34.75
Robert Shaw 25 58.37 Curtis Gramer 25 58.80	Miles Chedekel 25 1:28.50	Mark Todd 30 1:13.83 Randy Fortman 32 1:59.59	John Beggman 31 1:00	6.27 Robert Kamm 35 1:34.93 8.18 James Stevens 39 1:35.42
Curtis Cramer 25 58.80 Kenneth Krueger 27 58.83	Richard Montgomery 29 1:30.32 Thomas Battle 26 1:34.60	Randy Nortman 32 1:59.59 200 METER FREESTVLE		8.53 James Barden 37 1:36.12
David Meyerberg 26 59.73	Thomas Bartle 26 1:34.60 Mark Ansrro 29 1:43.02	Jack Geoghegan 31 1:10.00	llugh Roddin 31 1:08	8.57 Ronald Scheidelman 38 1:43.01
James Steen 25 1:00.31 John Stroup 26 1:00.56	200 METER BREASTSTROKE	Timothy Carton 30 2:10.66 John Bergman 31 2:13.55		8.86 Fred Bresnahan 38 1:43.20 9.96 James Kirts 38 1:43.42
John Scheda 27 1:00.68	Elam Hitchner 26 2:48.57 Robert Husson 28 2:52.21	Dennis Brittain 33 2:14.30		1.73 James Tourtellotte 38 1:44.44
William Babcock 25 1:02.21	Michael Cohen 27 2:52.25	Keefe Lodwig 30 2:15.99	William Glark 34 1:2	1.37 Dale Etranelli 38 1:45.12
Daniel Whiteley 28 1:03.22 John Webb 28 1:03.25	Robert Corris 28 2:56.40	James Loofbourrow 33 2:19.65 Michael Laux 31 2:22.08	200 METER INDIVIDUAL MEDLE Chuck Ogilby 30 2:3	Y         Albert Perez 39         1:49.21           3.67         200 METER BREASTSTROKE
John Van Cura 25 1:03.33	Jay Platt 26 3:00.55 John Weinbrecht 25 3:00.82	David Flores 30 2:24.23		3.98 John Medici 35 3:03.31
William Swano 27 1:03.66	Terry Palmer 28 3:02.42	Robert Tesch 32 2:24.29 N. James Myerberg 31 2:28.77	Hugh Roddin 31 2:34	4.13 Bob Patten 39 3:03.61 5.55 Meredith Smith 37 3:06.17
George Perry 26 1:04.45 Robert Clauson 25 1:04.48	Phillip Whitten 29 3:02.86	N. James Myerberg 31 2:28.77 Albert Rhudy 31 2:31.03		5.55 Meredith Smith 37 3:00.17 9.33 Richard Rahe 37 3:20.28
Howard Nainer 29 1:06.30	Wayne Thomas 26 3:05.24 William King 28 3:07.20	James Harris 30 2:33.49	Clark Bergman 33 2:44	4.54 Robert Kamm 35 3:27.43
Charles Ahearn 26 1:07.53 Lawrence Glass 26 1:08.33	Hiles Chedekel 25 3:09.76	Dennis Matuch 31 2:36.76 Richard Oldham 33 2:37.48		8.07 Bill English 35 3:31.84 8.52 Julius Siewert 37 3:32.36
Lawrence Glass 26 1:08.33 Richard Sporte 27 1:08.53	50 METER BUTTERFLY James Edwards 26 28.22	Dick Olsen 31 2:38.22		2.69 Dale Petranecki 38 3:40.24
Bob Gibson 25 1:08.92	John Lindley 27 28.48	William Coar 33 2:40.58	lloward Roberts 34 2:5	2.83 Ronald Scheidelman 38 3:53.81
Steven Stevens 29 1:09.69 Richard Reynolds 26 1:10.62	Curtis Cramer 25 28.69	Robert Follit 30 2:47.80 Barry Shay 33 2:52.56		4.45 James Kirts 38 3:56.06 2.63 Francis Dwan 38 3:56.26
Albert Klinski 28 1:43.36	Kenneth Krueger 27 28.84 Gregory Gush 25 28.87	Mark Todd 30 2:58.68	John Miller 30 3:0	9.03 James Stevens 39 Disq.
200 METER FREESTYLE	John Flanagan 27 29.02	Thomas Bigley 34 Disq.		8.97 <u>50 METER BUTTERFLY</u> 2.63 Wally Dobler 39 30.06
Joseph Sanders 26 2:06.35 Jay Platt 26 2:11.16	Darrell Green 29 29.33 Gerry DeLong 29 29.41	400 METER FREESTYLE Dennis Brittain 33 4:41.89		1.84 David McIntyre 39 30.14
John Lindley 27 2:11.37	Gerry DeLong 29 29.41 James Steen 25 29.42	Jack Geoghegan 31 4:46.56	MEN 35-39	Hendrik Cideonse 39 30.62
John R. Stroup 26 2:12.82 William Babcock 25 2:13.03	David Schmidt 27 30.00	Richard Girdler 30 5:02.43 Divid Flores 20 5:03.91	50 METER FREESTYLE	Gaither Rosser 39 31.66 7.04 Richard Cheadle 35 33.31
William Cerny 25 2:13.60	Michael Hamilton 29 30.01 Robert Van Fossan 25 30.05	James Loofbourrow 33 5:05.12		7.95 Charles Teas 35 33.56
James Steen 25 2:18.68	William Swano 27 30.19	Philip Goode 30 5:10.87	Wally Dobler 39 2	8.03 William Lauer 38 33.57
Hichael Hamilton 29 2:21.68 Robert Clauson 25 2:23.73	John Stroup 26 30.28	ilugh Roddin 31 5:19.28 Michael Laux 31 5:25.16		8.28 Robert Kamm 35 34.17 8.39 Wayland Barber 38 34.37
Robert Clauson 25 2:23.73 Michael Paesler 27 2:28.91		N. James Myerberg 31 5:30.54		9.06 John Risher 37 34.38
Michael Ross 25 2:29.70	David Havill 27 30.86	James Harris 30 5:34.08	James Barden 37 2	9.73 Ronald Scheidelman 38 37.96 9.83 100 METER BUTTERFLY
Charles Ahearn 26 2:32.63 Noward Mainer 29 2:38.01	Craig Jorgensen 25 31.16	William Coar 33 5:49.09 Bill Clark 34 6:45.43		9.83 IGG METER BUTTERFLY 0.09 David McIntyre 39 1:07.52
Richard Sporte 27 2:43.45		1500 METER FREESTYLE	Charles Teas 35 3	0.75 Wally Dobler 39 1:14.02
Jonathan Handler 25 2:55.84	Steven Stevens 29 32.31	Dennis Brittain 33 19:33.18 David Flores 30 21:00.52		0.77 Hendrik Gideonse 39 1:14.40 1.01 Gaither Rosser 39 1:15.96
William White 27 3:03.92 Albert Klinski 28 4:06.35		David Flores 30 21:00.52 Philip Goode 30 21:08,45		1.05 James Barden 37 1:24.07
400 METER FREESTYLE	toh Gibson 25 33.19	Clark Bergman 33 21:12.67	Jay Lehr 36 3	1.17 James Stevens 39 1:31.32
William Babcock 25 4:35.74 Jay Platt 26 4:38.35	Miles Chedekel 25 35.29	David Gifford 32 21:54.02 Dennis Matuch 31 21:54.70		1.54 Richard Cheadle 35 1:43.65
Elam Nitchner 26 4:38.59		James Harris 30 22:28.51	Janes Kirts 38	11.93 Dale Petranech 38 1:50.34
William Cerny 25 4:46.32	Charles Ahearn 26 34.37	William Coar 33 23:37,72 Joe Biondi 30 24:03.05	Richard Bresnahan 37 3	22.85 200 METER INDIVIDUAL MEDLEY David McIntyre 39 2:34.92
John Lindley 27 4:47.24 John Stroup 26 4:52.22		100 METER BACKSTROKE		4.85 Ray Martin 36 2:40.48
William Swano 27 5:08.00	John Lindley 27 1:01.26	Chuck Ogilby 30 1:09.52	John Spannuth 39	35.18 Wally Dobler 39 2:49.91 John Medici 35 2:51.28
Michael Paesler 27 5:09.6 Michael Ross 25 5:13.3	Paul Hebert 1:03.49	Jon Heimann 31 1:11.15 Pete Maxwell 30 1:13.78	Jon Hendricks 38 1:0	0.55 William Lauer 38 3:02.69
Fred Hoener 25 5:15.10	James Edwards 26 1:05.06	Clark Bergman 33 1:12.84	David McIntyre 39 1:0	00.75 Robert Kamm 35 3:08.62
Robert Glauson 25 5:20.44	Gerry DeLong 29 1:05.17	Allan Cartwright 31 1:13.03	Gaither Rosser 39 1:0	)1.43 James Barden 37 3:10.28
1500 METER FREESTYLE William Babcock 25 18;28.3	Kenneth Krueger 27 1:05.27 John Stroup 26 1:06.43	1		3.80 James Stevens 39 3:27.61
Joseph Sanders 26 18:45.8	Larry Chase 25 1+08.03	Peter Betzer 31 1:15.69	Bill Robertson 37 1:0	15.11 Wayland Barber 38 3:28.08
Elam Hitchner 26 18:58.2	David Myerberg 26 1:10.08	Douid Cifford 32 1.23.80		DalePetranelli383:32.8410.50RonaldScheidelman383:41.27
William Cerny 25 19:02.5 John Lindley 27 20:00.1	George Perry 26 1:10.79	Thomas Bigley 34 1:37.34	James Barden 37 1:1	10.51 Francis Dwan 38 3:41.60
Jay Platt 26 20:22.3	Konald Jones 20 1:12.50	200 METER BACKSTROKE	iloward Amey 37 1:1	11.22 MEN 40-44
Paul Hebert 27 20:27.4 Michael Paesler 27 20:30.6	Fred Hoener 25 1:13.82	Ion Hoimann 31 2:38.20		13.19 Jerry Zwirn 40 29,30
Robert Larson 27 20:32.5	3 MILES CREDEREL 25 LILSEL	Clark Bergman 33 2:40.35	Jay Herbert Lehr 36 1:1	13.72 Raoui Garcia 43 30.05
Fred Hoener 25 21:03.4	Elam Hitchner 26 2:27.30			14.98         Edward Emes 44         30.24           L5.00         Alfoneo Allen 43         30.45
Michael Ross 25 21:00.0 Michael Hamilton 29 21:15.4	Paul Hebert 27 2:31.3	Philip Goode 30 2:50.83	Albert Perez 39 1:3	31.64 Kenneth Kimball 42 30.51
Larry Chase 25 21:18.2	B JAY FIALL 20 2.32	David Gifford 32 2:58.04	200 METER FREESTYLE	Ed Scholonka 41 30.59
George Perry 26 21:31.3 Bob Clauson 25 22:37.7	John Flanagan 27 2:35.2	ton Biondi 30 3:06.20		25.88 Ben Rue 43 31.89
Larry Kramer 29 22:39.4	4 William Babcock 25 2:33.0	William Coar 33 3:11.09	Bill Robertson 37 2:2	31.53 Reith Crompton 41 33.14
Howard Wainer 29 24:09.9	Course Dallana 20 2-39.8		Hendrik Gideonse 39 2: Hendrik D.Gideonse 36 2:	32.13 100 METER FREESTYLE 34.52 Burwell Jones 40 1:00.02
Jonathan Handler 25 24:15.6 John Webb 28 24:29.7	Fred Hoener 25 2:40.8	Steve Rabinovitch 30 1:15.74	Larry Good 39 213	38.16 Raoul Garcia 43 1:05.93
Albert Klinski 28 37:18.5		ilugh Roddin 31 1:21.34	Howard Amey 37 2:4	46.23 Jerry 2wirn 40 1:06./3
100 METER BACKSTROKE Paul Hebert 27 1:07.8	Steven Stevens 29 3:11.5	Joseph Stocker 33 1:23.30	Phillip Hellmuth 35 2: 400 METER FREESTYLE	Edward Emes 44 1:08.04
Gregory Gush 25 1:08.5	4 50 METER EDERSTYLE	George Runciman 31 1:23.78	Jeffrey Zwicker 36 5:0	08.69 Ed Schelonka 41 1:10.26
Charles Dugan 27 1:08.8	5 Timothy Garton 30 26.2			11.06 Jack Springer 43 1:10.44 33.17 Alfonso Allen 43 1:11.56
Raymond Zeason 27 1:09.7 Craig Jorgensen 25 1:10.5	Reefe Lodwig 30 26.6	Howard Roberts 34 1:24.29	Hendrik D.Gideonse 36 5:4	44.27 Al Zamaky 43 1:14.88
Larry Chase 25 1:10.5	8 Richard Oldham 33 26.9	<sup>+</sup> Tohn Millow 30 1-26,93		45.23 Keith Crompton 41 1:17.33 45.82 John Gallaher 44 1:26.17
Robert Burns 25 1:12.5	James Spreitzer 31 27.0	John Miller 30 1:24.93 William Whorley 32 1:25.38	William Lauer 38 5:4	45.82 John Gallaher 44 1:26.17
		16		

15

...

200 METER FREESTYLE Burwell Jones 40 F.Wallie Jeffries 42 2:14.93 2:29.90 Wayne Leengran 42 Raoul Garcia 43 2:31.08 2:31.63 2:39.11 2:52.27 Mex Gilbert 40 Edward Emes 44 Ken Dawson 42 400 METER FREESTYLE 3:05.34 4:45.86 Survell Jones 40 Wayne Leengran 42 Arthur Welch 40 5:23.27 5:48.03 5:58.88 5:59.30 Robert Kueny 42 Jerry Zwirn 40 8.V. Schumacher 43 1500 METER FREESTYLE Jurwell Jones 40 6:14.95 19:11.96 Wayne Leengran 42 Arthur Welch 40 21.57.67 23:37.10 24:49.49 24:49,56 R.V. Schumacher 43 M Zamsky 43 Jalwyn Becker 44 32:43.65 100 METER BACKSTROKE Jurwell Jones 40 Bill Clinton 41 1.10 67 1:14.13 Kenneth Booney 41 Kenneth Kimball 42 Elmer Korbai 43 1+25.82 1:31.16 1:35.78 1:47.65 Ken Dawson 42 Ken Dawson 42 Selwyn Becker 44 Bill Vendl 41 John Johnson 40 200 METER BACKSTROKE 1.50 26 2:04.98 111 Clinton 41 Kenneth Kimball 42 Kenneth Rooney 41 Elmer Korbai 43 2:52.76 3:12.38 3:18.92 3:26.27 in Dawson 42 3.32.59 4:17.66 100 HETER BREASTSTROKE Robert Kueny 42 1:22.97 Jurgen Nebelung 44 Mex Gilbert 40 John Bauman 43 1+29.10 1:30.68 Roland Vanoverbeke 44 1:33.12 Al stein 44 1:34.45 1:36.35 1:36.81 1:38.69 Fred Laurie 42 Jen Rue 43 John Johnson 40 1 . 39 . 52 1:44.30 AL Camsky 43 Daniel Jerhat 44 1:55.62 Hil Vendl 41 2:04.06 200 HETER BREASTSTROKE Robert Kueny 42 3:02.14 Jurgen Mebelung 44 Alex Gilbert 40 3:18.18 John Jauman 4 Fred Lurie 42 3:26.33 43 2./. Schumacher43 3:27.67 Al Stein 44 3:37.22 3:40.00 3:48.88 3:50.50 John Gallaher 44 John Johnson 40 Jen Aug 43 ien Rue 43 50 MEFER BUTTERFLY Edward Emes 44 Jerry Zwirn 40 Bill Clinton 41 32.31 32.45 32.45 32.68 32.70 Ed Schelonka 41 34.29 34.33 34.59 35.63 Alex Gilbert 40 Robert Kueny 42 Arthur Welch 40 en due 43 John Jauman 43 Monso Mien 43 Elmer Korbai 43 35.88 36.65 38.04 Jurgen Mebelung 44 John Johnson 40 39.13 52.54 100 METER SUTTERFL? 1:15.34 Ed Schelonks 41 Arthur Welch 40 Alex Gilbert 40 1:17.98 1:20.88 John Hauman 43 1:27.73 Edward Emes 44 1:28.60 1:29.88 A.V. Schumacher 4 Alfonso Allen 43 Fimor Korbai 43 1:40.0 200 MSTER IMDIVIDUAL MEDLEY 3111 Clinton 41 2:47.29 Arthur Jeich 40 2:58.64 3:06.80 Ed Johlonka 41 3-06 85 John Bauman 43 Fred Lurie 42 3:22.07 3:23.17 John Johnson 40 4:23.64 Bill Vendl 41 Disq. MEN 45-49 50 HEPER FREESTYLE Perry Rockwell 48 29.76 29.91 Roy Stickney 46 Ted Haartz 45 30.25 Job White 30.50 Erv Straub 49 Arthur Koblish 49 30.85 James Courter 47 Janford Bickey 47 Robert Maurer 47 31.08 31.21 33.55 William Marshall 43 33.52 Robert Bloebaum 47 35.93 36.32 36.77 36.92 John Gallaher 44 John Kileen 48 Don Bresnahan 46 100 METER FREESTYLE Roy Stickney 46 Perry Rockwell 48 1:06.20 Ted Haartz 45 1:07.68

1:07.95 Erv Straub 49 Charles Stephanos 45 James Courter 47 Robert Maurer 47 1:08.32 1.09.24 1:09.24 1:12.95 1:13.00 1:14.54 1:16.97 1:19.81 Robert Harris 46 William Simpson 49 William Marshall 47 William Marshall 47 John Scotese 46 William Barish 46 Robert Bloebaum 47 Z00 METER FREESTVLE Charles Stephanos 47 Roger Franks 46 Perry Rockwell 48 Arthur Koblish 49 Robert Harris 46 Bobert Harris 46 1:21.46 1:22.83 2:30.15 2:36.98 2:39.77 2:40.59 2:44.34 2:44.87 Robert Maurer 47 2:44.87 2:45.71 2:46.58 2:50.63 Frank 31air 47 James Courter 47 ial Onusseit 49 Lou Silverstein 47 Douglas Strong 48 William Barish 46 2.57.42 3:03.10 3:03.80 Wittiam Barist 46 Natson Lawrence 45 400 HETER FREESTYLE Charles Stephanos 45 Roger Franks 46 Paul Hutinger 48 3:28.75 5:28.85 5:34.35 5:39.31 5:45.39 5:50.23 Frank Blair 47 Arthur Koblish 49 5:57.11 5:58.55 5:59.46 Nobert Harris 46 James Courter 47 Hal Omisseir 49 Robert Maurer 47 Ted Haartz 45 6-08.98 6:21.53 Lou Silverstein 47 Dick Mesirov 46 Joseph Rodgers 45 Douglas S<sup>T</sup>rong 48 5:24.41 6:29.78 6:32.94 7:05.41 Watson Lawrence 45 1500 METER FREESTYLE Charles Stephanos 45 Frank Slair 47 21-29.25 22:39.02 23:31.75 23:58.26 Arthur Koblish 48 James Courter 47 Jal Omusseit 49 Robert Karrk 46 24:20.78 24:20:78 24:46.60 25:30.81 25:31.28 Dick Mesirov 46 Lou silverstein 47 Dougias Strong 48 Joseph Rodgers 45 William Marshall 47 25.+07.44 26:08.03 26:38.28 William Simpson 49 Daniel Sullivan 46 27:27.04 27-45 40 Watson Lawrence 45 29:34.04 Ladislaus Ruzsa 49 33:28-12 LOG NETER ALCESTROKE Paul Vietinger 48 Roger Franks 46 Howard Patterson 45 1:16.78 1:19.08 1:22.41 1:23.39 Job White 46 Robert Bloebaum 47 Benjamin Wright 47 John Scott 45 Frank Blair 47 1:28.42 1:31.68 1:32.36 1:36.64 Daniel Jullivan 45 1:38.76 305 Wendt 46 John Killeen 48 1.44.33 1:49.33 200 METER 3.1CK.ITROKE Paul intinger 48 Roger Franks 46 2:46.24 2:50.70 ton White 46 Frank ilair 47 3:21.29 Frank :lair 47 senjamin Uright 4/ Daniel Sullivan 46 Dick Hesirov 46 100 HEFBA BREASTSTROKE Roy Stickney 46 Ted Huartz 45 Sanson Arthur 47 Hark Goughlin 45 Lim Corbus 47 3,28.27 3:39.26 1:25.38 1:27.14 1:29.99 1:31.10 1:33.85 tim Corbes 47 1:33.90 1:34.88 1:40.17 Jerald Williams 45 Milliam Simpson 49 Douglas Strong 48 Dick Nestrov 46 Bob Mendt 46 200 METER BRELSTBTROKE Ted Haartz 45 1:45.58 2:63.01 3:11.89 Roy Stickney 46 Roy Stickney 46 Ransom Arthur 47 Hark Coughlin 45 Gerald Williams 45 3.14.15 3:21.55 3:26.43 3:34.09 Dick Mesirov 46 Jim Forbes 47 Douglas Strong 48 3-36.96 3:40.51 50 METER BUTTERFLY Perry Rockwell 48 Hal Onusseit 49 Arthur Koblish 49 Charles Stephanos 46 Charles Stephanos 4 Janford Dickey 47 Robert Haurer 47 Job Wendt 36 Jim Forbes 47 Robert Bloebaum 47 39.08 41.27 41.49 41.86 Joseph Rodgers 45 William Marshall 47 Ladislaus Ruzsa 49 100 METER BUTTERFLY Hal Onusseit 49 Perry Rockwell 48 Paul Autinger 48 1:19.67 1:19.70 1:22.15 1:41.92 Lou 3ilverstein 47 Jim Forbes 47 Job Wendt 46 1:51.09 1:51.26 Watson Lawrence 45 1:54.70 Ladislaus Ruzsa 49 2:26.21

200 METER INDIVIDUAL MEDLEY 2:50.67 Paul Hutinger 48 Roger Franks 46 Mark Coughlin 45 Lou Silverstein 47 2+59.79 3:24.11 Joseph Rodgers 45 3-29.18 lim Forbas 1.7 3.40 53 ob Wendt 46 3:53.24 4:12.22 Jatson Lawrence 46 Robert Bloebaum 47 4:33.83 Ladislaus Ruzsa 49 5:46.27 MEN 50-5% 50 HETER FREESTYLE Ray Hakomaki 52 William Baugher 52 William Baugher 52 Whitney Pearson 52 George Wussow 50 Thomas Cloves 51 Norris Eppley 51 Edward Reed 53 Robert Acker 52 Fred Taioli 51 Arnold Heinsohn 52 Jurgen Schmidt 50 George Henry 50 Robert Sennett 51 Robert Schein 54 William Johnston 53 Luis Valle 50 100 METER FREESTYLE Ray Hakomaki 52 1.09 48 1:10.02 1:10.61 1:11.55 1:11.79 Jurgen Schmidt 50 Fred Taioli 52 John Crelos 53 William Baugher 52 George Henry 50 Robert Ackel 52 1:13.61 1:14.39 1:15.15 Whitney Pearson 52 Edward Reed 53 Robert Bennett 51 William Johnston 53 1+16.27 1:25.55 1:28.24 1:32.38 Robert McDermott 50 lal sehnert 53 Luis Vale 50 200 METER FREESTYLE John Crews 53 1 . 42 . 05 2:01.20 2:37.53 Fred Taioli 52 James Edwards 50 William Haugher 52 2.37 71 2:51.71 2:41.84 2:52.74 2:52.74 William langher 52 Jurgen Schmidt 50 Robert Acker 52 George tenry 50 2:52.90 2:57.02 3:00.86 kobset teker 52 George tenry 50 Edward Reed 53 Hobert Bennett 51 Hax Habrouck 52 H.P. Norley 51 400 Meres FREESTYLE Fred Tailol1 52 John Crews 53 James Edwards 50 Horrts Fuller 51 3:04.71 3:10.75 3:16.97 3:41.27 5+38.28 5:30,28 5:41,48 5:44,44 6:08,11 6:20,51 James Edwards 30 Horris Eppley 31 William Jaugher 52 Jurgen Belmidt 50 Aobert Acker 52 William Johnston 53 6:22.68 6:27.42 7:56.47 Tal Seinert 53 1500 METER FREESTYLE Fred Talol1 52 8:07.25 22:32.59 23:07.67 23:13.55 James Counsilman 52 John Grews 53 James Edwards 50 William Baugher 55 Jurgen Schmidt 50 23:19.94 25:17.54 25:39.23 25:41.51 26:34.17 26:34.40 52 Roy Lanaly 51 Kobert Acker 52 Max Hasbrouck 52 27:19.42 Robert McDermott 50 W.P. Worley 51 Luis Valle 50 31:36.50 38:01.83 100 HETER SACK TROKE Ray Taft 54 1:21.90 James Edwards 50 James Edwards 50 Whitney Pearson 52 George Henry 50 Roy Lagals 51 Albert Hirsch 53 Don Greetham 51 W.P. Worley 51 Hay Haelsouch 52 1:49.96 1:52.38 2:10.67 Nax Hasbrouck 52 Lois Valle 50 Lais Valle 50 Milliam Johnston 53 William Sand 52 200 HETER 3.VCK.TROKE Ray Tait 54 James Edwards 50 3:14.43 3:18.62 3:28.98 3:30.77 Join Sorman 51 Whitney Pearson 52 George Henry 50 W.P. Horley 51 Hax Hasbrouck 52 Luis Valle 50 William Sand 52 100 HETER BREASTSTROKE Norris Eppley 51 Thomas Cloves 51 Don Greetham 51 John Greenan J1 200 METER WRAJTSTROKE James Counsilman 52 John Sorman 51 Ray Hakomaki 52 Thomas Cloyes 51 Robert NcDermott 50 50 METER BUTTERFLY Ray Taft 54 50 Ray lakomaki 52 John Crews 53 Thomas Cloyes 51

29.43

31.29

31.41

32.06

32.11

32,17

32.51

32.67 32.79 32.96 33.43

37 49

47.94

1:31.07

1:31.49 1:32.77 1:37.69 1:39.54

2+21.58

2:39.95

3:10.87

4:02.39

4:14.78 4:45.77 6:34.29

1+36.25

1:39.40

1:43.57

1:54.82

3:18,92

3:27.83

3:31.69

3:44.89

4:57.29

35.28

36.75 39.53 39.65

Don Greetham 51 41.31 41.98 43.85 47.00 Albert Hirsch 53 Roy Lagaly 51 Edward Reed 53 100 METER SUTTERFLY Ray Frank Taft 54 1:27.07 John Sorman 51 1:28.96 Roy Lagaly 51 Don Creetham 51 Hax Hasbrouck 52 1 - 51 . 66 2:14.91 200 METER INDIVIDUAL MEDLEY James Counsilman 52 3:00.13 Ray Taft 54 3:09.48 3:11.68 Ray Ilakomaki 52 John Sorman 51 3:15.73 Roy Lagaly 51 3+33.77 3:40.44 Don Greetham 51 55-59 MEN 50 METER FREESTYLE Jim Welch 55 Frank Havlicek 55 30.74 31.48 31.88 Lynn Surles 56 Bill Grant 59 John McKenzie 56 32 06 33.25 Ashby Harper 56 Matt Sielski 59 34.09 Charles Roy 59 Merle Lawrence 57 Frank Clark 57 36.95 42.79 Robert Schmidt 55 1:00.80 100 METER FREESTYLE 1:07.39 1:11.93 1:14.67 Frank Havlicek 55 Bill Grant 59 Lynn Surles 56 Donald Rankin 57 Ashby Harper 56 1.14.86 1:15.98 John McKenzie 56 1:17.38 Matt Sielski 59 Charles Roy 59 1+17.69 1:29.83 Herle Lawrnece 57 Frank Clark 57 1:49.34 200 METER FREESTYLE Jim Welch 55 2:34.28 2:53.94 2:56.73 Donald Rankin 57 Donald Rankin 57 Ashby Harper 56 Hamilton Anderson 59 Charles Roy 59 400 METER FREESTYLE Jim Welch 55 3-12.97 3:45.69 5:31.31 6:11.97 6:17.20 6:18.01 Donald Rankin 57 Melson Dis 57 Ashby Harper 56 Lynn Surles 56 Hatt Sielski 59 1500 METER FREESTYLE Jim Welch 55 6:30.97 6:45.44 22:14.59 Jim Welch 55 Donald Rankin 57 Ashby Harper 56 Nelson Otis 57 John NcKenzie 56 Corman Folker 55 24:05.98 24:58.41 25:02.02 27:48.98 29:03.00 100 METER BACKSTROKE John McKenzie 56 1:31.88 1:35.70 Dave Dutrow 57 Alter Wells 57 Walter Wells 55 Richard Lyn 57 1+46-10 2:11.59 200 METER MACKSTROKE 3:24.17 Helson Otis 57 Dave Dutrow 57 3:29.32 3:32.13 3:44.58 5:30.94 Javo butrow 57 .amilton Anderson 59 Richard Lyon 57 100 NETER JREAJFJIROKE Malter Wells 55 Frank Hawlick 55 Bertoam Sprofkin 56 Nichard Lyon 57 -Charles Roy 59 Jarry Wedler 59 200 METER BREATSTROKE Walt Pfolffer 59 Walter Wells 55 Bertoam Sprofkin 56 1:34.42 1:36.98 1:43.39 1+44-40 1:49.90 1:52.09 2:53.36 3-37-41 3:41.44 3:52.29 Bertram Sprofkin 56 A. Donald Rankin 57 Richard Lyon 57 4:03.46 4:06.97 50 METEL NUTTERPLY Bill Grant 59 Walt Pfeiffer 59 Dave Datrow 57 Walter Nells 55 HO0 METER NUTTERPLY 36.79 40.16 40.86 Walter Wells 55 Walter Wells 55 Bill Grant 59 1:30.85 1:51.08 200 METER LEDIVIDUAL MEDLEY Walt Pfeiffer 59 3:20 3+20.10 3:27.38 Frank Havlicek 55 lelson Otis 57 Hatt Sielski 59 3:30.33 Dave Dutrow 57 Hamilton Anderson 59 Bill Grant 59 MER 60-64 3:38.45 3:42.71 50 METER PREESTYLE Reg Richardson 61 Nel Maxwell 61 33.21 33.45 34.00 35.52 Lloyd Osborne 64 Gordon Corson 62 37.84 37.92 48.76 Edmund Brown 60 David McAfee 63 Marold Burns 63 100 METER FREESTYLE Reg Richardson 61 3 -14 .45 1:17.94 Lloyd Osborne 64 Mel Maxwell 61 Herbert Howe 61 1:22.29

Sidney Weinberg 60 1:22.58 1.24.2 Gordon Corson 62 David Medfee 63 1:24.97 200 METER FREESTYLE 2:52.63 Lloyd Oshorne 64 Herbert Howe 61 3:10.29
3:19.91 William Loughborough 3:28.12 David McAfee 51 David ReAfec 53 Herbert Laney 60 Les Finnegan 60 400 METER FREESTYLE Lloyd Osborne 64 Reg Richardson 61 David McAfec 63 Les Finnegan 60 3+46.86 3:53.10 6:12.79 6:30.02 7:34,18 8:15.74 Les Finnegan 60 Les Finnegan 60 Herbert Laney 60 Louis Magy 61 1500 METEA PREESTYLE Lloyd Osborne 54 Louis Nagy 61 David McAfee 63 Robert Coyle 60 8:43.74 Disq. 25:37.31 26-37.69 29:53.70 32:12.61 Les Finneyan 60 33:17.53 100 METER BREAST STROKE Frank Meler 61 Reg Richardson 61 1:38.72 1:44.68 1:50.60 Nore Monson 63 Robert Coyle 60 200 METER SREASTJTROKE 2:32.51 3:47.04 Frank Meler 61 Hore Monson 63 Wm. Loughboroug Robert Coyle 60 4:01.15 4.04.28 62 5:44.66 100 METER BACKSTROKE Lawrence Smith 61 Gordon Corson 62 Robert Coyle 60 Bidney 163-1 1:25.02 1:23.02 1:37.77 1:44.28 1:45.00 Sidney Jeinberg 50 Les Finnesan (0) 1:53.80 200 METER 3 VCK.STROKE Lawrence Smith 61 3:24.91 Gordon Corson 62 Robert Coyle 50 3:44.75 Hud Stewart 63 Les Finnegan 60 50 METER BUTTERFLY Hel Maxwell 61 4.01.24 4:04.59 39.11 Herbert Howe 61 46.33 100 METER BUTTERFLY Wm. Loughborough 62 200 METER INDIVIDUAL 2:09.72 3:41.17 leg Richardson 61 Leg Richardson 61 Wm. Losgiborough 62 Hel Haxweil 51 Jordon Corson 52 JOHETEL FREEJYLE John McCuire 69 Jarre Laware 66 3:52.51 Disq. Disg. 38.07 39.29 Harry Jaggers 66 Arthur Paesler 68 Frank Desimone 67 1:19.91 100 METER FREEJIVLE 1:32.40 Harry Jaggers 56 200 HEFER FREEST LE Harry Jaggers 56 John ReSuire 59 1:37.73 3:35.80 Clifford Brown 6 5:22.0t 400 MEPER FREE.TYLE ATT. Jaggers 66 Andrew Kallunki 69 7:47.45 7:59.73 8:53.90 John McGuire 69 Clifford Brown 67 1500 NETER FREE IT /LE Farry Jaggers 76 13:10.72 30:29.40 Andrew Kallunki 69. 31:54.7 Clifford Brown 67 100 METER BACKSTROKE Oscar Sigrist 65 50:44.24 1:40.98 USCAT SIGNIST 55 Clifford Grown 67 200 METER GACK TROKE USCAT SIGNIST 65 Clifford Grown 67 100 METER GRANTSTOCK 2:30.45 3:38.59 100 HETER BRASTSTROKE Winston Kratz 67 Osca Sigrist 65 200 METER BRASTSTROKE Winston Kratz 67 1:49.72 1:59.64 4:11,99 Oscar Sigrist 65 50 METER BUTTERFLY Andrew Kallunki 69 4:35.58 53.47 Andrew Kallunki 69 53.47 200 HETER LIDIVLOUL MEDLEY Andrew Kallunki 69 4:02.13 HEE: 70-79 50 HETER FREETVLE Clarence Ross 73 37.52 John Anderson 70 38.56 Vill Trask 70 100 METER FREESTYLE Clarence Ross 73 44.08 1:25.00 John Anderson 70 Bill Trask 70 Paul Dunakin 72 1:36.00 1:42.35 2:14.20 200 METER FREESTILE Clarence Ross 73 Juli Trask 70 John Anderson 70 Paul Dunakin 72 3:24.88 3:53.90 4:12.95 5:19.26 400 METER FREESTYLE Clarence Ross 43 Thomas Cureton 72 3111 Trask 70 7-29-74 8:26.52 8:30.21 1500 METER FREESTYLE Clarence Ross 73 Thomas Cureton 72 29+35.10 34:05.31 100 METER BACKSTROKE 1:54.57 Cureton 72 Paul Dunakin 72 3:07.07

16

32.76

34.17

35.06

36.35 38.80

42.41

200 METER BACKSTROKE 4:15.22 Thomas Cureton 72 100 METER BREASTSTROKE 3:00-42 John Anderson 70 Carl Bergman 71 200 MKTER BREASTSTROKE Paul Dunakin 72 8.71.57 9:29.07 50 METER BUTTERFLY John Anderson 70 55.03 200 METER INDIVIDUAL MEDLEY Thomas Cureton 72 4:29.05 
 200
 NETER
 MEDLEY
 RELAY

 WOMEN
 25
 6
 OVER
 2:34

 Connecticut
 Masters
 2:34
 2:34
 2:34.16 Ryall Masters "A" D.C. Masters Alfred Corning C.G. 2:41.54 2:41.55 3:06.78 3:17,40 Alfred Corning C.G. U of Chi Swim Club Oak Ridge Masters Ryall Masters "B" WOMEN 35 & OVER Ft. Lauderdale A.C. Oak Ridge Masters 3+20 20 3:47.67 3-10.78 3:37.02 Ryall Masters WOMEN 45 & OVER WOHEN 45 & OVER D.C. Masters Oak Ridge Masters MEN 25 & OVER New York A.C. U. of Chi. Swim Club A Connecticut Masters 3:16.48 3:48.69 2:00.74 2:01.82 2:04.25 2:07.36 Evall Masters "A" Warren YMCA Vanderbilt Masters 2+08.40 2:09.25 Mansfield Athletic A. 2:09.61 Mansfield Athletic A. St. Pate. Rec. Dept. Dearborn Rec S.C. Masters of Plorida Greater Columbus S.C. Oak Ridge Masters "A" U. of Chk. S.C. "B" Bloom. Gat. S.C. Ryall Masters "B" Donner Swim Club 2:10.21 2-10 58 2:10.85 2+13.44 2:13.44 2:17.16 2:19.61 2:24.08 2:31.25 Donner Swim Club MEN 35 & OVER Greater Col. S.C. 2:14.73 2:17.82 D.C. Masters D.C. MASTERS Ryall Masters A St. Louis Metro Mas. New York A.C. 2:24.34 2:24.94 2:26.20 New IOTE A.G. San Diego County Oak Ridge Masters Ryall Masters "B" 2-28.46 2:20.40 3:32.78 2:35.65 2:48.55 Bloom, Gat. S.C. MEN 45 & OVER New England Masters 2:17.51 Tosa Swim Club 2:19.41 2:29.04 Un. of Chi. S.C. Oak Ridge Masters III. Institute Mas. D.C. Masters 2:36.87 2:38.51 2:50.88 3:34.03 Ryall Masters

200 METER FREE RELAY WOMEN 25 & OVER D.C. Masters 2-11.90 2:23.72 necticut Mast Ryall Masters "A" Ryall Hasters "A" Un. of Chi. S.C. Alfred Corn. Cl. Gym Oak Ridge Masters Ryall Masters "B" WOMEN.35 & OVER Ft. Lauderdale A.C. Ryall Masters "A" Oak Ridge Masters WOMEN.45 & OVER D.C. Masters 2:36.31 2:41.89 2:52.59 3:22.38 2:44.00 2:53.78 3:39.43 WUMEN 45 & OVER D.C. Masters Oak Ridge Masters MEN 25 & OVER New York A.C. 3:00.41 1-46.85 1:46.86 U. of Chi. S.C. "A" Connecticut Masters Dearborn Rec S.C. 1 - 50.95 Mansfield Ath. Ass. Warren YMCA 1:50.96 1:51.68 1:52.13 Warren YMCA U. of Chi S.C. "B" Ryall Masters "A" Oak Ridge Masters "A" Masters of Florida St. Pete. Rec. D.C. Masters U. of Chi. S.C. "C" 1.52.31 1:53.10 1:53.34 1:59.04 2:01.29 Bloom, Gat. S.C. Ryall Masters "B" MEN 35 & OVER Greater Columbus S.C. 2:04.44 1:57.19 D.C. Masters 1:59.64 D.C. Masters Ryall Masters Bloomington G. S.C. St. Louis Masters Oak Ridge Masters <u>MEN 45 & OVER</u> Tosa Swim Club 2:05.49 2:14.37 2:14.73 2:15.19 1:58.75 2:04.09 2:06.58 2:10.54 New England Masters Un. of Chi. S.C. IIT Masters S.C. Oak Ridge Masters D.C. Masters 2:22.67 Ryall Masters 2:56.17 200 METER MIXED FREE RELAT Connecticut Masters \*\* 1:58.76 D.C. Masters "A" 2:02.61 Ryall Masters "A" 2:03.17 Nyall masters "A" Un. of Chi. S.C. "A" Masters of Florida New England Masters D.C. Masters "B" 2+06-41 2:07.04 2:09.07 2:09.60 2:10.23 2:12.43 "B"2:19.75 2:21.56 2:22.64

#### OVERALL TEAM SCORES

9

53 36

31

HESY

HSC HISC

HY YHSC


YSC ZAC DSC

nner Swim Club

A		t	in the second second			
Men's Sw	ERROR I ING		1000 PIV	n -		
Women's	يبد أجيب أحينا	Toan	Champ	ion .		
MONISTI > -	344 6 944 8 6 23	A second	Attends			
Hat'l AN	I Maste	rs Loo	s Cour	se Ch	anoti	2n

A & W Aquatic Club Alfred Corning Clark Gym Bloomington Gatorade S.C. Beton Rouge Bengals Bethpage H.Y. Swim Club Capitol East Sea Devils Chaptel Hill Swim Club Central Jersey A.C. Connecticut Masters Cedar Rapids Y Swim Club Celebrity Swim Team Dearborn Recreation S.C. 16 78 32 4 5 27 24 9 ACC BRB BSC RHY CESD CHSC CHH CRY CST 163 41 41 24 DAC Denver Athletic Club Dearborn Recreation S.C. DC Masters Swim Téam Dad's Club YMCA Dept. Rec. H. Y. City Ft. Lauderdale Aquatic C. Fredericton Y Aquanauts Greater Columbus Swim C. Greater Milwaukee S. C. 39 347 DCH DOY DRNY 129 FYA GCSC 73 GHSC GPSA G.P.S.A. Gopher Swim Club Greenville S. C. YMCA 15 56 GPSC 14 GSCV 24 Huntington Beach Swim Club Houston Swim Club HBS HSC The Hills Swim & Tennis Illinois Inst. Hasters Irvine Swim Club Johnson Memorial YHCA 24 93 37 IIT ISC Johnson Memorial VNCA Jordan VNCA Kenosha Youth Foundation JRY KYF 24 22 Lawrence Aquahawks Lima YMCA Swim Club Livonia 'Y' Blue Racer Club Mansfield Athletic Ass'n LA LVBS HAA HAC HOO Mansfield Achieric Ass'n Marin Aquatic Club Hidland Octaglidefins S.C. Hasters of Florida Montclair YMCA (N.J.) Hontclair Seim Club Hillville N.J. YMCA 107 HFLA MISC NWY Hina Clippers

D.C. Hasters "B" Ft. Luderdale A.C. Ryall Masters "B" Connecticut Masters "B" Coak Ridge Masters "A" Ryall Masters "C" Gedar Rayids Masters Un. of Chi. S.C. "B" Ryall Masters "B" Ryall Masters "S" Shabbons Sharks S.C. 2:23.43 2:25.20 2:34.73 3:43.84 me Sharks S.C. 4:06.58 University of Chicago Swim Club B. C. Hasters Swim Team D. C. Hasters Swim Team New England Masters S.C. 176 New England Masters S.C. New Mexico Masters North Canton 'Y' North Suburban YMCA Horthwest Suburban YMCA Hew York Athletic Club Oak Ridge Masters Omaha Westside Swim Club Powel Crosley Masters Phillips 66 Rosemend Swim Club Rin Conad Masters Ridge Park Swim Club Riviera Club B.R. Ryall Masters NESC 10 12 12 28 24 204 22 7 HMIKI HOY NSY NHSY NYAC OLC ORH OLIS PMC P 66 RMSC RNM RP 60 54 35 29 22 RVC Riviera Liub B.R. Ryall Masters Santa Barbara Aquatic Assn San Diego Co.Swim Masters San Fernando Valley A.C. Shabbona Sharks Swim Club San Rateo Marlins 209 31 RYN SRAC SDAC SDC SFAC SHS SMM SPAC SSC 61 65 10 San Ratco Marins Stine Club San Ratco Marins St. Petersburg Rec. D.C. Sarasota Swim Club St. Louis Hetro Masters Somerset Valley YHCA Spartan Hater Polo Club Sarasota WHCA Texas Gulf Masters-Belaire Texas Gulf Masters-Belaire Texas Gulf Masters-Barton University of Chicago S.C. University of Chicago S.C. University of Chicago S.C. University of Coronto Vesper Boat Club Vanderbilt Masters S.T. Himington Aquatic Club Hatkiti Swim Club 120 52 41 STL SVY SWP SY 34 24 4 24 46 TGHB TGHH 202 HCSC 3 32 47 78 in VBC VHM HAC 78 130 5 17 70 6 10 HASO Haikiki Shim Club Hestfield WKA Haukesha Swim Club Hauwatosa Swim Club Harren YHCA - Huntington Swim Club Yavapai Swim Club Zwicker Aquatic Club Donner Guim Club


















- June Krauser, "Bump" Jones, 1. Gail Roper
- 2. Bill Cerney, Hal Onusseit, Ted Haartz
- Elsa deSagasti, Nancy Clark, Anne Adams, Mildred Anderson, 3. Geri Orosco
- Lerry Anderson (Ham's grandson), Walt Pfeiffer, Hamilton Ander-son, Dave Dutrow, Robert Bloe-baum 4.
- 5. Joan and Lloyd Osborne
- A group of 1972 All-American's attending the LC Banquet 6.
- Wally Dobler, Jim Counsilman, 7. George Runciman
- The Bresnshan Family Dick, Don, Anne Adams, Fred 8.



6 24 3