

# SCHED SETUP GUIDE

For the 2020 Virtual Annual Meeting

## Contents

Contents	1
Watch a Helpful Video Tutorial of Sched	
Step by Step Instructions	
Begin on the 2020 USMS Virtual Annual Meeting Schedule page	2
Signing up and creating an account with Sched	2
Creating your personal agenda – begin on the schedule page	7
Committee Meeting held in conjunction with the Annual Meeting	11
Joining a Committee Meeting via Zoom	11
Calendar Sync for Google Calendar, Outlook & Apple Calendar	13

## Watch a Helpful Video Tutorial of Sched

https://youtu.be/IHxDNTSkvE8

## Step by Step Instructions

Begin on the 2020 USMS Virtual Annual Meeting Schedule page

Signing up and creating an account with Sched



#### Transitioning to a Virtual Calendar

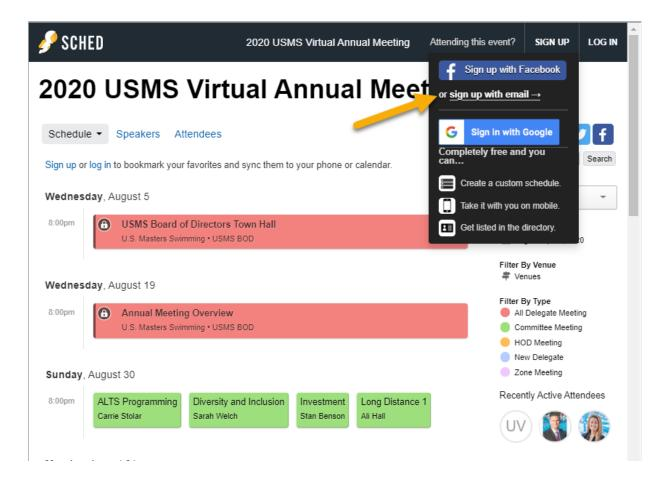
Given the virtual nature of this year's annual meeting, we are transitioning to a virtual calendar through schedule manager Sched. The calendar will allow our delegates and attendees to explore meetings and sessions, build their own agenda, register for meetings, learn about speakers, and discover who will be attending sessions.



If you're a first timer using Sched, this guide will help you navigate through using the Sched functionality. We will still offer a print version of the schedule during this transitional year. If you have further questions contact Volunteer Services via email or phone at 941-256-8767.

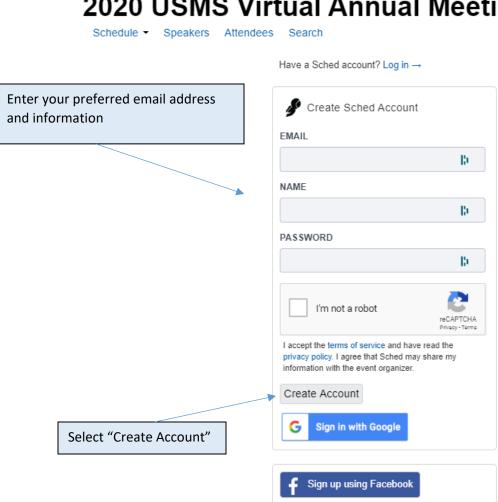








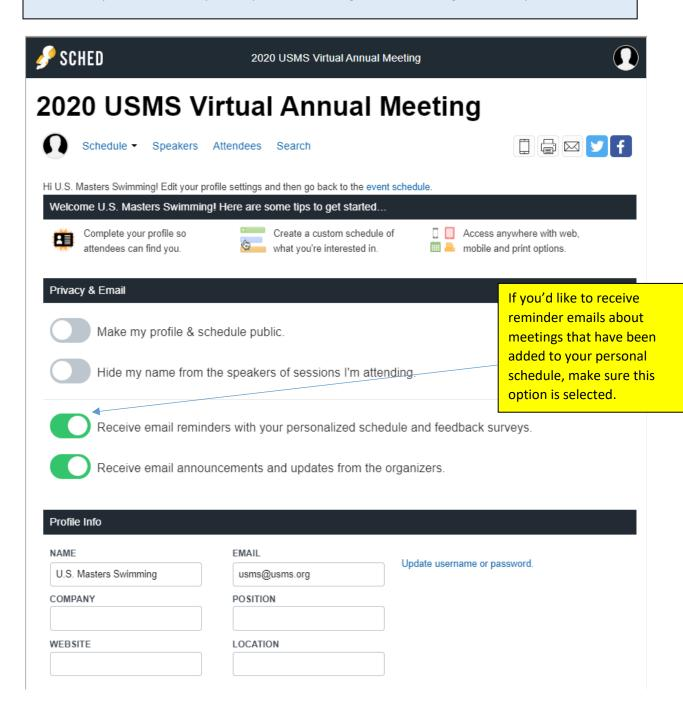
## 2020 USMS Virtual Annual Meeting



f Log In



On your profile page you will be able to update your privacy settings, add information about yourself and/or upload a photo. Don't forget to save settings once complete.



If you select the option to receive email reminders with your personalized schedule, you will receive an email reminder for your bookmarked meeting(s) on the designated day.

## 2020 USMS Virtual Annual Meeting

Hi Jessica,

Here is your custom schedule for today!

Take it with you → Online • Mobile App • Print Ready • iCal Feed

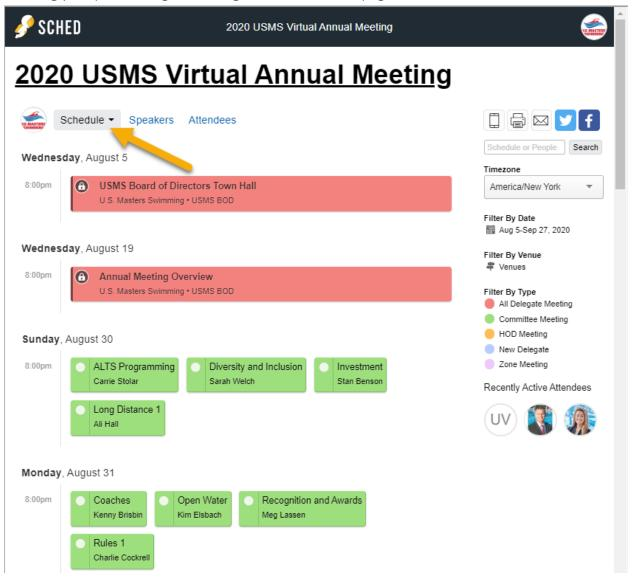
Timezone: America/New York

Wednesday, August 5

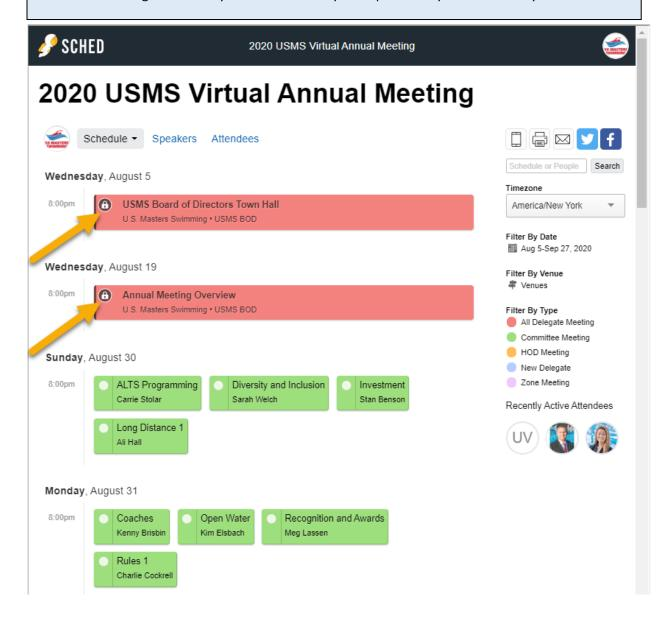
8:00pm-9:00pm @ Zoom

USMS Board of Directors Town Hall

VIEW YOUR SCHEDULE



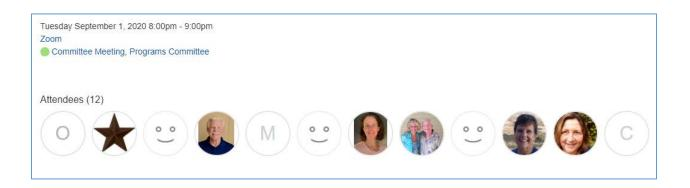
If a meeting has a lock symbol it has already been pinned to your schedule by the host



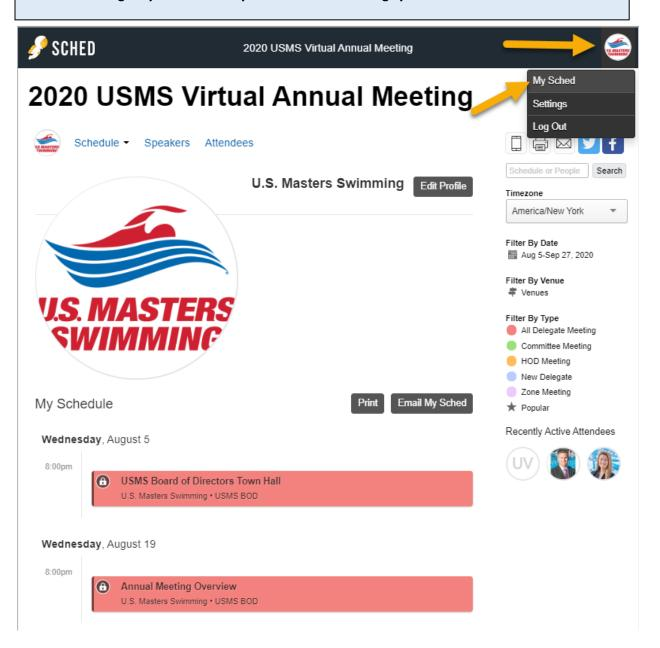
Select a meeting you are interested in. You will be able to see more details about the meeting, the speaker(s), as well as add the meeting to your personal agenda.



In your SCHED settings, if you selected the option to make your profile public, you will be added to the list of attendees.



View your schedule anytime by selecting your profile icon in the top right of the screen and selecting "My Sched". Here you will see the meetings you have added as favorites.

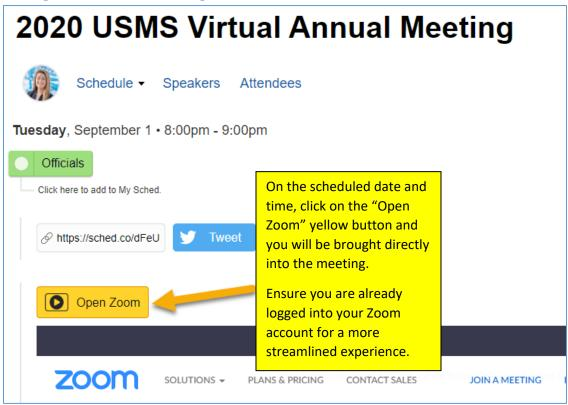


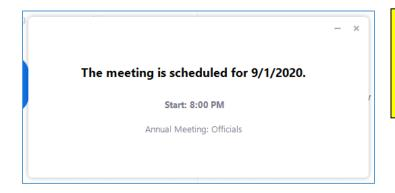
### Committee Meeting held in conjunction with the Annual Meeting

Committee meetings in conjunction with the Annual Meeting will all be hosted via Zoom. It is highly recommended that delegates Sign Up for an account and use it to login to Zoom.

- On the <u>2020 USMS Virtual Annual Meeting Schedule page</u>, select the meeting you are interested in attending.
  - There you will be able to see more information on the meeting, speakers, in addition to the Zoom meeting information. <u>This guide will help you navigate</u> through using the Sched functionality.
- Customized links for the meetings of the House of Delegates will be sent directly to voting
  delegates at a future date. Non-voting delegates will be able to watch HOD sessions via a live
  streaming platform

Joining a Committee Meeting via Zoom

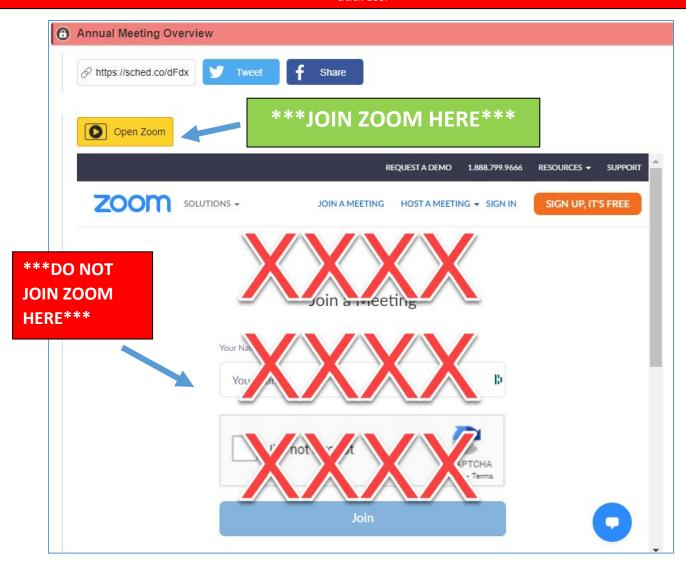




If you click on the "Open Zoom" button before the meeting, you will receive a message about the meeting's scheduled date and time.

After extensive testing and investigating, we have found that if a member joins a Zoom meeting via a web browser portal there are functionalities, that do not work as intended, such as polling for voting.

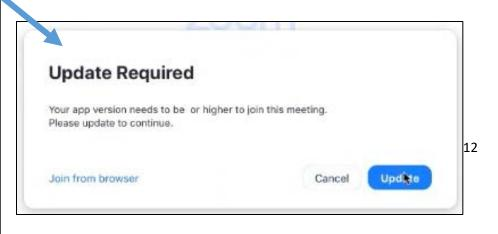
We apologize for this and have reported this issue to both Zoom and SCHED for their engineer teams to further address.



If you receive an "Update Required" message when joining Zoom:

- 1. Please select "Update" and let it run its course
- 2. \*DO NOT select "Join from Browser"\*

We have found that if a member joins a Zoom meeting via a web browser portal there are functionalities, that do not work as intended, such as polling for voting.



## Calendar Sync for Google Calendar, Outlook & Apple Calendar

If you have created a personal SCHED account, you'll be able to sync your calendar:

